

# **TRANSPORTATION IMPROVEMENT PROGRAM**

# **FISCAL YEARS 2002-2006**

# **METROPOLITAN PLANNING ORGANIZATION FOR THE MIAMI URBANIZED AREA**

Adopted by MPO Governing Board: MAY 24th, 2001

This document was prepared by the Metropolitan Planning Organization for the Miami Urbanized Area in collaboration with the Florida Department of Transportation, Miami-Dade Expressway Authority, Tri-County Commuter Rail Authority, Miami-Dade County Public Works Department, Miami-Dade Transit, Miami-Dade Planning and Zonning Department, Miami-Dade County Aviation Department, Miami-Dade County Seaport Department, Miami-Dade County Department of Environmental Resources Management, Miami-Dade County Office of Budget and and Mangement, and the Miami-Dade County Developmental Impact Committee.

Publication of this document was financed in part by appropriations from the United States Department of Transportation, Federal Transit Administration, and Federal Highway Administration, as well as the Florida Department of Transportation and Miami-Dade County, Florida.

.

•

.

٠

### **Metropolitan Planning Organization**

Alex Penelas, Mayor <u>Governing Board</u> \* Gwen Margolis, Chairperson

#### Voting Members

Dr. Miriam Alonso Bruno A. Barreiro George J. Berlin Dr. Barbara M. Carey-Shuler Betty T. Ferguson Perla Tabares Hantman Joe J. Celestin Neisen O. Kasdin M. Ronald Krongold

Second Contraction

Joe A. Martinez Raul A. Martinez Jimmy Morales Dennis C. Moss Dorrin D. Rolle Natacha Seijas Katy Sorenson Javier D. Souto Arthur E. Teele, Jr.

\* Currently there are two vacancies on the MPO Governing Board

> Non-Voting Members: Jose Abreu, P.E. Gary Donn

**Transportation Planning Council** 

Jose-Luis Mesa

(4)

Chairperson, MPO Director

Ň

ð

Voting Members

Danny Alvarez Subrata Basu James J. Dillard Gary Donn Lee R. Feldman Angela Gittens Ernerst Horsley Joseph Johnson John Martinez Dennis Newjahr Bruce Offord Servando M. Parapar John Renfrow Ari Rivera Charles A. Towsley

Clark Turner

Miami-Dade Transit Agency Dade League of Cities Miami-Dade County School Board Florida Department of Transportation City of North Miami Miami-Dade Aviation Department City of Hialeah City of Miami Beach Florida Department of Transportation Tri-County Commuter Rail Authority Florida Department of Environmental Protection Miami-Dade Planning and Zonning Department Miami-Dade Expressway Authority Miami-Dade Environmental Resources Management Miami-Dade County Public Works Department Miami-Dade County Seaport Department City of Miami





-

.

# FY 2002-2006 TIP TABLE OF CONTENTS

	<u>PAGE</u>
EXECUTIVE SUMMARY	i
RESOLUTION APPROVING FINAL DRAFT 2002-2006 TIP	vi
INTRODUCTION	1
FUND SOURCE LEGEND AND ABBREVIATIONS	7
WORK PHASE DESCRIPTION LEGEND	11
PART ONE: 3-YEAR FEDERAL FUNDED PROJECT LISTING	13
PURPOSE, CONTENTS, PROJECT SELECTION AND CONCLUDING STATEMENTS	15
3-YEAR FEDERAL FUNDED PROJECT LISTING	17
PART TWO: 5-YEAR PROJECT LISTING:	63 -
FUNDING SUMMARY	65
KEY TO INFORMATION ELEMENTS IN NEW STATE PROGRAM FORMAT	67
PRIMARY STATE HIGHWAYS AND INTERMODAL PROJECTS	69
TURNPIKE	183
MIAMI-DADE EXPRESSWAY AUTHORITY (MDX) IMPROVEMENTS	191
SECONDARY ROADS	199
ROAD IMPACT FEE	209
LOCAL OPTION GAS TAX	237
PRIVATE SECTOR	247
AIRPORT DEVELOPMENT	251
MULTIMODAL PORT DEVELOPMENT	257
MULTIMODAL TRANSIT IMPROVEMENTS	265
TRI-COUNTY COMMUTER RAIL SYSTEM	288
NON MOTORIZED COMPONENT	293
INTELLIGENT TRANSPORTATION SYSTEM (ITS)	300
TRANSPORTATION DISADVANTAGED RELATED PROJECTS	307
RESOURCEFUL USE OF STREETS AND HIGHWAYS - "RUSH" PROGRAM	311
PART THREE: UNFUNDED PRIORITY NEEDS	315
UNFUNDED SUMMARY TABLE	315
UNFUNDED 5-YEAR PROJECT LISTING	
UNFUNDED 5-TEAR FROJECT LISTING	319
INDEX	345

.

.

.

•

•

.

.

. •

and the second second





.

-

and the second second





.

.

•

.

.

#### TRANSPORTATION IMPROVEMENT PROGRAM FISCAL YEARS 2001-2002 TO 2005-2006 EXECUTIVE SUMMARY

The Transportation Improvement Program (TIP), a major document of the Metropolitan Planning Organization (MPO) for the Miami Urbanized area, specifies proposed transportation improvements to be implemented in Miami-Dade County over the coming five years. The primary emphasis of the TIP is on the first three years of the program. As required by federal regulations, projects receiving federal funds during the October 1, 2001 to September 30, 2002 time period are to be drawn from those listed in this document. In addition, projects not using federal funds, but which are part of the area's program of improvements, are shown in the TIP. Projects shown for FY 2002 and beyond, regardless of their funding source, are included as While it is anticipated that most of these projects will be implemented as proposed. programmed, they will be periodically evaluated by the MPO as the TIP is updated or amended as necessary. The projects in the TIP are also shown for a five-year time period. While the emphasis is on the first three years, presenting a five-year span allows for a more systematic forecast of funding needs during a five-year planning cycle and provides a more comprehensive view of the program for public information purposes. Included in the TIP are Intermodal, Highway, Transit, Aviation, Seaport and Non-Motorized improvements costing in excess of \$5.4 billion. Included are the following categories:

Funding Summary - FY 2002 - 2006: (\$ Millions)

Highways - State Roads:

Primary	1,891
Interstate	
Turnpike	58
	2,011 37.2%
County Roads:	
Secondary	. 80
Road Impact Fee	
Private Sector	
	242 4.5%
Miami-Dade Expressway Authority	795 14.7%
Local Option Gas Tax	
Transit	
Aviation	
Seaport	
Non-Motorized	
Intelligent Transportation Systems	98 1.8%
	,164
TOTAL 5,420 100%	

Tri-Rail 5-year funding allocation ..... **\$422** (Tri-Rail funding is allocated through FDOT District 4, even though it serves portions of Miami-Dade County)

Some \$2,012 million are programmed for the five-year period between FY 2002 and 2006 for State Road projects. In addition to major highway capacity improvements, an extensive program to renovate and resurface a number of deteriorating roads and bridges are also included.

The Secondary, Road Impact Fee, and Local Option Gas Tax Programs contain a number of key projects in the County Highway System costing some \$301 million. Aviation improvements involve Miami International, Opa-Locka and Tamiami airports. Transit improvements involve a broad range of public transportation services and facilities. Seaport improvements consist of numerous new port facilities and major renovations and improvements to existing facilities. Funding for the implementation of several intermodal projects is also shown, as well as projects in the "non-motorized" category which includes improvements associated with pedestrian and bicycle facilities.

The FY 2002 TIP also includes a section titled "Unfunded Priority Needs." This section lists MPO priorities in addition to those already programmed in the TIP. The priority listing was developed for subsequent inclusion in the Transportation Improvement Program as new revenues become available. The MPO, in its role of preparing metropolitan transportation plans, will continue to assess critical transportation needs and priorities considered essential for the mobility of the urban population.

The Transportation Equity Act for the 21st Century (TEA-21) was enacted during 1998. TEA-21 is built upon the principles founded in the former Intermodal Surface Transportation Efficiency Act (ISTEA) enacted in 1991. A significant change inherent in ISTEA was the opportunity for flexibility in project funding. TEA-21 maintained that flexibility. This TIP document incorporates several projects that are funded under the flexibility provisions allowed in the federal law regarding transportation system improvements. This flexibility permits federal funds previously limited to certain types of projects to be used for a variety of additional categories of projects.

The projects and priorities in this TIP arc consistent with those in the adopted 2020 Transportation Plan. Because the 2020 Plan was found to conform to the 1990 Clean Air Act (CAAA), federal air quality regulations and the Florida State Implementation Plan (SIP), the MPO has found this TIP to also conform to all relevant air quality laws, regulations and plans.

#### Public Involvement:

The Citizens Transportation Advisory Committee provides a forum for citizens to evaluate the recommendations developed through the MPO's transportation planning and programming process. One of the main responsibilities of the CTAC is to ensure that proposed transportation projects are responsive to the community's perceived needs and goals. The MPO advertises Public Hearings for the purpose of community approval to the TIP.

.

•

•

.

.

.

•

-

-

₽2,~

.

:

PAGE viii





•

.

#### THIS PAGE INTENTIONALLY LEFT BLANK

.

**PURPOSE** This document is prepared every year to fulfill Federal statutory requirements which provide that, as a condition to receive Federal funding, each urbanized area will have a continuing planning process that results in plans and programs consistent with the comprehensively planned development of the urbanized area. This document programs transportation projects which serve that purpose. The priorities established by this document express the policy decision of the Metropolitan Planning Organization (MPO) as to the order in which transportation improvements will be advanced during the program period. This document also fulfills Federal requirements in that the included projects are derived from the area's Long-Range Transportation Plan for inclusion in the program and addresses new program requirements relating to the recently enacted federal Transportation Equity Act for the 21st Century of 1998.

TRANSPORTATION PLAN The Year 2020 Miami-Dade Transportation Plan was adopted under Resolution No. MPO 40-98 by the Metropolitan Planning Organization Board on December 15, 1998. It was amended by the Metropolitan Planning Organization Board Resolution No. 34-99 of December 9, 1999. Projects from the area's adopted MPO Transportation Plan have been included for advancement during this program period. A number of major activities are included: support facilities for METRORAIL, interstate highway projects, arterial street improvements, aviation and seaport facilities, and additional bus transit and paratransit improvements, the construction of major intermodal facilities and the deployment of Intelligent Transportation System applications. The recommended improvement priorities of the adopted Long Range Transportation Plan provide the basis for preparing this document. The Plan presents the logical and systematically phased development of the area's transportation network and services to the year 2020. Transportation System Management (TSM) projects are proposed to be continued or expanded during FY 2002-2006. The Miami-Dade Secondary Road Program and Road Impact Fee Program contain projects that are supportive of the areawide TSM effort. These included traffic flow improvements, provisions for preferential treatments of high occupancy vehicles where appropriate, improvements to intersection geometrics, lighting safety projects, and other related projects which provide for greater safety and better management of traffic flow and supportive of on-going transportation demand management activities.

TSM projects are consistently included in the preparation of project adopted proposals in keeping with the MPO's commitment to fully develop TSM as a policy and investment strategy to continually enhance the mobility of the urban population. The Year 2020 Transportation Plan stresses the achievement of long-standing and fundamental planning objectives. In addition to land-use considerations, the Plan addresses related issues involving the quality of the environment and the conservation of limited natural resources. These concerns are particularly important as revisions to the Comprehensive Development Master Plan (CDMP) are periodically considered. An extensive public participation process is conducted during all major stages of Plan preparation and adoption and also during periods when Plan revisions are formally considered. Citizen review activites are coordinated by the Citizens Transportation Advisory Committee (CTAC), a body appointed by the MPO Board to provide formal input in all pertinent transportation issues.

COMPREHENSIVE DEVELOPMENT MASTER PLAN The fiscal year 2002-2006 Transportation Improvement Program (TIP), as set forth in this document, is consistent with Miami-Dade County' adopted Comprehensive Development Master Plan (CDMP) for 2000 and 2010, by Ordinance 88-119, effective December 6, 1988. The adoption of the Plan was the culmination of a major effort to bring the CDMP into compliance with Chapter 163, Florida Statutes and the provisions of Chapter 9J-5, Florida Administrative Code, The CDMP contains eleven Plan elements, three of which specifically deal with Miami-Dade County's current and future transportation elements, including: Traffic Circulation, Mass Transit, and Port and Aviation. In addition, the Coastal Management element addresses the Deepwater Port Master Plan for the Port of Miami. Those highway capacity-type improvements on the County highway system, which are programmed in the TIP as Secondary Road Program projects. Similarly, certain transit and aviation projects are also in the CDMP. programmed in the TIP included in the Capital Improvements Element (CIE) 5-year schedule of improvements. Α key feature of the Traffic Circulation and Mass Transit Elements is the establishment of level-of-service standards to ensure that adequate facility capacity will be available with impacts of development for the purpose of issuing development orders. The ability to maintain these level of service standards will become a primary determinant for addressing relative priority among the various

transportation improvement needs in the County.

PUBLIC INVOLVEMENT/PUBLIC HEARING Reasonable opportunity for public comment in accordance with the requirements of 450.316 (b) (1) and, in maintenance TMAs, an opportunity for at least one formal public meeting during the TIP development process. This public meeting may be combined with the public meeting required under 450.322 (c). The TIP process begins at the start of each fiscal year. A letter is sent to all municipalities, involved agencies and private parties informing them that the process is to begin, providing them with the tentative sheeduling and soliciting their input. The Citizens Transportation Advisory Committee (CTAC) provides a forum for citizens to evaluate the recommendations developed through the MPO's transportation planning and programming process. One of the main responsibilities of the CTAC is to ensure that proposed transportation projects are responsive to the community's perceived needs and goals. The MPO provides adequate public notices for public hearings so as to allow community citizens the opportunity to approve documents such as the TIP. The proposed TIP is published and made readily available for review and comment. Similarly, the approved TIP is published and made readily available for information purposes. The functional responsibilities of participating agencies are needed to insure the continuing development and operation of urban transportation system facilities. CTAC review of the document was on April 18, and May 15, 2001. The final public hearing for adoption is scheduled for May 24, 2001.

**PROJECT SELECTION CRITERIA** In its efforts to comply with the ISTEA requirement of developing a TIP project selection procedure, the TIP Development Committee formed a subcommittee to organized the selection criteria into a more structured and understandable format. The Subcommittee recommends that the first three (3) years of the adopted TIP be considered as *committed* and the selection criteria should be applied to the remaining two years in addition to the outstanding project proposals. There are three generalized steps to follow and they are: Project Selection, Project Prioritization and Project Ranking.

I. <u>Project Selection</u> This stage, which serves as a prescreening step, asks three basic questions. The first is the question of project eligibility, the second is that of consistency with the most recently adopted Long Range Plan, the third question of any project proposal is that of project category.

II. <u>Project Prioritization</u> A combination of quantitative and qualitative criteria to select and prioritize projects were used. The end product of this stage is envisioned to be a matrix or spreadsheet listing of project proposals with numerical rankings and qualitative "scores" for other supporting features they possess.

III. <u>Project Ranking</u> Nearly identical to what was done in the Long Range

Plan prioritization process, the project proposals listed in the matrix or spreadsheet are considered in order of the most favorable project rankings.

A complete analysis of the project selection criteria is shown in a separate Appendix docuement (not included with this TIP document). Appendix I illustrate through a flowchart the screening and selecting of TIP Projects, Appendix II lists the prescreening criteria proposed by the Subcommittee, and Appendix III shows the Summary of Criteria of Formulae.

#### TRANSPORTATION ENHANCEMENTS STRATEGIES

of Title 23 of the United States Code authorizes the establishment of the Federal Surface Transportation Program (STP), which mandates that at least ten percent of STP funds shall be used only for "transportation enhancement" (TE) activities. Projects will be stratified into one of three categories, which include the following TE classifications:

Section 133

- 1. Bicycle and Pedestrian Projects
  - a. Bicycle transportation projects
  - b. Pedestrian walkways
- c. Preservation of abandoned railway corridors (including the conversion and use for pedestrian or bicycle trails)
- 2. Scenic and Environmental Projects
  - a. Acquisition of scenic easements and scenic sites
  - b. Scenic highway programs
  - c. Landscaping and other scenic beautification
  - d. Control and Removal of outdoor advertising
  - e. Mitigation of water pollution due to runoff.
- 3. Historic Preservation and Archeology
  - a. Historic highway programs
  - b. Historic preservation
  - c. Rehabilitation and operation of historic transportation buildings, structures, of facilities, including historic railroad facilities and canals
  - d. Archaeological planning and research

The federal Clean Air

#### AIR QUALITY IMPLICATIONS OF THE TIP

Act Amendments of 1990 designated the Miami-Ft. Lauderdale- West Palm Beach urban areas as non-attainment areas in relation to the national ozone standard. The new law required that the existing State Implementation Plan (SIP) for Air Quality be revised to specify timetables and milestones that will be necessary to reach attainment of the national ozone standards. A Transportation Control Plan for Ozone was adopted by the local MPO in 1979 as part of the Florida State Implementation Plan (SIP) and has been periodically updated. For Air Quality purposes, Miami-Dade County is part of the Southeast Florida Airshed (which also includes Broward and Palm Beach Counties). On April 25, 1995 the SE Florida airshed was redesignated from moderate non-attainment to maintenance status.

The MPO will continue to work closely with the Florida Department of Environmental Protection (FDEP) and the Miami-Dade County Department of Environmental Resources Management (DERM) to achieve local compliance with national air quality standards. As a result of the compliance efforts undertaken, Miami-Dade County has shown a decrease in the number of ozone exceedances over the last several years. Continued compliance efforts in conjunction with implementation of new measures, such as the establishment of the Vehicle Inspection/Maintenance Program in 1991, has resulted in further compliance with ozone standards. A statement of compliance related to the nature of this TIP document vis-a-vis the need to reach attainment of ozone standards accompanies the formal submission of this TIP to the federal transportation funding agencies. Federal requirements of 23 CFR 450.324 (d) (3) states that in nonattainment area there are no Transportation Control Measures (TCM) identified for Dade County in the State Implementation Plan (SIP). The 2020 Transportation Plan was found to conform to the requirements of the 1990 Clean Air Act Amendment. The TIP being a subset of that 2020 Long Range Plan meet all requirements of section (6)(a) of Procedure 525-010-014 which cites the steps to be followed on achieving

#### the air quality conformity determination.

The Air Quality Conformity Determination Report includes a list of all projects found to conform in the previous TIP that now are part of the base case for the purpose of A/Q conformity analyses.

**EFFICIENT ENERGY USAGE** In accordance with national and regional transportation development goals, urban energy usage efficiency is an important policy objective within Miami-Dade County's Transportation Improvement Program (TIP). The County is engaged in a continuing effort to promote efficient energy usage.

#### PROGRAM FUNDING

The TIP categorizes all transportation improvements and identifies priorities which establish multi-year fiscal programming. The biennial elements represent the list of projects which are proposed for implementation during the first program phase and is viewed as the "Capital Improvements" budget for transportation facilities.

This TIP document identifies all sources of funding which are known or are anticipated to be available during the program period. Program costs are consistent with current estimates of available revenue. Priorities in the program are identified by relative staging of projects for implementation during a particular year, consistent with funding availability and production constraints. Most Highway funding comes from gasoline taxes, motor vehicle fees, and other automobile-related "user fees". Major sources of existing and potential highway funding sources include: Federal Gas Tax, State Motor Fuel Tax, Local Option Gas Tax, Voter Gas Tax, Motor Vehicle Fees, Impact Fees and Tolls. Transit funding is derived from a host of Federal, State and local programs. For rail and hus projects, funding is month equals for a local programs.

rail and bus projects, funding is mostly sought through Federal and State grants. Transit operating costs are supported largely through local revenue sources.

#### SUMMARY OF TIP PROJECTS

The projects in the FY 2002/2006 TIP have been grouped into major categories, with order of priority established within each category insofar as possible or applicable. The groupings are established primarily by virtue of funding source and implementing responsibility. These major categories are:

Primary State Highways and Intermodal Projects

Miami-Dade Expressway Authority Multi-Modal Transit Improvements Airport Improvements Road Impact Fee Improvements Improvements by the Private Sector Non-Motorized Component Transportation Disadvantaged Turnpike District Projects Scaport Improvements Seconday Roads Local Option Gas Tax Tri-County Commuter Rail Intelligent Transportation Systems RUSH Program

Unfunded Priority Needs

A consolidated summary of all categories by program year is presented in tabular form on Page <u>66</u> The table shows the amount by category and the percentage which it represents of the total transportation program. The thrust of Miami-Dade County's effort to enhance the mobility of the urban population, achieve a balanced transportation system, to meet energy conservation needs, to improve air quality, as well as to preserve or enhance the physical and social environment of the community, is evident when it is noted that approximately 6.5 % of the FY 2002-2006 program budget is devoted to public transit projects. It should be noted that Primary, Interstate and Turnpike categories combined constitute about 37.2 % of the approximate \$5.4 billion in the FY 2002-2006 program budget.

#### PRIORITIES

The 2020 Miami-Dade Transportation Plan - Long Range Element, recommended phasing for highway capacity improvements are classified into four priority categories:

Priority 1 - -Priority improvements to be constructed and opened to traffic by the year 2005. Includes those projects needed to respond to existing traffic problems. Funds for most of these improvements are already programmed in this Transportation Improvement Program.

Priority 2 - -Improvements where project development efforts would commence before 2005, with construction prior to 2010. This priority category includes projects required to respond to traffic problems projected for the year 2005 and shortly thereafter.

Priority 3 - Improvements to be made between the year 2010 and 2015. In many cases, project development activities would need to commence in the 2005 and 2010 period, due to the amount of lead time required to plan and implement a project. The priority category includes responding to problems that will emerge after the year 2010.

Priority 4 - Improvements to be made in the latter part of the 20-year plan period. Includes projects responding to long-range travel needs and roadway improvements constructed through the county Sub-division process which may be earlier than the 20 year period. Because of the uncertainties of funding availability and the time required to develop a detailed project, the specific time periods and dates indicated in the above priority listing should be considered only as guidelines for project implementation.

#### **AMENDMENTS**

The annual element may be amended at anytime during the program year through the same procedures required for developing and adopting this original program. The amendment(s) may be for the purpose of deleting projects, adding projects, revising the funding of a project, or modifying the scope or limits of a project. Detailed information of the amendment process is available from the MPO Secretariat upon request.





· · · · · · · ·

•

•

-

## FUND SOURCE LEGEND

. . . .

· .

CODE	NAME	SOURCE OF FUNDS	<b>PARTICIPATION %</b>
ACCM	Advance Construction-Congestion Mitigation	Federal	100
ACI	Advance Construction-Interstate	Federal	100
ACOE	Army Corps of Engineers	Federal	100
ACNH	Advance Construction-National Highway	Federal	100
ACXA	Advance Construction-Surface Transportation Any Area	Federal	100
ACXU	Advance Construction-Surface Transportation, Area >200K	Federal	100
BNDS	State Bonds	State	100
BRRP	State Bridge Repair /Rehabilitation Program	State	100
BRT -	Federal Bridge Replacement -On System	Federal	100
BRTZ	Federal Bridge Replacement -Off System	Federal	100
CD(SEAPORT)	Cash Donation	Local	100
CIGP	County Incentive Grant Program	State	100
СМ	Congestion Mitigation for Air Quality	Federal	100
D	State-Public Transportation Operations/Planning	State	100
DDR	District Dedicated Revenue	State	100
DI	Statewide Interstate/Interstate Highways	State	100
DIH	State in House Product Support	State	100
DIRS	Advanced Acquisition Intrastate Corridors	State	100
DL	Local Funds-PTO	Local	100
DS	State Primary-Highways & PTO	State	100
DSB4	Miami-Dade Expressway Authority	Local	100
DU	State Primary/Federal Reimbursable	Federal	100
FAA	Federal Aviation Admin. Funds - Airport Improvements	Federal	100
FDxx	Federal Demonstration Project	Federal	Varies
FHPP	Federal High Priority	Federal	100
FPTF	Florida Ports Trust Funds	State/Local	50/50
FSJLD	Future Seaport Jr. Lien Debt	Local	100
FSRB	Future Seaport Revenue Bonds	Local	100
FTA	Federal Transit Administration	Federal	
IM	Interstate Maintenance/Rehabilitation	Federal	100
LF or L or LFF	Local Funds	Local	100
MG	Minimum Guarantee	Federal	100
MGBP	Minimum Guarantee-Bridge	Federal	100
MLF	Master Lease Financing	Local	100
NH	Principal Arterials National Highway	Federal	100
NHTS	National Highway Traffic Study	State	100
RBRP	Reimbursable BRP Funds	State	100
S S		<i>.</i>	100
3	State Secondary Funds	Federal/State	80/20

SIBI	State Infrastructure Bank	State	100
SCF	Seaport Construction Funds	Local	100
SE	Surface Transportation, Enhancement	Federal	100
SH	Surface Transportation, Hazard Elimination	Federal	100
SLA	Special Legislative Appropriation	State	
SN	Surface Transportation Mandatory Non-Urban	Federal	100
SR	Surface Transportation, RR Hazard Elimination	Federal	100
SRB	Seaport Revenue Bonds	Local	100
SS	Surface Transportation Safety	Federal	100
TDTF	Transportation Disadvantanged Trust Fund		100
TIFI	Transportation Infrastructure Finance and Innovation Act	Toll, Local, Etc. Federal	Varies
ТОР	Transportation Outreach Program		100
XA	Surface Transportation Any Area	State	100
XL	Surface Transportation Area, <=200K	Federal	100
XU		Federal	80/20
A0	Surface Transportation Area, >=200K	Federal	80/20

.

.

. .

-





# WORK PROGRAM DESCRIPTION LEGEND

.

.

.

#### **ABBREVIATION**

٠

### PHASE DESCRIPTION

CST	Construction & Construction Engineering Inspection
INC	Alternative Contracting Incentives
MNT	Maintenance
MSC	Miscellaneous Grant
PDE	Project Development & Environmental
PE	Preliminary Engineering
PLN	Planning
ROW	Right of Way
RRU	Railroad

•







Part One: 3-year federal funded project listing Purpose, contents, project selection and concluding statements



z,

# PART ONE - FEDERALLY FUNDED PROJECTS OF THE FISCAL YEAR 2002-2006 TRANSPORTATION IMPROVEMENT PROGRAM

Purpose Of Part One

In December of 1991, Congress expressed, through passage of the Intermodal Surface Transportation Efficiency Act (ISTEA), its desire to promote and provide greater local control and improved facilitation of comprehensive transportation planning. New program requirements came with the enactment, in June, 1998, of the federal Transportation Equity Act for the 21st Century, known as TEA-21. ISTEA had given MPOs expanded responsibilities and authority in numerous areas, including transportation improvement program (TIP) development and Long Range Plan development.

TEA-21 established a mechanism where funding is shifted from certain programs and redistributed to the States to use as Surface Transportation Program (STP) funds. Major new funding categories have been established to replace traditional sources. The Surface Transportation Program (STP) replaced the Federal Aid Primary, Federal Aid Urban and Federal Aid Secondary systems. ISTEA also established the National Highway System (NHS) and also provided funding for completion and maintenance of the Interstate Highway System. A significant change inherent in ISTEA was the opportunity for flexibility in project funding. TEA-21 maintained that flexibility. Additional major sources of funds available to road and transit agencies are Congestion Mitigation/ Air Quality and STP Enhancement programs.

Considering the transition to the new TEA-21 requirements and funding structure, additional explanation is warranted to clarify, to both the funding agencies and to the public, the manner in which TEA-21 mandates and how opportunities are being addressed.

The intention of this section of Miami-Dade County's FY 2002/2006 TIP is to illustrate how the MPO's priorities are to be funded, by Federal funding category, and by fiscal year. Specifically, this section addresses the ISTEA requirements for TIP development as cited in Title 23 USC Section 134 (subsections (h)2 and (i) 4).

#### Contents Of Part One

This section contains the project listings by major funding category. Projects are identified by Work Program Item Numbers and show the corresponding project description, type of work and funding for each of the first three years of the TIP and those projects which are specifically Transportation Control Measures (TCMs).

A Summary Table provides a financial synopsis of the federally-funded projects in the TIP. Other federally-funded projects not included in this section are included in other parts of the adopted TIP.

**Project Selection** 

As a part of the TIP development process, project proposals are solicited from the various transportation planning agencies, including FDOT, Miami-Dade Expressway Authority, as well as from Miami-Dade County municipalities. The TIP Development Committee evaluates these proposals and reviews them for their effectiveness and consistency with the Long Range Transportation Plan. The Committee then prioritizes them according to regional and local transportation needs and air quality conformity guidance and recommends a prioritized list to the Transportation Planning Council (TPC) of the MPO.

All projects receiving a favorable review by the TIP Committee and TPC are included in the TIP. The Committee then reviews and prioritizes the projects for Urban STP, Congestion Mitigation/Air Quality (CMAQ) and reviews other STP-funded projects. The Committee also works with FDOT on NHS and interstate projects.

The MPO Board approves the TIP based upon the recommendations of the TIP Committee and the TPC.

Amendments to the TIP are permitted throughout the program cycle. New project proposals are accompanied by appropriate justification for inclusion in the TIP and are reviewed for consistency with the Long Range Plan and Air Quality Conformity.

**Concluding Statements** 

• This section is presented in order to fulfill federal requirements as noted in Section 134 of Title 23, United States Code (ISTEA).

Only major categories of federal funds are highlighted in this section.

• Only the first three years of the TIP (FY 2001/2002, 2001/03 and 2003/04) are included in this section.

• The projects shown in this section are consistent with the FDOT District VI Adopted Work Program.

• Federal funds can reasonably be expected to be made available for all projects included in this section.

• All information contained in this section is consistent with the adopted TIP attached hereto.

• The MPO develops project priorities on applicable funding categories in consultation with the FDOT. FDOT develops project priorities on the NHS and Interstate System in cooperation with the MPO.

2

03/20/01 03/19/01	FLORIDA DEPARTMENT OF TRANSPORTATION STATE TRANSPORTATION IMPROVEMENT PROGRAM FISCAL YEARS: 2002 THRU 2004					
TENTATIVE PLAN **HIGHWAYS**						
	FUND	TOTAL PROGRAM	2002	2003	2004	
ADVANCE CONSTRUCTION (CM)	ACCM	8,000,000	8,000,000	0	0	
ADVANCE CONST/\$150M (I)	ACI	108,427,528	500,001	33,997,937	73,929,590	
ADVANCE CONSTRUCTION (NH)	ACNH	140,000	140,000	0	0	
ADVANCE CONSTRUCTION (XA)	ACXA	9,488,078	9,488,078	0	0	
ADVANCE CONSTRUCTION (XU)	ACXU	650,000	650,000	0	0	
FED BRIDGE REPL - ON SYSTEM	BRT	5,514,500	4,964,500	550,000	0	
FED BRIDGE REPL - OFF SYSTEM	BRTZ	300,000	0	0	300,000	***************************************
CONGESTION MITIGATION - AQ	CM	24,052,000	2,940,000	6,680,000	14,432,000	
FEDERAL HIGH PRIORITY PROJECTS	FHPP	7,240,079	4,656,400	2,583,679	0	
INTERSTATE MAINTENANCE	IM	5,906,333	4,406,333	0	1,500,000	
MIN. GUARANTEE - BRIDGE SUPPL	MGBP	2,100,000	0	2,100,000	0	•••••••••••••••••••••••••••••••••••••••
PRINCIPLE ARTERIALS	NH	69,237,089	21,158,464	13,450,625	34,628,000	
STP, ENHANCEMENT	SE	2,100,000	2,100,000	0	0	
STP, HAZARD ELIMINATION	SH	789,335	735,885	53,450	0	
STP, RR HAZARD ELIMINATION	SR	494,050	494,050	0	0	
STP, SAFETY	55	10,910,925	2,902,689	5,293,561	2,714,675	
TRANS INFRAST FIN & INNOV ACT	TIFI	285,008,798	61,974,265	223,034,533	0	
ANY AREA	XA	21,472,680	9,567,136	11,352,357	553,187	
AREAS > 200K POPULATION	xu	77,012,480	36,242,965	25, 592, 387	15,177,128	••••••••••
HIGHWAYS	*****	638,843,875	170,920,766	324,688,529	143,234,580	

.

;

,

,

· · ·

.

.

•

.

÷.

.

4

.

03/20/01				OF TRANSPORTAT		PAGE 2
03/19/01 Tentative plan	STATE TRANSPORTATION IMPROVEMENT PROGRAM FISCAL YEARS: 2002 THRU 2004					
**TRANSPORTATION PLANNING**			OUNTY: 87 DADE			
					===	
	FUND	TOTAL PROGRAM	2002	2003	2004	
AREAS > 200K POPULATION	XU	2,800,000	1,000,000	1,000,000	800,000	
PLANNING		2,800,000	1,000,000	1,000,000	800,000	

•

-----

2

03/20/01 03/19/01 Tentative plan **Maintenance**		PAGE 3 WPAJP93 (GG)				
	FUND	TOTAL PROGRAM	2002	2003	2004	
CONGESTION MITIGATION - AQ	СМ	1,500,000	750,000	750,000	0	
MAINTENANCE		1,500,000	750,000	750,000	0	*******************

03/20/01 03/19/01 Tentative plan **PTO: Transit**	FLORIDA DEPARTMENT OF TRANSPORTATION STATE TRANSPORTATION IMPROVEMENT PROGRAM FISCAL YEARS: 2002 THRU 2004 					PAGE 4 WPAJP93 (GG)
		TOTAL			22232	
	FUND	PROGRAM	2002	2003	2004	
CONGESTION MITIGATION - AQ	CM	14,718,131	13,818,131	900,000	0	****
STATE PRIMARY/FEDERAL REIMB	DU	2,386,237	794,225	796,006	796,006	
FEDERAL TRANSIT ADMINISTRATION	FTA	161,933,000	50,289,000	53,891,000	57,753,000	
STP, ENHANCEMENT	SE	168,000	168,000	0	0	
AREAS > 200K POPULATION	xu	3,150,000	750,000	750,000	1,650,000	
TRANSIT		182,355,368	65,819,356	56,337,006	60,199,006	

.

•

.

1

03/20/01 03/19/01 TENTATIVE PLAN **PTO: INTERMODAL**		STATI F	IDA DEPARTMENT O E TRANSPORTATION ISCAL YEARS: 200 JNTY: 87 DADE	IMPROVEMENT PRO 2 THRU 2004	OGRAM	PAGE 5 WPAJP93 (GG)
	FUND		2002	2003	2004	
STP, ENHANCEMENT	SE	250,000	250,000	0	0	
INTERMODAL		250,000	250,000	0	0	

.

...

.

.

03/19/01 TENTATIVE PLAN		FLC Sta	ORIDA DEPARTMEN ATE TRANSPORTAT FISCAL YEARS:		TION PROGRAM	PAGE 6 WPAJP93(GG)
**HIGHWAYS**		C	COUNTY: 99 DIST	/ST-WIDE	<b>"</b>	
		TOTAL	=======================================		*===*	
	FUND	PROGRAM	2002	2003	2004	
ADVANCE CONSTRUCTION (XU)	ACXU	471,000	471,000	0	0	
CONGESTION MITIGATION - AQ	CM	61,000	39,000	22,000	0	
FEDERAL HIGH PRIORITY PROJECTS	FHPP	2,355,767	386,745	1,969,022	0	*
STP, ENHANCEMENT	SB	2,503,973	1,293,316	470,256	740,401	***************************************
STP, HAZARD ELIMINATION	SH	2,240,546	519,773	833,773	887,000	
STP, MANDATORY NON-URBAN	SN	2,290,484	554,352	604,132	1,132,000	
STP, SAFETY	SS	4,595,021	1,643,116	455,935	2,495,970	*******************************
TRANS INFRAST FIN & INNOV ACT	TIFI	11,010,428	8,390,735	2,619,693	0	
ANY AREA	XA	9,130,082	1,507,136	993,133	6,629,813	
AREAS <= 200K POPULATION	XL	3,445,165	729,117	1,294,048	1,422,000	
AREAS > 200K POPULATION	XU	13,811,920	4,368,873	3,335,276	6,107,771	
HIGHWAYS		51,915,386	19,903,163	12,597,268	19,414,955	

---

-----

PAGE 23

•

- -

03/20/01	03.	/2	0/	ί0	1
----------	-----	----	----	----	---

03/19/01 TENTATIVE PLAN		STATI F	E TRANSPORTATIC ISCAL YEARS: 20	OF TRANSPORTATI N IMPROVEMENT P 02 THRU 2004	ROGRAM	PAGE 7 WPAJP93(GG)
**TRANSPORTATION PLANNING**		COL	JNTY: 99 DIST/S	T-WIDE		
	FUND	TOTAL	2002	2003	2004	
AREAS > 200K POPULATION	 XU	900.000	300,000			
				300,000	300,000	
PLANNING		900,000	300,000	300,000	300,000	

03	/20	/0	1

.

03/20/01 03/19/01 TENTATIVE PLAN **MAINTENANCE**		STA ===	RIDA DEPARTMENT TE TRANSPORTATIO FISCAL YEARS: 20	ON IMPROVEMENT	PROGRAM	PAGE 8 WPAJP93 (GG)				
	COUNTY: 99 DIST/ST-WIDE									
	FUND	TOTAL PROGRAM	2002	2003	2004					
FED BRIDGE REPL - ON SYSTEM	BRT	1,781,162	616,590	536,000	628,572					
FED BRIDGE REPL - OFF SYSTEM	BRTZ	1,323,838	430,410	350,000	543,428					
MAINTENANCE		3,105,000	1,047,000	886,000	1,172,000					

.

.

.

,

.

÷.

03/20/01 03/19/01 Tentative plan **PTO: Transit**		STAT: F	E TRANSPORTATIO ISCAL YEARS: 20	===============================	ROGRAM	PAGE 9 WPAJP93(GG)
	FUND	TOTAL PROGRAM	2002	2003	2004	
STATE PRIMARY/FEDERAL REIMB	DU	1,572,056	523,200	524,428	524,428	
TRANSIT		1,572,056	523,200	524,428	524,428	

03/20/01 03/19/01 TENTATIVE PLAN **PTO: INTERMODAL**		ST ==	ATE TRANSPORTAT FISCAL YEARS:	IT OF TRANSPORT TION IMPROVEMENT 2002 THRU 2004 STANDE	PROGRAM	PAGE 10 WPAJP93(GG)
		TOTAL	=======================================	*************		
	FUND	PROGRAM	2002	2003	2004	
CONGESTION MITIGATION - AQ	CM	5,000,000	0	5,000,000	0	
INTERMODAL		5,000,000	0	5,000,000	0	
GRAND TOTAL	=========	888,241,685	260,513,485	402,083,231	225,644,969	

.

## 03/20/01

;

•

.

1

.

۲

.

03/20/01 FLORIDA DEPARTMENT OF TRANSPORTATION PAGE 1 STATE TRANSPORTATION IMPROVEMENT PROGRAM WPAPJ93(FF) 03/19/01 BUDGETING DISTRICT 06 YEARS: 2002 THRU 2004 TENTATIVE PLAN \*\*HIGHWAYS\*\* COUNTY: 87 DADE ITEM NO OLD ITEM \*\*\*\*\*\*\*\*\*\*\* DESCRIPTION \*\*\*\*\*\*\*\* \*\*\*\*\*\*\* COUNTY TYPE OF WORK RDWY ID LENGTH BEG PT END PT EXIST/IMPROVE/ADD FEDERAL AID NUMBER PHASE FUND 2002 2003 2004 TCM PROJECT 5-YR PAGE REF 4056381 COUNTYWIDE TRAFFIC SIGNAL UPGRADE (IMPLEMENT PH. C) DADE TRAFFIC SIGNAL UPDATE .000 .000 .000 0 n Ô CST ACCM 8,000,000 0 0 93 2496481 SR 826/PALMETTO EXPY 6113825 FROM SW 32ND STREET TO SW 16TH STREET DADE ADD LANES & RECONSTRUCT 87260000 1.003 4.579 5.582 8 8 CST ACI 0 0 39,026,400 .117 ..... 2496491 SR 826/PALMETTO EXPY 6113826 FROM SW 16TH STREET TO SW 2ND STREET DADE ADD LANES & RECONSTRUCT 87260000 .852 5.582 6.434 8 8 CST ACI 01 34,903,190 0 ..... 2496501 SR 826/PALMETTO EXPY 6113827 FROM NORTH OF NW 25 ST. TO NW 47TH STREET DADE ADD LANES & RECONSTRUCT 87260000 1.063 8.839 9.902 8 8 CST ACI 0 33.997.937 0 .118 2502381 PACKAGE "C" - ITS 6114415 SUNGUIDE CONTROL CTR (SO) 32,000 SF FACILITY W/FHP DADE ITS INFORMATION SYSTEM 87200000 .001 .580 . 581 6 0 0 INC ACI 500.001 0 0 108..... 4040801 SR 9A/I-95 POST CONSTRUC. EVALUATION DADE ITS FREEWAY MANAGEMENT 87270000 17.260 .000 17.260 0 0 Ö. A-9999-172 ACNH CST 140,000 0 n 123 -----2500701 SR 922/NW/NE 125 ST 6114247 FROM BRIDGE #875103 TO COLLINS AVE DADE FLEXIBLE PAVEMENT RECONSTRUCT. 87066000 .374 5.174 5.548 4 4 INC ACXA 30.000 0 0 127 

03/19/01 TENTATIVE PLAN **HIGHWAYS**		BUDGET:	A DEPARTMENT OF ANSPORTATION IME ING DISTRICT 06 COUNTY: 87 DADE	ROVEMENT PROGR YEARS: 2002 TH	AM RU 2004 =		PAGE 2 WPAPJ93(FF)
ITEM NO *********** DESCRIPTION ********** COUNTY TYPE OF WORK RDWY ID LENGTH BEG PT END PT FEDERAL AID NUMBER	EXIST/IMF	ROVE/ADD		***********	=		
***************************************	PHASE FUN		2002	2003	2004	TCM PROJECT	5-YR PAGE REF
2501941 SR 968/W. FLAGLER ST FROM: SW 69TH AVENUE TO: SW 27TH AVEN DADE RESURFACING 87053000 4.296 1.782 6.078		4 0	120,000	o	0	•	
2502051 SR 5/US-1 FROM SW 232ND STREET TO SW 112TH AVEN DADE RIGID PAVEMENT REC 87020000 2.221 9.729 11.950	6114382	4 ol	6,678,218	0	0		132
4056551 SR 924/NW 119 STREET FROM NW 27TH AVENUE TO NW 7TH AVENUE DADE RESURFACING 87052000 2.021 .000 2.021	ሮፍጥ አሮሃን	3 0	2,659,860	 			112
2499413 SR 823/NW 57 AVENUE FROM OKEECHOBEE ROAD TO W 21ST ST. (S DADE ADD LANES & RECONS 87002000 .751 .000 .751	R 954) TRUCT 4 4	_	650,000	0	0		<u>128</u>
2496401 SR 933/NW 12 AVENUE OVER MIAMI RIVER BR.# 870662 DADE REPLACE MOVABLE SP/ 87085000 .510 1.994 2.504	6113817 AN BRIDGE 4 4	0	4,964,500	0	o/		
2511901 N.W. 54 STREET BRDGE NO. 874130 & EAST 1ST AVE BRIDGE NO. 4 DADE BRIDGE-REPAIR/REHAN 87000000 1.000 .000 1.000	6123199 874129 BILITATION 0 0 INC BPT	0	0	550,000	0		129 107
4082321 N.W. 14TH STREET AT TAMIAMI CANAL DADE BRIDGE-REPAIR/REHAE .000 .000 .000		- T	0	0	250,000		107

\* - ---

03/20/01 03/19/01 TENTATIVE **HIGHWAY	E PLAN				5	STATE TR BUDGET ======	ANSPORTATION I ING DISTRICT 0 COUNTY: 87 DA		GRAM Thru 2004 ===		PAGE 3 WPAPJ93(FF)
COUNTY RDWY ID	LENGTH	TYPE OF BEG PT	*********	EXIST	**** C/IMP5	ROVE/ADD		2003		TCM PROJECT	5-YR PAGE REF
2497192 FROM NW 1 DADE	SR 826 154 Stree .000	E-W, ITS I T TO GOLDI ITS SURV .000	PH 1	SYSTEM 0 CST	CM (	) 0	2,440,000	0	0		116
4055871 TRAFFIC S DADE	COUNTYW Signal Up .000	IDE GRADE (ATM TRAFFIC .000		DATE . O	C			6,600,000	14,432,000		93
4056631 REGIONAL	COUNTYW TRAVELER	IDE INFORMATI ITS INFO		STEN	СМ	) 0	500,000	0	0		93
(MIC) MI DADE	C CORE (1	ACCESS I	ESIGN & CO MPROVEMENT .000	r	o	0		80,000	0		
2516692 FROM N.W. DADE	SR 9A/I 135TH S7	-95 TREET TO N CORRIDOR	.W. 151ST IMPROVEME 11.864	ENT	5		187,500	o	C		104
DADE	125TH ST	FREET TO N	.W. 135TH IMPROVEME 11.037	STREET INT 4 PE	4	_	805,000	0	0	1	122
BEACH, FL	ORIDA HIC	NORTH MIA 3H PRIORIT BIKE PAT .000	Y PROJECTS	0 MSC	0 FHPP	-	0	482,155	0		91

.

. \_ \_ \_

PLOBING DEDADT

PAGE 30

1.1.1 V

. . .

.

.

ITEM ***** ST/IMPR( SE FUND	BUDGETIN ======= C ======== DVE/ADD	SPORTATION IME G DISTRICT 06 COUNTY: 87 DADE	YEARS: 2002 T	IRU 2004 ==		WPAPJ93(FF)
***** ST/IMPRC SE FUND	C C C C C C C C C C C C C C C C C C C	OUNTY: 87 DADE	=======================================			
***** ST/IMPRC SE FUND	======= DVE/ADD		; ==#=============	=		
***** ST/IMPRC SE FUND	OVE/ADD			==		
SE FUND						
SE FUND						
		2002	2003	2004	TCM PROJECT	5-YR PAGE REE
0	0			·		
		0	1,426,000	0		93
	VE					
	0	3,663,900	o	o		125
*		 		:i		<u> </u>
2	0		1		•	
FHPP	1	o	675,524	o		1.201
			·····	·		129+ 
	<u>_</u>					
IM	Ű	4,406,333	0	1 500 000		
3177	 	·i	·	1		<b>125</b>
IDGE						
	0	0	2,100,000			
3289		·-•				
W 25 ST						
8	2	o	860,000	0		
3827		ii				117
8 NH	2	o	0	33,838,000		
	FHPP           KROME         2           FHPP         2           FHPP         41895           8         0           IM         2           SIDGE         2           MGBP         32899           IW         25           NH         3827           8         8	0 0 FHPP 0 KROME AVE 2 0 FHPP 0 41895 E 0 0 IM 23177 RIDGE 0 MGBP 0 13289 W 25 ST 8 2 NH 2 38 2	0       0       0         FHPP       0       0         KROME AVE       2       0         2       0       3,663,900         PHPP       3,663,900         41895       0         41895       0         41895       0         23177       0         23177       0         23177       0         1M       0         13289       0         13289       0         13827       0         8       2	0       0       1,426,000         KROME AVE       2       0         2       0       3,663,900       0         PHPP       3,663,900       0         2       0       675,524         41895       0       675,524         41895       0       675,524         41895       0       0         2       0       0       0         23177       0       0       0         23177       0       2,100,000       0         13289       0       2,100,000       0         13289       0       860,000       3860,000         3827       8       2       0       860,000	0       0       1,426,000       0         KROME AVE       2       0       0       0         2       0       3,663,900       0       0       0         2       0       3,663,900       0       0       0         2       0       675,524       0       0       0         41895       2       0       675,524       0       0         41895       2       0       1,500,000       0       1,500,000         23177       RIDGE       0       2,100,000       0       0         13269       0       2,100,000       0       0         3827       8       2       0       860,000       0	0       0       1,426,000       0         KROME AVE       2       0       3,663,900       0       0         PHPP       3,663,900       0       0       0       0         PHPP       3,663,900       0       0       0       0         PHPP       0       675,524       0       0       0         41895       0       0       675,524       0       0         41895       0       1,500,000       0       1,500,000       0         23177       0       2,100,000       0       0       0       0         23177       0       860,000       0       0       0       0       0         3289       0       2,100,000       0       0       0       0       0       0         33827       0       860,000       0       0       0       0       0

•

03/20/01 FLORIDA DEPARTMENT OF TRANSPORTATION PAGE 5 STATE TRANSPORTATION IMPROVEMENT PROGRAM WPAPJ93(FF) 03/19/01 BUDGETING DISTRICT 06 YEARS: 2002 THRU 2004 TENTATIVE PLAN \*\*HIGHWAYS\*\* COUNTY: 87 DADE ITEM NO OLD ITEM \*\*\*\*\*\*\*\*\*\* DESCRIPTION \*\*\*\*\*\*\*\*\*\* \*\*\*\*\*\*\* COUNTY TYPE OF WORK RDWY ID LENGTH BEG PT END PT EXIST/IMPROVE/ADD FEDERAL AID NUMBER PHASE FUND 2002 2003 2004 TCM PROJECT 5-YR PAGE REF 2502381 PACKAGE "C" - ITS 6114415 SUNGUIDE CONTROL CTR (SO) 32,000 SF FACILITY W/FHP ITS INFORMATION SYSTEM DADE 87200000 .001 .580 . 581 6 0 0 MSC NH 9,847,165 Ū 0 108 2516701 SR 836/I-395/I-95 6141902 FROM NW 17TH AVENUE TO MACARTHUR CSWY BR. DADE CORRIDOR IMPROVEMENT 87200000 2.497 10.300 12.797 0 0 0 I-3951-498 PDE NH 1,950,000 n 110: PE NH 0 2,300,000 0 ------ - - -- - - - -2516821 SR 9A/I-95 ITS PKG B 6141914 = 18 VMS, 22 RAMP METERS, 28 TRAILBLAZERS, DETECTORS DADE ITS INFORMATION SYSTEM 87270000 17.260 .000 17.260 8 n n. I-0951-539 CST NH 9,361,299 0 0 124 2516831 SR 112/I-195 ITS 6141915 FROM NW 11 AVENUE TO SR 907/ALTON ROAD DADE ITS INFORMATION SYSTEM 87004000 4.910 .000 4.910 6 0 0 PE NH 0 0 790,000 110 -----2516861 SR 836/1-395 ICS 6141918 FROM 9A/I-95 TO W. END OF MACARTHUR DADE ITS INFORMATION SYSTEM 87200000 1.198 11.850 13.048 6 0 0 PE NH 0 362,500 0 119 2516871 SR 836/I-395 6141919 FROM WEST OF NW 17 AVENUE TO EAST OF I-95 DADE INTERCHANGE (MAJOR) 87200000 1.600 10.371 11.952 0 0 0 PE NH 0 9,928,125 0 119 2512811 LUMMUS PARK RIVERWLK 6123290 FROM SR 9A/I-95 TO NW 4TH STREET DADE BIKE PATH .000 .000 .000 0 0 0 CST SE 900,000 0 Ö 101 

03/20/01 03/19/01 Tentative plan **Highways**	STATE TRA BUDGET1	NSPORTATION IM ING DISTRICT 06 COUNTY: 87 DAD		U 2004	PAGE 6 WPAPJ93(FF)
ITEM NO *********** DESCRIPTION *********** COUNTY TYPE OF WORK RDWY ID LENGTH BEG PT END PT FEDERAL AID NUMBER	OLD ITEM EXIST/IMPROVE/ADD PHASE FUND	2002	2003	2004 TCM PROJ	ECT 5-YR PAGE REF
2512831 CITY OF NORTH MIAMI SIDEWALKS (VARIOUS LOCATIONS) DADE SIDEWALK .000 .000 .000	6123292 0 0 0 CST SE	1,200,000	o	0	91
4068031 SR 986/SW 72 AVENUE AT SW 117TH AVENUE DADE SAFETY PROJECT 87055000 .284 1.018 1.302 U-6124-004	8 4 5 CST SH	735,885	0	0	134
4068041 SR 817/NW 27TH AVE FROM ALI BABA AVENUE TO NW 135TH STR DADE SAFETY PROJECT 87240000 2.831 10.859 13.690	EET 7 7 0 CST SH	0	53,450	0	115
4102891 SR 25/OKEECHOBEE RD. DADE RAILROAD SIGNAL .000 .000 .000	0 0 0 RRU SR CST SR	<b>49</b> , 550 2, 000	C C		· 111
4102911 SR 953/LEJEUNE ROAD DADE RAILROAD SIGNAL .000 .000 .000	0 0 0 RRU SR CST SR	166,400 2,000	0	0	
4102921 N.W. NORTH RIVER DR. DADE RAILROAD SIGNAL .000 .000 .000	0 0 0 0 RRU SR CST SR	166,400 2,000	0	0	131

.

.

7

-,

PAGE 33

03/20/01 03/19/01 TENTATIVE PL **HIGHWAYS**	COUNTY: 87 DADE											
ITEM NO COUNTY RDWY ID LE FEDERAL AID	NGTH	TYPE OF W BEG PT	ORK		*** /IMP	ROVE/F		2002	2003	2004	TCM PROJECT	5-YR PAGE REF
4102931 N.	W. NOR	TH RIVER D	DR.									
DADE	.000	RAILROAD		0 RRU CST	SR SR	0	0	74,000 2,000		0		107 <u></u>
4102941 VA	RIOUS	LOCATIONS					1			 	******	
DADE	. 000	RAILROAD .000	SIGNAL .000	0 RRU CST	SR SR	0	0	27,700 2,000		0		136
FROM SW 127T	H AVEN	8TH STREE UE TO E OF ADD LANES 4.022	SW 137	6113 AVENUE STRUCT 4 CST	881 SS	4	2	o	1,463,853	0		125
AT S.W. 8TH : DADE X-000S-478	STREET	ROME AVE Safety Pr .000	OJECT .000	0 CST	SS	0	0	1,444,650	0	o		134
	976/SI 87 AVI	40 STREE ENUE TO E RESURFACI	OF SW 57 NG	AVENUE 3 CST		3	0	143,865	0	0		133
AT SW 272ND S DADE	5/US-1 STREET .048	SAFETY PR	OJECT 6.308	4 CST	ss	1	0	456,521	0	0		112

03/20/01 03/19/01 Tentative plan **Highways**			S		PAGE 8 WPAPJ93(FF)				
	************** OF WORK T END PT	EXIST	****	OVE/ADD	2002	2003	.== 2004	TCM PROJECT	5-YR PAGE REF
4068021 SR 90/SW 8TH S AT SW 92ND AVENUE DADE SAFET 87120000 .189 8.57 P-0202-034	Y PROJECT	B CST	2 SS	0	780,576	0	0		126
4068041 SR 817/NW 27TH FROM ALI BABA AVENUE TO 1 DADE SAFET 87240000 2.831 10.85 P-4731-029	NW 135TH STRE Y PROJECT 9 13.690	SET 7 CST	7 SS	0	o	2,023,563	0		115
4075881 SR 924/NW 119 : At NW 32ND Avenue	STREET Y PROJECT 3 6.567	2 CST	o ss	0	o	203,728	0		128
4077121 SR 934/NW 79 S FROM NW 7TH AVENUE TO NW DADE SAFET 87080900 .189 38.494 U-6230-014	FREET 5TH COURT Y PROJECT 4 38.683	5 CST	ss 5	0	0	0	845,196		131
4077581 SR 989/SW 112 A AT SW 211 STREET DADE SAFET 87015000 .100 2.700	AVENUE	7 CST	1 SS	o	0	110,510			134
4077591 SR 932/NW 103 S AT NW 2 AVENUE DADE SAFETY 87038000 .100 8.650	PROJECT	4 CST	ss 1	1	0	926,852	0		128
4077601 SR 847/NW 47 AV AT NW 199 STREET DADE SAFET 87012000 .200 .890 U-6107-002	PROJECT	5 CST	1 SS	0	77,077	0	0		1191

•

ł

PAGE 35

.

 $\sim 1$ 

.

λ.

٤.

03/20/01 03/19/01 TENTATIVE	3/19/01 Entative plan						FLORIDA DEPARTMENT OF TRANSPORTATION STATE TRANSPORTATION IMPROVEMENT PROGRAM BUDGETING DISTRICT 06 YEARS: 2002 THRU 2004								
**HIGHWAY							COUNTY: 87	DAD	E						
COUNTY RDWY ID	*** DESCRI LENGTH AID NUMBER	TYPE O BEG PT	F WORK END PT	EXIS	****	ROVE/ADI		3245	2003	2004	TCH DEGIECT	5-YR PAGE REF			
4079351 BASCULE E	SR 907/6	3RD STR	eet	******			]	 							
DADE 87037000		5.533	-REPAIR/REH) 5.593	0 CST	S5 (	0 (		0	o	1,000,000		126			
4083011 FROM W OF DADE 87018000	SR 852/C 7 TURNPIKE 1.640	OUNTYLII TO NW SAFETY .894	NE RD 2 AVENUE PROJECT 2.534	4 CST		р <sub>.</sub> с	)	0	0	538,006		120			
4085961 AT S.W. 1 DADE	SR 5/US-3 104TH STRE	1/S DIX: ET INTERSI	IE ECTION (MAJO	OR) 4 CST	ss	5 1		0	0	331,473		114			
@ SR 973/ DADE 87047000	SR 986/SW SW 87TH AV .911	VENUE SAFETY 3.000	PROJECT 3.911	4 CST	ss	1 2		0	188,780	0		134			
4107491 © 67TH AV DADE 87030000	SR 5/US 1 ENUE	SAFETY 1.410	PROJECT 1.470	4 CST	ss	 - 1		o	296,275	0		111			
2499372 (MIC) DADE	MIAMI INT TERMINAL .000	ERMODAL ACCESS ACCESS .000	CTR ROADWAYS Improvement .000	o cst	C TIFI	-		0	14,990,000	0					
2499373 (MIC) DADE	RENTAL C	ERMODAL		0	TION				·····			<b>102</b>			
				PE CST	TIFI TIFI		12,836,0	000	0 143,169,032	0		102			

---

---

03/20/01 03/19/01 Tentative plan **Highways**		FLORIDA DEPARTMENT OF TRANSPORTATION STATE TRANSPORTATION IMPROVEMENT PROGRAM BUDGETING DISTRICT 06 YEARS: 2002 THRU 2004 COUNTY: 87 DADE									
FEDERAL AID NUMBER	EXIST/IMPR PHASE FUND	ROVE/ADD	2002	2003		TCM PROJECT	5-YR PAGE REF				
	6114411 ROW) SITION	. 4	497,265	o	0		103				
2502342 MIAMI INTERMODAL CTR (MIC) LEJEUNE ROAD, C-D NORTHBOUND DADE ACCESS IMPROVEMENT 87281000 .497 4.091 4.588	0 · 0 CST TIFI		0	9,000,000	0		103				
4068001 MIAMI INTERMODAL CTR (MIC) MIC CORE ROW (PRIORITY 3 F DADE RIGHT OF WAY ACQUIS .000 .000 .000	ITION		15,150,000	42,057,500	0		103				
			13,945,000	0	0		104				
4083251       MIAMI INTERMODAL CTR         (MIC)       BAGGAGE HANDLING SYSTEM         DADE       ACCESS IMPROVEMENT         .000       .000	0 0 PE TIFI	0	2,548,000	· · · · · · · · · · · · · · · · · · ·	0	<u>`</u>	105				
4107481 MIAMI INTERMODAL CTR (MIC) ENVIRONMENTAL ASSESSMENT/R DADE ENVIRONMENTAL ACTIO .000 .000 .000	N	0	16,998,000	0	0		105				
	6113290 2ND ST RUCT 6 6 INC XA	2	2,500,000	0	0		117				

.

3

03/20/01 03/19/01 Tentative plan **Highways**	STATE TRA BUDGETI ======	NSPORTATION IM NG DISTRICT 06 ====================================	TRANSPORTATION PROVEMENT PROGRAM YEARS: 2002 THR E	1 J 2004		PAGE 11 WPAPJ93(FF)
ITEM NO OLD ITEM ************************************	PROVE/ADD	2002	2003	2004	TCM PROJECT	- 5-yr page ref
2498871         SR 860/MIA GRDNS DR         6114064           FROM WEST OF NW 57 AVE. TO CAROL CITY CANAL 'A           DADE         ADD LANES & REHABILITATE PV           87026005         .256         3.408         3.664         4           U~6276-009         INC XA	INT	450,000	0	0		120
2499851         SR 934/HIALEAH EXPY         6114162           FROM SR 826/PALMETTO EXPY TO SR 823/NW 57TH AVIDADE         ADD LANES & RECONSTRUCT           87080900         1.967         31.229         33.196         4           U-6230-012         PE         XA         YA           U-6230-011         RRU . XA         XA	4 2	100,000 300,000 0	0 0 10,642,337	0 0 0		130
2500811 SR 7/N.W. 7 AVENUE 6114258 FROM N.W. 79TH STREET TO N.W. 159TH STREET DADE RESURFACING 87140000 5.026 5.649 10.675 6 INC XA	6 0	360,000	0	0		114
2502291         SR 968/SW 1ST STREET         6114406           FROM SW 17TH AVENUE TO SW 2ND AVENUE         6114406           DADE         RESURFACING           87053001         1.570         .781         2.351         2           U-6158-006         CST XA	2 0	2,518,155	o	0		132
2516692 SR 9A/I-95 FROM N.W. 135TH STREET TO N.W. 151ST STREET DADE CORRIDOR IMPROVEMENT 87270000 1.179 10.685 11.864 5 CST XA	5 1	o	o	553,187		122
4056153 N.W. 87TH AVENUE FROM NW 74TH STREET TO NW SOUTH RIVER DR. DADE NEW ROAD CONSTRUCTION .000 .000 .000 0 PE XA	0 0	o	710,020	0		108

03/20/01 FLORIDA DEPARTMENT OF TRANSPORTATION PAGE 12 STATE TRANSPORTATION IMPROVEMENT PROGRAM 03/19/01 WPAPJ93(FF) BUDGETING DISTRICT 06 YEARS: 2002 THRU 2004 TENTATIVE PLAN \_ \*\*HIGHWAYS\*\* COUNTY: 87 DADE ITEM NO OLD ITEM \*\*\*\*\*\*\*\*\*\*\*\* DESCRIPTION \*\*\*\*\*\*\* \*\*\*\*\*\*\* COUNTY TYPE OF WORK RDWY ID LENGTH BEG PT END PT EXIST/IMPROVE/ADD FEDERAL AID NUMBER PHASE FUND 2002 2003 2004 TCM PROJECT 5-YR PAGE REF 4056481 SR 976/SW 40 STREET FROM E OF SW 87 AVENUE TO E OF SW 57 AVENUE DADE RESURFACING 87044000 2.968 3.270 6.238 3 3 Ò CST XA 3,217,130 0 133 0 ------4109731 N.W. 105TH WAY OVER MIAMI CANAL BR.#'S 876303 & 876302 DADE BRIDGE-REPAIR/REHABILITATION .000 .000 .000 0 0 0 C-4042-265 CST XA 121,851 0 0 107 -----. . . . . . 2495281 SR 25/NW/NE 36 ST. 6113705 FROM NW 7TH AVENUE TO NE 7TH AVENUE DADE RESURFACING 87090000 1.288 17.435 19.800 4 4 0 RRU XU 0 238,700 0 CST XU 0 1,892,223 0 111 ----2496511 SR 826/PALMETTO EXPY 6113828 FROM NW 47 STREET TO NW 62 STREET DADE ADD LANES & RECONSTRUCT 87260000 1.080 9.902 10.982 8 8 2 INC XU 0 650,000 0 118 - - - - - - - - -2496531 SR 826/PALMETTO EXPY 6113830 FROM N. OF FEC RAILROAD TO S. OF N.W. 103RD ST. DADE ADD LANES & RECONSTRUCT 87260000 .917 11.891 12.808 B 8 2 RRU XU 50,000 0 0 CST XU 35,612,965 0 n INC XU 0 0 1,800,000 118 2498391 SR 25/OKEECHOBEE RD. 6114016 FROM W. 19TH STREET TO PALM AVENUE DADE ADD LANES & RECONSTRUCT 87090000 1.668 11.818 13.486 4 2 INC XU 1,100,000 0 0 111 ------

03/20/01 FLORIDA DEPARTMENT OF TRANSPORTATION PAGE 13 STATE TRANSPORTATION IMPROVEMENT PROGRAM WPAPJ93(FF) 03/19/01 BUDGETING DISTRICT 06 YEARS: 2002 THRU 2004 TENTATIVE PLAN \*\*HIGHWAYS\*\* COUNTY: 87 DADE ITEM NO OLD ITEM \*\*\*\*\*\*\*\*\*\* DESCRIPTION \*\*\*\*\*\*\*\*\* \*\*\*\*\*\*\* COUNTY TYPE OF WORK RDWY ID LENGTH BEG PT END PT EXIST/IMPROVE/ADD FEDERAL AID NUMBER PHASE FUND 2002 2003 2004 TCM PROJECT 5-YR PAGE REF ---------. . . . . . . 2498392 SR 25/OKEECHOBEE RD. FROM PALM AVENUE TO SE 7TH AVENUE DADE ADD LANES & RECONSTRUCT 87090000 1.288 13.486 14.774 4 INC XU 1,220,000 0 111 0 .......... 2499851 SR 934/HIALEAH EXPY 6114162 FROM SR 826/PALMETTO EXPY TO SR 823/NW 57TH AVE DADE ADD LANES & RECONSTRUCT 87080900 1.967 31.229 33.196 4 2 CST XU 0 6,658,812 130 0 ----------2501411 MIAMI INTERMODAL CTR 6114318 (MIC) SR953/NW 42 AVE. AT SR 25/OKEECHOBEE ROAD DADE INTERSECTION (MAJOR) 87281000 11.735 .000 11.735 0 CST XU 0 228,800 0 102 2502221 SR 5/US-1/BISC BLVD 6114399 FROM NE 87TH STREET TO NE 105TH STREET DADE FLEXIBLE PAVEMENT RECONSTRUCT. 87030000 1.437 16.620 18.057 4 4 a CST XU Û 0 5,693,921 113 2502251 SR 973/SW 87 AVENUE 6114402 FROM SW 128TH STREET TO SW 96TH STREET DADE RESURFACING 87047000 2.110 .327 2.437 2 0 CST XU 0 604,519 132 0 \_ \_ \_ \_ \_ \_ \_ \_ \_ \_ \_ \_ \_ 2502291 SR 968/SW 1ST STREET 6114406 FROM SW 17TH AVENUE TO SW 2ND AVENUE DADE RESURFACING 87053001 1.570 .781 2.351 2 2 0 U-6158-006 INC XU 0 150,000 0 132 ........... 2502311 MIAMI INTERMODAL CTR 6114408 (INTERIM ROADWAYS-NW 25ST NW 39 AVE, NW 37 AVE) MIC DADE ACCESS IMPROVEMENT .000 .000 .000 0 0 n INC XU 180,000 £. 0 102 

.

03/20/01 FLORIDA DEPARTMENT OF TRANSPORTATION PAGE 14 STATE TRANSPORTATION IMPROVEMENT PROGRAM WPAPJ93(FF) 03/19/01 BUDGETING DISTRICT 06 YEARS: 2002 THRU 2004 TENTATIVE PLAN \*\*HIGHWAYS\*\* COUNTY: 87 DADE ITEM NO OLD ITEM \*\*\*\*\*\*\*\*\*\*\* DESCRIPTION \*\*\*\*\*\*\*\* \*\*\*\*\*\*\* COUNTY TYPE OF WORK RDWY ID LENGTH BEG PT END PT EXIST/IMPROVE/ADD FEDERAL AID NUMBER PHASE FUND 2002 2003 2004 TCM PROJECT 5-YR PAGE REF -----2511851 N.W. 25TH STREET 6123194 FROM NW 87TH AVENUE TO SR 826/NW 77TH AVENUE DADE ADD LANES & RECONSTRUCT 87000000 1.000 .000 1.000 5 5 1 ROW XU 0 3,579,003 0 107 -------------------\*\*\*\*\*\*\*\* 2516692 SR 9A/I-95 FROM N.W. 135TH STREET TO N.W. 151ST STREET DADE CORRIDOR IMPROVEMENT 87270000 1.179 10.605 11.864 5 5 1 CST XU 0 0 998,899 122 4056151 N.W. 87TH AVENUE FROM NW 58TH STREET TO NW SOUTH RIVER DRIVE DADE PD&E/EMO STUDY .000 .000 .000 0 Ð 0 C-4042-252 PDE XU 150,000 0 0 107 4056152 N.W. 87TH AVENUE FROM NW 58TH STREET TO NW 74TH STREET DADE NEW ROAD CONSTRUCTION .000 .000 .000 0 0 0 PE XU 0 455,000 0 108 4056411 SR 5/US-1/BISC BLVD FROM NE 67 STREET TO NE 87 STREET DADE FLEXIBLE PAVEMENT RECONSTRUCT. 87030000 1.190 15.430 16.620 4 4 0 P-4852-095 CST XU 0 0 5,035,004 113 -----------4056481 SR 976/SW 40 STREET FROM E OF SW 87 AVENUE TO E OF SW 57 AVENUE DADE RESURFACING 87044000 2.968 3.270 6.238 3 3 0 INC XU 0 200,000 0 133 4056551 SR 924/NW 119 STREET FROM NW 27TH AVENUE TO NW 7TH AVENUE DADE RESURFACING 87052000 2.021 .000 2.021 3 3 0 INC XU 0 170,000 Û 128 ..........................

PAGE 41

. .

03/20/01 03/19/01 Tentative plan **Highways**				PAGE 15 WPAPJ93(FF)					
COUNTY	PTION ************************************		****		*************	I I I B B B B B B B B B B B B B B B B B	* = =		
RDWY ID LENGTH FEDERAL AID NUMBER		PHASE	E FUND		2002	2003	2004	TCM PROJECT	5-YR PAGE REF
4075891 SR A1A/1	NDIAN CRK DR JE TO SR 907/ALTON H RESURFACING								
		CST		<b>ا</b> ۲	0	874,036	0		1091
4076061 SR 985/5	W 107 AVENUE STREET TO SW 56 ST RESURFACING		ER DRI 4 XU	VE	0	1,966,885	0		133
4076301 SR 826/N FROM NW OF NE 35 A DADE 87170000 .808	VENUE TO 95 FT E OF RESURFACING	' SW 24 8 PE	AVE 8 XU	0					133
4076531 SR 944/N FROM SR 7/NW 7 AVE DADE 87250000 1.325	W/NE 54 ST. TO SR 5/US-1/BISC. RESURFACING 4.497 5.622		4	0					1164,
4076561 SR 112/A FROM NW 12 AVENUE DADE 87003000 .185	IRPORT EXPY To NW 11 Avenue Resurfacing	6 PE	6 XU	0	0	56,400	0		1091
4077391 SR 7/US FROM NW 159 STREET DADE 87140000 1.532	TO S OF NW 177 STR RESURFACING	EET 4 PE	4 XU	0	0	57,420	0		
4083031 SR 932/N FROM NW 6 AVENUE T DADE .000 U-6238-013	O NE 6 AVENUE	0 CST	xu <sup>0</sup>	o	0				115

03/20/01 03/19/01 Tentative plan **Highways** Item No		STATE TRAN BUDGETIN ======== C	SPORTATION IM		RAM		PAGE 16 WPAPJ93(FF)
COUNTY TYPE OF WORK RDWY ID LENGTH BEG PT END PT FEDERAL AID NUMBER	OLD ITEM ********** EXIST/IMP PHASE FUN		2002	2003	2004	TCM PROJECT	5-YR PAGE REF
4089011 SR 112/I-195 FROM NW 3 AVE (MAINLINE) TO MIAMI AV DADE WIDEN BRIDGE 87004000 .322 .828 1.150		P) 2 1	0	1,845,014	0		
4102611 SR 826 & I-75 RAMP FROM SR826 NB/N OF NW 122 TO I-75 NB DADE SIGNING/PAVEMENT N .000 .000 .000		o o	250,000	0	0 1,229,304	÷	109t
4106251 SR 5/US-1/S. DIXIE FROM S.W. 304TH STREET TO S.W. 264TH DADE RESURFACING 87020000 3.336 3.784 7.120	STREET 4 4 PE XU	a 0	0	0	420,000	· · · · · · · · · · · · · · · · ·	1144.
DADE	638,	843,875	170,920,766	324,688,529	143,234,580		

.

1

. . . . ....

FLORIDA DEPARTMENT OF TRANSPORTATION PAGE 17 STATE TRANSPORTATION IMPROVEMENT PROGRAM WPAPJ93(FF) 03/19/01 BUDGETING DISTRICT 06 YEARS: 2002 THRU 2004 TENTATIVE PLAN \*\*HIGHWAYS\*\* COUNTY: 99 DIST/ST-WIDE ITEM NO OLD ITEM \*\*\*\*\*\*\*\*\*\* DESCRIPTION \*\*\*\*\*\* \*\*\*\*\*\* COUNTY TYPE OF WORK RDWY ID LENGTH BEG PT END PT EXIST/IMPROVE/ADD FEDERAL AID NUMBER PHASE FUND 2002 2003 2004 TCM PROJECT 5-YR PAGE REF \_ \_ \_ \_ \_ \_ \_ \_ \_ 2507071 DISTRICTWIDE 6119923 PRELIMINARY ENGINEERING RESERVE DIST/ST-WIDE PRELIMINARY ENGINEERING .000 .000 .000 0 0 0 PE ACXU 200,000 0 0 ----2507101 DISTRICTWIDE 6119934 S.A. RESURFACING RESERVE RESURFACING DIST/ST-WIDE .000 .000 .000 0 0 0 CST ACXU 271,000 0 0 2507761 DISTRICTWIDE SUPPLMT 6119993 AGRMT/TRAFFIC OP APPROP. CAT. #088717 DIST/ST-WIDE FUNDING ACTION .000 .000 .000 0 0 0 CST CM 39,000 22,000 0 2507031 DISTRICTWIDE/RESERVE 6119919 SUPPLEMENTAL AGRMNTS APPROP.CAT.#088849 DIST/ST-WIDE FUNDING ACTION .000 .000 .000 0 0 n PE FHPP 78,500 470,710 0 ---------2507171 DISTRICTWIDE 6119933 S.A. CEI SUPPORT RESERVE DIST/ST-WIDE INSPECT CONSTRUCTION PROJS. .000 .000 .000 0 0 û CST FHPP 0 312 0 ------. . . . . . . . . 2507181 DISTRICTWIDE 6119934 S.A. RESURFACING RESERVE DIST/ST-WIDE RESURFACING .000 .000 .000 0 0 n CST FHPP 0 521,302 0 ------2507651 DISTRICTWIDE 6119982 S.A. CEI CONSULTANT APPR #088718 DIST/ST-WIDE FUNDING ACTION .000 .000 .000 0 0 0 CST FHPP 177,245 413,738 0

. •

PAGE 44

. .....

۰.,

.

:

,

. .

03/20/01 03/19/01 TENTATIVE PLAN **HIGHWAYS**		ST		PAGE 18 WPAPJ93(FF)				
ITEM NO ********** DESCRIPTION ************************************	OLD 1			*************	*==************	±#		
RDWY ID LENGTH BEG PT END PT FEDERAL AID NUMBER	EXIST PHASE	C/IMPRC E FUND	VE/ADD	2002	2003	2004	TCM PROJECT	5-YR PAGE REF
2507721 DISTRICTWIDE S.A. NON-INTRASTATE CST. APPR #088717 DIST/ST-WIDE FUNDING ACTION .000 .000 .000	6119 0 CST	989 0 FHPP	0	131,000	562,960			
2507031 DISTRICTWIDE/RESERVE SUPPLEMENTAL AGRMNTS APPROP.CAT.#0888 DIST/ST-WIDE FUNDING ACTION .000 .000 .000	6119 49 PE	919 0 SE	0	392,999	0	0  		
2507171 DISTRICTWIDE S.A. CEI SUPPORT RESERVE DIST/ST-WIDE INSPECT CONSTRUCTION .000 .000 .000	6119 ON PRO O CST	JS. 0	0	31,650	90,253	93, 399		
2507651 DISTRICTWIDE S.A. CEI CONSULTÀNT APPR #088718 DIST/ST-WIDE FUNDING ACTION .000 .000 .000	6119 0 CST		0	200,000	0	0		
2507721 DISTRICTWIDE S.A. NON-INTRASTATE CST. APPR #088717 DIST/ST-WIDE FUNDING ACTION .000 .000 .000	6119 0 CST	989 0 SE	0	388,664	0	106,000		
	PE CST	0 SE SE	o	230,000 50,000	0 0	000		

r .

2

.

.

1

.

.

03/20/01 03/19/01 Tentative plan **Highways**					PAGE 19 WPAPJ93(FF)							
ITEM NO *********** DESCRI COUNTY RDWY ID LENGTH FEDERAL AID NUMBER	TYPE OF BEG PT			**** Г/ІМІ	PROVE		2002	2003	2004	TCM PROJECT	5-YR PAGE RE	F
2507904 DISTRICT ENHANCEMENT CONSUL DIST/ST-WIDE .000	TANT	ARY ENGIN	EERING 0 PE CST	SE SE	0	o	0 0	330,000 50,000				
2507905 DISTRICT ENHANCEMENT CONSUL DIST/ST-WIDE .000	TANT	ARY ENGIN .000	EERING 0 PE CST	SE SE	0	0	0	0 0	330,000 50,000			
2507911 DISTRICT ENHANCEMENT RESERV DIST/ST-WIDE .000	E (FUTURE	PROJECTS) NEOUS CONS .000	6120 STRUCTI 0 PE CST	ON	0	0	1 2	1	1 2			
2486151 DISTRICT SAFETY RESERVE APPI DIST/ST-WIDE .000	R #088796		6110 O PE CST	SH	0	0	420,400 99,373	600,000 233,773				
	IS APPROP.	CAT. #0888	6119 149 PE		0	0	254,352	600,000	600,000			
2507181 DISTRICTY S.A. RESURFACING RE DIST/ST-WIDE .000		ING .000	6119 0 CST		0	o	0	o	532,000			

•

•

,

.

3

.

э,

03/20/01 03/19/01 Tentative plan **Highways**				PAGE 20 WPAPJ93(FF) -				
ITEM NO ************ DESCRIPTION ************************************	OLD	ITEM ****	====	COUNTY: 99 DIS		===		
COUNTY TYPE OF WORK RDWY ID LENGTH BEG PT END PT FEDERAL AID NUMBER	DHAC	E E1111	ROVE/AD	2002	2003	2004	TCM PROJECT	5-YR PAGE REF
2507701 DISTRICTWIDE S.A. RIGHT OF WAY PHASES DIST/ST-WIDE FUNDING ACTION .000 .000 .000	611 0	9987 SN	0 0	300,000	4,132	0	}	
2486141 DISTRICTWIDE SKID PROJECTS APPR #088796 DIST/ST-WIDE SKID HAZARD OVERLA .000 .000 .000	611 Y CST	0024 						
2486151 DISTRICTWIDE SAFETY RESERVE APPR #088796 DIST/ST-WIDE SAFETY PROJECT .000 .000 .000	611( 0 PE CST	SS	 D (	932,000		1 863 000		   
2497962 DISTRICTWIDE TRAFFIC OPS STUDIES CONSULTANTS DIST/ST-WIDE SAFETY PROJECT .000 .000 .000	0 PE					280,000		
2506621 DISTRICTWIDE TRAFFIC OPERATIONS SAFETY CONSULTANT ( DIST/ST-WIDE TRAFFIC ENGINEERING .000 .000 .000 A-8888-493	STUDIE	IS DY 0		0	280,000			<u></u>
	0 PE	o ss		200,000	o	0		• 
2507651 DISTRICTWIDE S.A. CEI CONSULTANT APPR #088718 DIST/ST-WIDE FUNDING ACTION .000 .000 .000	6119 0 CST	0		0	106,823	0		   

PAGE 47

Ĵ

PAGE 21 03/20/01 FLORIDA DEPARTMENT OF TRANSPORTATION STATE TRANSPORTATION IMPROVEMENT PROGRAM WPAPJ93(FF) BUDGETING DISTRICT 06 YEARS: 2002 THRU 2004 03/19/01 TENTATIVE PLAN \_\_\_\_\_\_ COUNTY: 99 DIST/ST-WIDE \*\*HIGHWAYS\*\* -\_\_\_\_\_\_\_\_\_\_\_\_\_\_\_ OLD ITEM ITEM NO \*\*\*\*\*\*\*\*\*\* DESCRIPTION \*\*\*\*\*\*\* \*\*\*\*\*\*\* COUNTY TYPE OF WORK RDWY ID LENGTH BEG PT END PT EXIST/IMPROVE/ADD FEDERAL AID NUMBER PHASE FUND 2002 2003 2004 TCM PROJECT 5-YR PAGE REF ------4082251 MIAMI INTERMODAL CTR DISTRICTWIDE MIC RESERVE (MIC) DIST/ST-WIDE FUNDING ACTION .000 0 0 .000 .000 n ROW TIFI 1.748.735 422,001 n CST TIFI 6,642,000 2,197,692 a 6119888 2506781 DISTRICT FEDERAL AID ADMINISTRATION TRANSPORTATION PLANNING DIST/ST-WIDE .000 0 .000 .000 0 59,133 57,411 0 MSC . XA A-8888-529 2507031 DISTRICTWIDE/RESERVE 6119919 SUPPLEMENTAL AGRMNTS APPROP.CAT.#088849 DIST/ST-WIDE FUNDING ACTION .000 .000 .000 0 -0 PE XA 0 Ö 2,615,000 2507171 DISTRICTWIDE 6119933 S.A. CEI SUPPORT RESERVE DIST/ST-WIDE INSPECT CONSTRUCTION PROJS. .000 .000 0 .000 0 CST XA 29,167 0 0 ----------6119934 2507181 DISTRICTWIDE S.A. RESURFACING RESERVE DIST/ST-WIDE RESURFACING .000 .000 0 .000 0 0 49,000 1,068,000 CST XA 0 - - - - - - - - - -------6119982 2507651 DISTRICTWIDE S.A. CEI CONSULTANT APPR #088718 DIST/ST-WIDE FUNDING ACTION 0 .000 .000 .000 0 0 CST XA 0 0 492,813 2507701 DISTRICTWIDE 6119987 S.A. RIGHT OF WAY PHASES FUNDING ACTION DIST/ST-WIDE .000 .000 0 0 0 .000 318,205 0 2,454,000 ROW XA

٠.

PAGE 48

•• 03/20/01 FLORIDA DEPARTMENT OF TRANSPORTATION PAGE 22 STATE TRANSPORTATION IMPROVEMENT PROGRAM 03/19/01 WPAPJ93(FF) BUDGETING DISTRICT 06 YEARS: 2002 THRU 2004 TENTATIVE PLAN \*\*HIGHWAYS\*\* COUNTY: 99 DIST/ST-WIDE ITEM NO OLD ITEM \*\*\*\*\*\*\*\*\*\*\* DESCRIPTION \*\*\*\*\*\* \*\*\*\*\*\* COUNTY TYPE OF WORK RDWY ID LENGTH BEG PT END PT EXIST/IMPROVE/ADD FEDERAL AID NUMBER PHASE FUND 2002 2003 2004 TCM PROJECT 5-YR PAGE REF -----2507721 DISTRICTWIDE 6119989 S.A. NON-INTRASTATE CST. APPR #088717 DIST/ST-WIDE FUNDING ACTION .000 .000 .000 0 0 n CST XA 54,733 885,000 0 4082251 MIAMI INTERMODAL CTR (MIC) DISTRICTWIDE MIC RESERVE DIST/ST-WIDE FUNDING ACTION .000 .000 .000 0 0 0 PE XA 1,047,620 0 0 2507031 DISTRICTWIDE/RESERVE 6119919 SUPPLEMENTAL AGRMNTS APPROP.CAT #088849 DIST/ST-WIDE FUNDING ACTION .000 .000 .000 0 0 0 PE ХL 1,000 0 877,000 ------. . . . . 2507181 DISTRICTWIDE 6119934 S.A. RESURFACING RESERVE DIST/ST-WIDE RESURFACING .000 .000 .000 0 0 0 CST XL 0 566,001 64,000 -------------2507701 DISTRICTWIDE 6119987 S.A. RIGHT OF WAY PHASES DIST/ST-WIDE FUNDING ACTION .000 .000 .000 0 0 0 ROW XL 0 422,046 0 ------2507721 DISTRICTWIDE 6119989 S.A. NON-INTRASTATE CST. APPR #088717 DIST/ST-WIDE FUNDING ACTION .000 .000 .000 0 0 n CST ХL 171,000 60,000 479,000 -----2507741 DISTRICTWIDE 6119991 S.A. RESURFACING CST. APPR #088797 DIST/ST-WIDE RESURFACING .000 .000 .000 0 0 0 CST XL 557,117 246,001 2,000

]

03/20/01 03/19/01 Tentative plan **Highways**					STATE T BUDGE #######	RAN TIN ===	DEPARTMENT OF ISPORTATION IMP IG DISTRICT 06 COUNTY: 99 DIST	PROVEMENT PROG YEARS: 2002 T ST-WIDE	RAM HRU 2004 ==			GE 2 Apj93 (	23 (FF)
ITEM NO	PTTON ****	*******	OLD 1										
COUNTY RDWY ID LENGTH FEDERAL AID NUMBER	TYPE OF WO BEG PT 1	ORK END PT	EXIST PHASE	C/IMP 5 FUN		D	2002	2003	2004	TCM PROJECT	5 - YR	PAGE	REF
2507031 DISTRICT SUPPLEMENTAL AGRMN DIST/ST-WIDE .000	TS APPROP.0	CAT.#088 CTION	6119 8849 0 PE			0	242,704	80,387	631,000				
2507071 DISTRICT PRELIMINARY ENGINE DIST/ST-WIDE .000	ERING RESEN	RY ENGIN	6119 JEERING 0 PE			0	1,098,765	1,000	50,000			*****	
2507131 DISTRICT R/W SUPPORT SERVIC DIST/ST-WIDE .000	ES RESERVE	/ADMIN. .000	6119 ASSIST/ 0 ROW	NCE	0	0	o	0	38,998				
2507171 DISTRICT S.A. CEI SUPPORT R DIST/ST-WIDE .000	ESERVE INSPECT CO	ONSTRUCT	6119 TION PRO 0 CST	ojs.	0	0	155,060	26,100	454,116				
2507181 DISTRICT S.A. RESURFACING R DIST/ST-WIDE .000	ESERVE RESURFACII		6119 CST			0	o	1,119,288	0				
2507651 DISTRICT S.A. CEI CONSULTAN DIST/ST-WIDE .000	T APPR #081 Funding AC .000	B718 CTION	6119 0 CST		0	0	425,625	0	0				
2507701 DISTRICT S.A. RIGHT OF WAY DIST/ST-WIDE .000	WIDE PHASES	CTION .000	6119 0 ROW		0	0	207,000	1,521,501	2,173,947				

PAGE 50

.

.`

03/19/01 TENTATIVE PLAN **HIGHWAYS**				PAGE 24 WPAPJ93(FF)				
ITEM NO ************** DESCRIPTION **************** COUNTY TYPE OF WORK RDWY ID LENGTH BEG PT END PT FEDERAL AID NUMBER		**** T/IMI	PROVE/ADD		2003	2004	TCM PROJECT	S-YR PAGE REF
2507721 DISTRICTWIDE S.A. NON-INTRASTATE CST. APPR #088717 DIST/ST-WIDE FUNDING ACTION .000 .000 .000	6119 7 0 CST	9989 XU	0 0	0	237,000	680,519		
2507741 DISTRICTWIDE S.A. RESURFACING CST. APPR #088797 DIST/ST-WIDE RESURFACING .000 .000 .000	6119 O CST	9991 xu	0 0	1,000,000	0			
2514662 DISTRICTWIDE S.A.INTRASTATE CONST APPR #088716 DIST/ST-WIDE FUNDING ACTION .000 .000 .000	0 CST	xu	0 0	1,239,719	0	0		
4082251 MIAMI INTERMODAL CTR (MIC) DISTRICTWIDE MIC RESERVE DIST/ST-WIDE FUNDING ACTION .000 .000 .000	0 CST	xu	0 0	0	350,000	0		
DIST/ST-WIDE HIGHWAYS			,915,306 ,759,261		12,597,268 337,285,797	19,414,955 162,649,535	*	· · · · · · · · · · · · · · · · · · ·

.

.

.

03/20/01 03/19/01 TENTATIVE PLAN **TRANSPORTATION PLANNING**	STATE TRANS BUDGETING	EPARTMENT OF TRANSPORTATIC PORTATION IMPROVEMENT PROC DISTRICT 06 YEARS: 2002 1 UNTY: 87 DADE	GRAM	PAGE 25 WPAPJ93(FF)
ITEM NO *********** DESCRIPTION *********** COUNTY TYPE OF WORK RDWY ID LENGTH BEG PT END PT FEDERAL AID NUMBER	OLD ITEM ********** EXIST/IMPROVE/ADD PHASE FUND	2002 2003	2004	TCM PROJECT 5-YR PAGE REF
2521801 TRAFFIC MONITORING AND SITE IMPLEMENTATION DADE TRANSPORTATION ST. .000 .000 .000 A-8888-653	6592859 ATISTICS 0 0 0 PLN XU	500,000 500,000	300,000	
2522051 MIAMI-DADE MPO UNIFIED PLANNING WORK PGM DADE TRANSPORTATION PL .000 .000 .000 C-4042-118	6592884 ANNING 0 0 0 PLN XU	500,000 500,000	500,000	
DADE	2,800,000	1,000,000 1,000,000	800,000	•••••••••••••••••••••••••••••••••••••••

•

03/20/01 03/19/01 TENTATIVE PLAN **TRANSPORTATION PLANNING**		STATE TRAN BUDGETIN ========	NSPORTATION IM NG DISTRICT 06 COUNTY: 99 DIS		RU 2004 =		PAGE 26 WPAPJ93(FF)
ITEM NO *********** DESCRIPTION *********** COUNTY TYPE OF WORK RDWY ID LENGTH BEG PT END PT FEDERAL AID NUMBER	OLD ITEM ********** EXIST/IMP PHASE FUN	ROVE/ADD	2002	2003	2004	TCM PROJECT	5-YR PAGE REF
2520731 GROWTH MANAGEMENT	6590024						
DIST/ST-WIDE TRANSPORTATION PLA .000 .000 .000		0 0	100,000	0	100,000		
2520941 MULTI-MODAL PLANNING	6590045			 			
DIST/ST-WIDE MODAL SYSTEMS PLAN .000 .000 .000 A-8888-450		0 0	100,000	0	100,000		
4081932 LIVEABLE COMMUNITIES /ENHANCEMENTS DIST/ST-WIDE CORRIDOR/SUBAREA P .000 .000 .000		p o	100,000	200,000	100,000		
4081991 SHORT RANGE PROJECT DEVELOPMENT MANAGEMENT SYSTEM DIST/ST-WIDE URBAN CORRIDOR IMP .000 .000 .000 A-8888-749	ROVEMENTS 0 ( PLN XU	) o	0	100,000	0		
DIST/ST-WIDE PLANNING	3,	900,000 700,000	300,000 1,300,000	300,000 1,300,000	300,000 1,100,000		·

Ĵ

03/20/01 03/19/01 Tentative plan **Maintenance**	STATE TR Budget =====	COUNTY: 87 DAD			PAGE 27 WPAPJ93(FF)
ITEM NO ·	OLD ITEM				
*************** DESCRIPTION ************************************					
COUNTY TYPE OF WORK RDWY ID LENGTH BEG PT END PT FEDERAL AID NUMBER	EXIST/IMPROVE/ADD PHASE FUND	2002	2003	2004 TCM PRO	DJECT 5-YR PAGE REF
2516802 SERVICE PATROLS I-95 & SR 836					
DADE ITS FREEWAY MANAGE			1		
.000 .000 .000	0 0 0 MNT CM	750,000	750,000	o	
DADE	1,500,000	) 750,000	750,000	0	

.•

· `

.

.•

PAGE 54

. . .

:

· ·

03/20/01 03/19/01 Tentative plan **Maintenance**			÷	S	TATE TRAN BUDGETIN	SPORTATION IN G DISTRICT 0	TRANSPORTATIC MPROVEMENT PROC YEARS: 2002 T ST/ST-WIDE	GRAM THRU 2004		PAGE 28 WPAPJ93(FF)
ITEM NO ********** DESCRI COUNTY RDWY ID LENGTH FEDERAL AID NUMBER	TYPE OF BEG PT	WORK END PT	EXIS		OVE/ADD	2002	2003	2004	TCM PROJECT	5-YR PAGE REF
2522761 DISTRICT SCOUR EVALUATION DIST/ST-WIDE .000 A-NBIS-076	WIDE RESEARCH .000	. 000	661 0 MNT	0027 0 BRT	0	. 200,000	326,000	249, 823		
2527191 DISTRICT BRIDGE INSPECTION DIST/ST-WIDE .000 A-NBIS-106	WIDE MOVA SPECIAL ( .000		661 0 MNT	2908 0 BRT	0	200,000	210,000	220,500		
2527331 DISTRICT GOVERNMENT IN-DEPT DIST/ST-WIDE .000 A-NBIS-116	WIDE LOCAI H BRIDGE 1 SPECIAL 5 .000	INSPECTION	662) 0 MNT	0017 0 BRT	0	216,590	0	158,249		
2522771 DISTRICT SCOUR EVALUATION DIST/ST-WIDE .000 A-NBIS-093	WIDE RESEARCH .000	.000	661( 0 MNT	0028 0 BRTZ	0	200,000	350,000	200,000		
2527321 DISTRICTY GOVERNMENT IN-DEPTY DIST/ST-WIDE .000 A-NBIS-115	WIDE LOCAL H BRIDGE I SPECIAL S .000	NSPECTION	6620 0 MNT	0016 0 BRTZ	0	230,410		343,428		
DIST/ST-WIDE MAINTENANCE					05,000 05,000	1,047,000 1,797,000	886,000 1,636,000	1,172,000 1,172,000		· · · · · · · · · · · · · · · · · · · ·

.

. 4

•

.

03/20/01 03/19/01 TENTATIVE PLAN **PTC: TRANSIT**		FLORIDA DEPARTMENT OF TRANSPORTATION STATE TRANSPORTATION IMPROVEMENT PROGRAM BUDGETING DISTRICT 06 YEARS: 2002 THRU 2004 COUNTY: 87 DADE									
ITEM NO			OLD 1					•			
COUNTY			*******	****							
RDWY ID LENGTH FEDERAL AID NUME	BEG PT ER	END PT		E FUNI		2002	2003	2004	TCM PROJECT	5-YR PAGE REF	
2535151 MIAMI	BEACH		6810					1			
ELECTROWAVE OPER DADE			DEMONICE		<b>1</b>						
	.000	SERVICE	DEMONSTR 0								
A-FTAX-006			MSC	CM		600,000	0	0		ļ	
2535361 SOUTH	FL VANPOOL			0370		1				1	
PURCHASE VANS FC				0.3.10							
	PURCHASE		S/EQUIPN 0		0 0						
.000	.000	.000	MSC			500,000	300,000	0			
2535481 MIAMI- COMMUTER SERVS C	DADE COUNTY	2	6810	0392							
•••••••	COMMUTER										
	.000	.000	0	· CM	ס ס	750,000	0	•			
C-4042-254						1 730,000	• • • • • • • • • • • • • • • • • • •		 	! 	
4055481 MDTA/S											
FROM S.W. 112 AV DADE											
.000	.000	.000	Û	ļ	0 0						
A-FTAX-006			MSC	CM		11,868,131	0	0			
4101371 SO FLF	COMM SERVI	CES							1	1	
RIDESHARE MARKET									Į		
DADE .000	COMMUTER	TRANS.	ASSISTAL Û		o o						
			PLN	CM		0	500,000	0	ļ		
4105581 SOUTH	FL VANPOOL					1		 			
MARKETING MIAMI		ARD, PALM	BEACH								
DADE	COMMUTER	TRANS.	ASSISTA	NCE	• •						
.000	.000	.000	0 MSC		00		100,000	o			
										·	
2533131 MIAMI FTA SECTION 5303	DADE CO - N	NFÚ	681	0117							
DADE	PTO STUI				_						
. 000	.000	.000	0 PLN		0 0	794,225	0				
			PLN			/94,449	· · · · · · · · · · · · · · · · · · ·				

.

.

. . .

PAGE 56

03/20/01 FLORIDA DEPARTMENT OF TRANSPORTATION PAGE 30 STATE TRANSPORTATION IMPROVEMENT PROGRAM WPAPJ93(FF) 03/19/01 BUDGETING DISTRICT 06 YEARS: 2002 THRU 2004 TENTATIVE PLAN \*\*PTO: TRANSIT\*\* COUNTY: 87 DADE ITEM NO OLD ITEM \*\*\*\*\*\*\*\*\*\*\* DESCRIPTION \*\*\*\*\*\*\* \*\*\*\*\*\* COUNTY TYPE OF WORK RDWY ID LENGTH BEG PT END PT EXIST/IMPROVE/ADD FEDERAL AID NUMBER PHASE FUND 2002 2003 2004 TCM PROJECT 5-YR PAGE REF ------2535561 MIAMI-DADE CO - MPO 6810401 FTA SECTION 5303 DADE PTO STUDIES .000 .000 .000 Û. 0 0 PLN DU 0 796,006 0 4055571 MIAMI-DADE CO - MPO FTA SECTION 5303 DADE PTO STUDIES .000 .000 .000 0 0 0 PLN DU 0 0 796,006 ------2533121 MIAMI-DADE CO - MDTA 6810116 FTA SECTION 5307/5309 DADE PURCHASE VEHICLES/EQUIPMENT .000 .000 .000 0 0 0 MSC FTA 49,289,000 0 0 ---------2535571 MIAMI-DADE CO - MDTA 6810402 FTA SECTION 5307/5309 DADE CAPITAL FOR FIXED ROUTE .000 .000 .000 0 0 0 MSC FTA 0 53,891,000 0 4074641 MIAMI-DADE CO - MDTA FTA SECTION 5307/5309 DADE CAPITAL FOR FIXED ROUTE .000 .000 . 000 0 0 D MSC FTA 0 0 57,753,000 4105121 MDTA/S MIA DADE BSWY (BUS PURCHASE) DADE PURCHASE VEHICLES/EQUIPMENT .000 .000 .000 0 0 0 MSC FTA 1,000,000 0 0 -----4105741 MIAMI-DADE CO - MDTA BIKE RACKS ON BUSES DADE PURCHASE VEHICLES/EQUIPMENT .000 .000 .000 0 0 0 MSC SE 168,000 0 0 

19

. . .

03/20/01 03/19/01 Tentative plan **PTO: TRANSIT**				S	TATE TRA	NSPORTATION IN ING DISTRICT 00		SRAM Thru 2004		PAGE 31 WPAPJ93(FF)
ITEM NO ********** DESCRI COUNTY RDWY ID LENGTH FEDERAL AID NUMBER	TYPE OF W BEG PT			*** /IMPR	ROVE/ADD	2002	2003	2004	TCM PROJECT	5-YR PAGE REF
2535361 SOUTH FI PURCHASE VANS FOR DADE .000	L VANPOOL VAN LEASIN PURCHASE .000				• •	0	0	250,000		
4051331 MIAMI-DZ AGENCY (GUIDEWAY H DADE .000 A-FTAX-006	ADE TRANSIT BRIDGE INSP FIXED GUI .000	ECTION)	ROVEME 0 MSC	NTS XU	) 0	750,000	750,000	750,000		
4101371 SO FLA ( RIDESHARE MARKETI DADE .000	COMM SERVIC NG IN MIAMI COMMUTER .000	-DADE COU			) 0	0	0	550,000		
4105581 SOUTH FI MARKETING MIAMI-DJ DADE .000	L VANPOOL ADE, BROWAR COMMUTER .000				D 0	0	0	100,000		
DADE				182	355,368	65,819,356	56,337,006	60,199,006		

03/20/01 FLORIDA DEPARTMENT OF TRANSPORTATION PAGE 32 STATE TRANSPORTATION IMPROVEMENT PROGRAM 03/19/01 WPAPJ93(FF) BUDGETING DISTRICT 06 YEARS: 2002 THRU 2004 TENTATIVE PLAN \*\*PTO: TRANSIT\*\* COUNTY: 99 DIST/ST-WIDE ITEM NO OLD ITEM \*\*\*\*\*\*\* COUNTY TYPE OF WORK RDWY ID LENGTH BEG PT END PT EXIST/IMPROVE/ADD FEDERAL AID NUMBER PHASE FUND 2002 2003 2004 TCM PROJECT 5-YR PAGE REF ------2539161 DISTRICTWIDE-SECT 16 6819065 SECTION 5310 DIST/ST-WIDE PURCHASE VEHICLES/EQUIPMENT .000 .000 .000 0 0 0 MSC DU 523,200 0 0 4055551 VARIOUS NON-PROFIT SECTION 5310 . DIST/ST-WIDE PURCHASE VEHICLES/EQUIPMENT .000 .000 .000 0. 0 0 MSC DU 0 0 524,428 4069071 DISTRICTWIDE SECTION 5310 DIST/ST-WIDE PURCHASE VEHICLES/EQUIPMENT .000 .000 .000 0 0 0 MSC DU 0 524,428 0 ----------------DIST/ST-WIDE 1,572,056 523,200 524,428 524,428 TRANSIT 183,927,424 66,342,556 56,861,434 60,723,434

•

.

÷

03/20/01 03/19/01 Tentative plan **PTO: Intermodal**	STATE TRA BUDGETI		ROVEMENT PRÓGRAM YEARS: 2002 THRU 2004		PAGE 33 WPAPJ93(FF)
	=======	*****************			
ITEM NO	OLD ITEM				
************ DESCRIPTION ****************	*****				
COUNTY TYPE OF WORK RDWY ID LENGTH BEG PT END PT FEDERAL AID NUMBER	EXIST/IMPROVE/ADD PHASE FUND	2002	2003 2004	TCM PROJECT	5-YR PAGE REF
4084892 CITY OF HOMESTEAD URBAN TRANSIT VILLAGE					
DADE TRANSIT IMPROVEMEN	T				
.000 .000 .000	o o ol				
	MSC SE	250,000	o	0	1
DADE	250,000	250,000	0	0	

PAGE 60

03/20/01

	٤	STATE TR	ANSPORTATION IM ING DISTRICT 06	PROVEMENT PROG YEARS: 2002 T	RAM HRU 2004		PAGE 34 WPAPJ93(FF)
EXIS	**** T/IMPR	OVE/ADD	=======================================			TCM DDAIRCT	5-YR PAGE REF
o cst	см	0	0	5,000,000	0,		
******	5, =====	250,000		5,000,000 5,000,000 402,083,231	0 0 225,644,969		
	EXIS PHAS  X	OLD ITEM EXIST/IMPF PHASE FUND X 0 0 CST CM 5, 5,	STATE TR BUDGET STATE TR STATE TR STATE TR BUDGET STATE STATE STATE STATE TR STATE TR STATE TR STATE TR STATE TR STATE TR STATE TR STATE TR STATE TR STATE STATE STATE STATE STATE	STATE TRANSPORTATION IM BUDGETING DISTRICT 06 COUNTY: 99 DIS OLD ITEM PHASE FUND 2002 X 0 0 0 0 CST CM 0 5,000,000 0 5,250,000 250,000	STATE TRANSPORTATION IMPROVEMENT PROG BUDGETING DISTRICT 06 YEARS: 2002 T COUNTY: 99 DIST/ST-WIDE           OLD ITEM           EXIST/IMPROVE/ADD PHASE FUND           2002         2003           X         0         0         5,000,000           5,000,000         0         5,000,000           5,250,000         250,000         5,000,000	STATE TRANSPORTATION IMPROVEMENT PROGRAM BUDGETING DISTRICT 06 YEARS: 2002 THRU 2004 	BUDGETING DISTRICT 06 YEARS: 2002 THRU 2004         COUNTY: 99 DIST/ST-WIDE         OLD ITEM         EXIST/IMPROVE/ADD         PHASE FUND       2002       2003       2004       TCM PROJECT         X       0       0       5,000,000       0       0         5,000,000       0       5,000,000       0       0         5,250,000       250,000       5,000,000       0

٠

ì

# THIS PAGE INTENTIONALLY LEFT BLANK

\_\_\_\_\_

----





## THIS PAGE INTENTIONALLY LEFT BLANK

.

•

.

.





### DADE COUNTY METROPOLITAN PLANNING ORGANIZATION 2001/2005 TRANSPORTATION IMPROVEMENT PROGRAM SUMMARY (Dollar amounts in thousands)

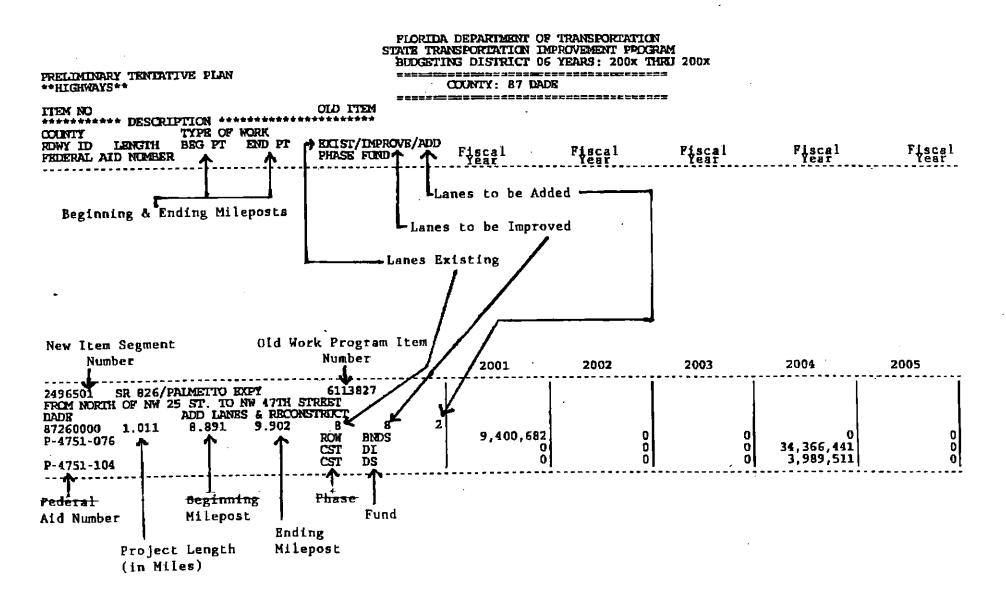
PROGRAM CATEGORIES		· ·	TENTATIV	5-YEAR			
	2001-2002	2002-2003	2003-2004	2004-2005	2005-2006	TOTALS	
State Highway Program (Primary)	686,124	427,374	239,681	1 <del>9</del> 9,233	338,702	1,891,114	34.9
Interstate	11,851	14,155	5,159	23,491	8,010	62,666	1.2
Turnpike	8,285	3,000	1,650	45,319	0	58,254	1.1
Miami-Dade Expressway Authority (MDX)	87,016	129,087	163,167	237,662	178,603	795,535	14.7
County Roads (Secondary)	20,250	18,445	15,645	14,405	11,645	80,390	1.5
Road Impact Fee	26,450	27,500	27,500	27,500	27,170	136,120	2.5
Local Option Gas Tax	17,000	17,000	17,000	17,000	17,000	85,000	1.6
Private Sector	26,276	0	0	0	0	26,276	0.5
Airport Development	202,163	188,189	611,244	266,615	233,886	1,502,097	27.7
Seaport Development	161,559	50,229	44,800	29,000	26,000	311,588	5.7
Multimodal Transit Improvements	70,516	63,863	72,274	72,149	72,853	351,655	6.5
Tri-County Commuter Rail (Accounted for in FDOT District 4)	(117,637)	(98,196)	(105,176)	(55,110)	(46,725)	422,844	· <u> </u>
Non-Motorized Component	5,385	2,098	2,921	6,356	4,928	21,688	0.4
Intelligent Transportation Systems	53,566	4,171	16,141	23,039	791	97,708	1.8
TOTALS	1,376,441	945,111	1,217,182	961,769	919,588	5,420,091	100



Part Two: 5-year project listing They to information elements in new state program format

# KEY TO INFORMATION ELEMENTS

# IN NEW STATE PROGRAM FORMAT



PAGE 68



Part Two: 5-year project listing Primary state highways and intermodal projects

# THIS PAGE INTENTIONALLY LEFT BLANK

.

•

•

# PAGE 71

#### TRANSPORTATION IMPROVEMENT PROGRAM FISCAL YEAR 2001/2002 to 2005/2006 PRIMARY STATE HIGHWAYS AND INTERMODAL PROJECTS

#### THE PRIMARY STATE HIGHWAY

AND INTERMODAL SYSTEM for Miami-Dade County can be subdivided into six major construction categories: Intermodal Projects; Highway Projects; Bridge; Safety/Operational Improvements; Resurfacing Improvements; Railroad Crossing and Signal Improvements.

This document contains additional new projects as well as increased support for those contained in previous TIPs. Individual projects often span several years to complete and are shown in detail in the project task description.

#### **MAJOR HIGHWAY PROJECTS**

This year's TIP lists many major projects for planning, preliminary engineering, right-of-way, and construction during the following five-year period.

A few, in particular, include:

#### Millions of Dollars

## **MAJOR INTERMODAL PROJECTS**

The Miami Intermodal Center (MIC) project has become major element of the entire intermodal transportation program of Miami-Dade County. As such, they will continue to have a preeminent position in the programming of future metropolitan transportation funds.

Funds in the TIP's five-year cycle include:

_M	illions of Dollars
MIC/MIA Connector People Mover	345.0
Miami Intermodal Center (MIC)	274.0
MIC/MIA Rental Car Hub Design/CST	209.0
MIC/LeJeune Road Interconector	68.0
MIC/MIA Interchange Access Improv.	22.0

SR-826 / Palmetto Expressway	441.8
SR-25 / Okeechobee Road	45.8
US-1 / Biscayne Boulevard	40.7
SR-823 / NW 57 Avenue	27.5
SR-934 / Hialeah Expressway	18.4
US-1 / South Dixie Highway	17.0
SR-860 / Miami Gardens Drive	14.6
SR-90 / SW 8 Street	11.6
SR A1A / Collins Avenue	6.3
SR-7 / NW 7 Avenue	5.0

#### SAFETY OPERATIONAL IMPROVEMENTS

The Safety Operational Improvements will provide for lighting, signalization, intersection improvements, overhead signs, guardrails, traffic attenuators, and various other safety-related improvements. The five-year program allocates \$15 million for preliminary engineering, right-of-way and construction.

#### RESURFACING

The Resurfacing Program allocates \$43 millions in the five years.

#### BRIDGE

The Bridge Program, over the next five years, totals \$53 millions for bridge repair or replacement.

#### **RAILROAD CROSSING IMPROVEMENTS**

Numerous countywide railroad crossings are programmed for improvement at a cost of \$2.1 million in the five-year program.

#### **INTERSTATE**

Projects programmed for preliminary engineering, right-of-way and construction during the five-year period consist of the following:

	Millions of Dollars
SR-9 / I-95	28.3
I-395	24.5

03/20/01 03/19/01 Tentative plan **Highways**		PAGE 1 WPAJP93(GG)					
	FUND	== TOTAL PROGRAM	2002	2003	2004	- 2005	2006
ADVANCE CONSTRUCTION (CM)	ACCM	8,000,000	8,000,000	0	0	0	0
ADVANCE CONST/\$150M (I)	ACI	198,349,728	500,001	33,997,937	73,929,590	2,318,400	87,603,800
ADVANCE CONSTRUCTION (NH)	ACNH	140,000	140,000	0	0	0	0
ADVANCE CONSTRUCTION (XA)	ACXA	9,488,078	9,488,078	0	0	0	0
ADVANCE CONSTRUCTION (XU)	ACXU	650,000	650,000	0	0	0	0
BOND - STATE	BNDS	12,120,000	12,120,000	0	0	0	0
STATE BRIDGE REPAIR & REHAB	BRRP	6,706,513	2,477,967	0	4,228,546	0	0
FED BRIDGE REPL - ON SYSTEM	BRT	63,416,621	4,964,500	550,000	0	57,902,121	0
FED BRIDGE REPL - OFF SYSTEM	BRTZ	2,778,315	0	0	300,000	2,478,315	0
COUNTY INCENTIVE GRANT PROGRAM	CIGP	6,426,000	6,426,000	0	0	0	0
CONGESTION MITIGATION - AQ	CM	59,506,000	2,940,000	6,680,000	14,432,000	16,784,000	18,670,000
DISTRICT DEDICATED REVENUE	DDR	145,258,616	37,912,486	13,161,687	20,178,493	28,920,104	45,085,846
ST S/W INTER/INTRASTATE HWY	DI	149,591,666	20,707,594	0	0	3,381,107	125,502,965
STATE IN-HOUSE PRODUCT SUPPORT	DIH	12,719,360	3,704,208	2,217,674	3,397,402	1,897,860	1,502,216
ADV ACQ OF INTRASTATE CORR.	DIRS	10,789,009	6,481,455	4,307,554			0
LOCAL FUNDS - PTO - BUDGETED	DL	1,549,500	0	1,549,500	0	0	0
STATE PRIMARY HIGHWAYS & PTO	DS	213,023,253	46,653,810	50,664,426	70,944,063	12,423,078	32,337,876
DADE EXPRESSWAY	DSB4	53,541,888	36,383,401	17,072,487	33,000	33,000	20,000
FDM-PORT OF MIAMI DODGE ISL BR	FD18	2,052,287	0	0	0		0
FEDERAL HIGH PRIORITY PROJECTS	FHPP	7,240,079	4,656,400	2,583,679	0	0	0
INTERSTATE MAINTENANCE	IM	5,906,333		0	1,500,000	0	0
LOCAL FUNDS	LF	399,996,842	351,714,842	0	0	24,141,000	24,141,000
MIN. GUARANTEE - BRIDGE SUPPL	MGBP	2,100,000	0	2,100,000	0	0	0

.

.

03/20/01 03/19/01 TENTATIVE PLAN **HIGHWAYS**	FLORIDA DEPARTMENT OF TRANSPORTATION STATE TRANSPORTATION IMPROVEMENT PROGRAM FISCAL YEARS: 2002 THRU 2006 							
	FUND	TOTAL PROGRAM	2002	2003	2004	2005	2006	
PRINCIPLE ARTERIALS	NH	105,836,965	21,158,464	13,450,625	34,628,000	36,599,876	0	
REIMBURSABLE BRP FUNDS	RBRP	310,500	310,500	0	0	0	0	
STP, ENHANCEMENT	SE	8,531,022	2,100,000	0	0	4,431,022	2,000,000	
STP, HAZARD ELIMINATION	SH	789,335	735,685	53,450	0	0	0	
STATE INFRASTRUCTURE BANK	SIB1	25,000,000	0	25,000,000	0	0	0	
STP, RR HAZARD ELIMINATION	SR	494,050	494,050	0	0	0	0	
STP, SAFETY	SS	11,757,447	2,902,689	5,293,561	2,714,675	846,522	0	
TRANS INFRAST FIN & INNOV ACT	TIFI	285,008,798	61,974,265	223,034,533	0	0	0	
ANY AREA	XA	24,078,482	9,567,136	11,352,357	553,187	2,605,802	0	
AREAS > 200K POPULATION	xu	104,506,277	36,242,965	25, 592, 387	15,177,128	22,208,782	5,285,015	
HIGHWAYS		1,937,662,964	695,813,029	438,661,857	242,016,084	219,023,276	342,148,718	

03/20/01 03/19/01 TENTATIVE PLAN **TRANSPORTATION PLANNING**		FLORIDA DEPARTMENT OF TRANSPORTATION STATE TRANSPORTATION IMPROVEMENT PROGRAM FISCAL YEARS: 2002 THRU 2006 COUNTY: 87 DADE								
	FUND	TOTAL PROGRAM	2002	2003	2004	2005	2006			
UNRESTRICTED STATE PRIMARY	D	587,000	75,000	75,000	139,000	144,000	154,000			
LOCAL FUNDS	LF	1,079,364	254,902	259,654	272,287	144,749	147,772			
LOCAL FUND - FOR MATCHING F/A	LFF	415,000	83,000	83,000	B3,000	83,000	83,000			
AREAS > 200K POPULATION	xu	4,400,000	1,000,000	1,000,000	800,000	800,000	B00,000			
PLANNING		6,481,364	1,412,902	1,417,654	1,294,287	1,171,749	1,184,772			

-

03/20/01 03/19/01 Tentative plan	FLORIDA DEPARTMENT OF TRANSPORTATION State transportation improvement program FISCAL YEARS: 2002 THRU 2006									
**MAINTENANCE**										
	FUND	TOTAL PROGRAM	2002	2003	2004	2005	2006			
CONGESTION MITIGATION - AQ	СМ	1,500,000	750,000	750,000	0	0	0			
DISTRICT DEDICATED REVENUE	DDR	8,142,900	0	701,100	1,530,900	2,530,900	3,380,000			
MAINTENANCE		9,642,900	750,000	1,451,100	1,530,900	2,530,900	3,380,000			

.

•

,

.

03/20/01 03/19/01 TENTATIVE PLAN **PTO: AVIATION**	FLORIDA DEPARTMENT OF TRANSPORTATION STATE TRANSPORTATION IMPROVEMENT PROGRAM FISCAL YEARS: 2002 THRU 2006 COUNTY: 87 DADE							
	FUND	TOTAL PROGRAM	2002	2003	2004	2005	2006	
DISTRICT DEDICATED REVENUE	DDR	27,958,000	0	10,158,000	11,400,000	6,400,000	0	
STATE PRIMARY HIGHWAYS & PTO	DS	43,392,000	13,950,000	5,442,000	0	8,600,000	15,400,000	
FEDERAL AVIATION ADMIN	FAA	74,300,000	34,300,000	18,000,000	0	22,000,000	0	
LOCAL FUNDS	LF	71,350,000	13,950,000	15,600,000	11,400,000	15,000,000	15,400,000	
AVIATION		217,000,000	62,200,000	49,200,000	22,800,000	52,000,000	30,800,000	

the second se

.

PAGE 77

1

03/20/01		STA	RIDA DEPARTMENT O TE TRANSPORTATION FISCAL YEARS: 200	IMPROVEMENT PRO			PAGE 6 #PAJP93 (GG)
TENTATIVE PLAN **PTO: RAIL**		===:	OUNTY: 87 DADE				
	FUND	TOTAL PROGRAM	2002	2003	2004	2005	2006
TRANSPORTATION OUTREACH PGM	TOP	2,680,000	2,680,000	0	0	0	0
RAIL		2,680,000	2,680,000	0	0	0	0

•

٠

,

03/20/01 03/19/01 TENTATIVE PLAN **PTO: TRANSIT**		ST#		T OF TRANSPORTA ION IMPROVEMENT 2002 THRU 2006			PAGE 7 WPAJP93(GG)
	FUND	TOTAL PROGRAM	2002	2003	2004	2005	2006
COUNTY INCENTIVE GRANT PROGRAM	CIGP	1,000,000	1,000,000	0	0	0	0
CONGESTION MITIGATION - AQ	СМ	14,718,131	13,818,131	900,000	0	0	0
DISTRICT DEDICATED REVENUE	DDR	28,749,516	4,292,688	16,410,805	5,796,023	2,250,000	0
STATE PRIMARY HIGHWAYS & PTO	DS	58,024,119	13,700,400	749,501	11,217,734	14,763,757	17,592,727
STATE PRIMARY/FEDERAL REIMB	DU	3,978,249	794,225	796,006	796,006	796,006	796,006
FEDERAL TRANSIT ADMINISTRATION	FTA	280,354,134	50,289,000	53,891,000	57,753,000	61,880,000	56,541,134
LOCAL FUNDS	LF	121,323,254	22,007,422	22,010,306	22,413,758	22,413,758	32,478,010
STP, ENHANCEMENT	SE	168,000	168,000	0	0	0	0
TRANSPORTATION OUTREACH PGM	тор	480,000	480,000	0	0	0	0
AREAS > 200K POPULATION	ΧU	5,950,000	750,000	750,000	1,650,000	1,700,000	1,100,000
TRANSIT		514,745,403	107,299,866	95,507,618	99,626,521	103,803,521	108,507,877

.

PAGE 79

03/20/01 03/19/01 Tentative plan		STATI F	E TRANSPORTATIC ISCAL YEARS: 20	-	ROGRAM		PAGE 14 WPAJP93(GG)
**PTO: RAIL**		COL	JNTY: 99 DIST/S				
	FUND	TOTAL PROGRAM	2002	2003	2004	2005	2006
UNRESTRICTED STATE PRIMARY	D	560,000	100,000	120,000	130,000	130,000	80,000
RAIL		560,000	100,000	120,000	130,000	130,000	80,000

-

•

PAGE 86

.

03/20/01	FLORIDA DEPARTMENT OF TRANSPORTATION STATE TRANSPORTATION IMPROVEMENT PROGRAM FISCAL YEARS: 2002 THRU 2006									
TENTATIVE PLAN **PTO: SEAPORT**		COU	NTY: 99 DIST/S	T-WIDE						
	FUND	TOTAL PROGRAM	2002	2003	2004	2005	2006			
UNRESTRICTED STATE PRIMARY	D	435,000	65,000	90,000	110,000	110,000	60,000			
SEAPORT		435,000	65,000	90,000	110,000	110,000	60,000			

.

**`** 

•

.

03/20/01				OF TRANSPORTAT			PAGE 16 WPAJP93(GG)
03/19/01 Tentative plan		===:			====		
**PTO: TRANSIT**		C	OUNTY: 99 DIST/	ST-WIDE			
	FUND	TOTAL PROGRAM	2002	2003	2004	2005	2006
UNRESTRICTED STATE PRIMARY	D	3,052,000	606,000	606,000	630,000	630,000	580,000
STATE PRIMARY HIGHWAYS & PTO	DS	1,692,966	511,825	534,479	215,554	215,554	215,554
STATE PRIMARY/FEDERAL REIMB	טם	2,620,912	523,200	524,428	524,428	524,428	524,428
LOCAL FUNDS	LF	942,966	361,825	384,479	65,554	65,554	65,554
TRANSIT		8,308,844	2,002,850	2,049,386	1,435,536	1,435,536	1,385,536

-

03/20/01 03/19/01		STATI		OF TRANSPORTAT ON IMPROVEMENT 002 THRU 2006			PAGE 17 WPAJP93(GG)
TENTATIVE PLAN **PTO: INTERMODAL**		COL	JNTY: 99 DIST/	ST-WIDE			
	FUND	TOTAL PROGRAM	2002	2003	2004	2005	2006
CONGESTION MITIGATION - AQ	СМ	5,000,000	0	5,000,000	0	0	0
STATE PRIMARY HIGHWAYS & PTO	DS	8,459,258	0	1,272,817	2,573,709	1,725,979	2,886,753
INTERMODAL		13,459,258	0	6,272,817	2,573,709	1,725,979	2,886,753

.

.

.

:

.

•

03/20/01 03/19/01 TENTATIVE PLAN			ATE TRANSPORTAT	T OF TRANSPORTA ION IMPROVEMENT 2002 THRU 2006			PAGE 18 WPAJP93(GG)
**MISCELLANEOUS**			COUNTY: 99 DIST	/ST-WIDE			
	FUND	TOTAL PROGRAM	2002	2003	2004	2005	2006
STATE PRIMARY HIGHWAYS & PTO	DS	600,000	0	0	0	300,000	300,000
MISCELLANEOUS		600,000	0	0	0	300,000	300,000
GRAND TOTAL	******	3,182,106,123	961,686,054	664,106,045	454,580,350	511,419,266	590,314,408

•

.

-

03/20/01 03/19/01 TENTATIVE PLAN **HIGHWAYS**				ŝ	STATE TR BUDGET	ANSPORTATION ING DISTRICT	1MP 06 ====	TRANSPORTATION PROVEMENT PROGR YEARS: 2002 TH	AM RU 2006		PAGE 1 WPAPJ93(JJ)
ITEM NO ********** DESCRI COUNTY	PTION ***** TYPE OF WO		OLD :		=====			28-62828282	Ξ		
RDWY ID LENGTH FEDERAL AID NUMBER	BEG PT EI	ND PT		I/IMPS E FUNI	ROVE/ADD	2002		2003	2004	2005	2006
4105781 CITY OF RIVERWALK EXTENSIO DADE .000	MIAMI PN	.000	0 CST	SE	) 0		0	0	0	1,000,000	0
	HWY - ENHANC) .000	EMENT .000	0 CST	SE (	) 0		0	0	0	0	1,000,000
	BIKE PATH	MPROVEME		3260 SE	) 0		0	0	0	1,531,022	0
NORTH BEACH CORRIE DADE	MIAMI BEACH OR BIKE PATH .000	. 000	0 CST	SE	) 0		0	o	0	900,000	0
4105821 CITY OF VENETIAN CAUSEWAY DADE .000	MIAMI BEACH HWY-ENHANCI .000	EMENT .000	0 CST	SE (	) 0		0	o	0	0	1,000,000
2512831 CITY OF SIDEWALKS (VARIOUS DADE .000		.000	612: 0 CST	3292 ( SE	) 0	1,200,0	00	0			0
4055811 CITY OF BEACH, FLORIDA HIG DADE .000	H PRIORITY	PROJECTS		FHP	-		0	482,155		·	

-

03/20/01 03/19/01 TENTATIVE PLAN **HIGHWAYS**				FLORIDA DEPARTMENT OF TRANSPORTATION STATE TRANSPORTATION IMPROVEMENT PROGRAM BUDGETING DISTRICT 06 YEARS: 2002 THRU 2006 COUNTY: 87 DADE							
ITEM NO ************ DES COUNTY RDWY ID LENGT FEDERAL AID NUM	TYPE OF W TH BEG PT IBER	NORK		ITEM		2002 .	2003	2004	2005	2006	
4058981 CMAQ FOR FUTURE PROJ DADE .00	RESERVE VECTS FUNDING #	ACTION .000	0 CST	0 СМ	0	o	0	0	16, 784, 000		
4090262 CO/WI INSTALLATION (N DADE .00	GUARDRAII	. 000	0 CST CST	0 . DIH DS	o	31,050 186,300	, 0 0	0	0		
4090263 CO/WI INSTALLATION (N DADE .00	GUARDRAIL	.000	0 CST CST	0 DIH DS	0	00	32,070 213,800	0	0		
4090264 CO/WI INSTALLATION (N DADE .00	GUARDRAIL	.000	0 CST CST	0 DIH DS	0	0	0 0	27,970 220,800	0		
4090265 CO/WI INSTALLATION (N DADE .00	GUARDRAIL	.000	0 CST CST	0 DIH DS	0	0	0	0	32,758 228,200		
4090266 CO/WI INSTALLATION (N DADE .00	ORTH) GUARDRAIL	.000	0 CST CST	0 DIH DS	o	0 0	0	0 0	0 0	3 2 3	

03/20/01 03/19/01 TENTATIVE PLAN **HIGHWAYS**	S	TATE TRAN BUDGETIN ======== C	DEPARTMENT OF 1 SPORTATION IMPE G DISTRICT 06 Y	ROVEMENT PROGRA (EARS: 2002 TH)	AM RU 2006 =		PAGE 3 WPAPJ93(JJ)
ITEM NO ************ DESCRIPTION **************** COUNTY TYPE OF WORK RDWY ID LENGTH BEG PT END PT FEDERAL AID NUMBER	OLD ITEM ********** EXIST/IMPR PHASE FUND	OVE/ADD	2002		2004	2005	2006
055831 COLLINS CANL/DADE BV ROM PURDY AVE. TO 23RD STREET DADE MISCELLANEOUS STRUE .000 .000 .000			o	1,426,000	0	0	0
4055741 COUNTYWDE (MAINTENANCE & OPERATNS) DADE TRAFFIC SIGNALS .000 .000 .000	0 0 MSC DDR MSC DS	o	000	251,993 0	809,783 0	1,134,514	0 1,203,770
2498231 COUNTYWIDE ADVANCED R/W ACQUISITION DADE CORRIDOR IMPROVEME .000 .000 .000	6114000 NT 0 0 ROW DDR	0	0	2,684,364	884,955	2,355,429	0
055871 COUNTYWIDE TRAFFIC SIGNAL UPGRADE (ATMS) DADE TRAFFIC SIGNAL UPD .000 .000 .000	ATE 0 0 CST CM	o	o	6,600,000	14,432,000	o	0
A056381 COUNTYWIDE TRAFFIC SIGNAL UPGRADE (IMPLEMENT PH. DADE TRAFFIC SIGNAL UPD .000 .000 .000	ATE	-	8,000,000	0	0	o	0
A056631 COUNTYWIDE REGIONAL TRAVELER INFORMATION DADE ITS INFORMATION SY .000 .000 .000 2-4042-256	STEM 0 0 PE CM PE LF	_	500,000 1,072,842	0	0	0.0	0 0

•

03/20/01 03/19/01 TENTATIVE PLAN **HIGHWAYS**			S	TATE TRAN BUDGETIN ======= C	DEPARTMENT OF ISPORTATION IMP IG DISTRICT 06 COUNTY: 87 DADE	PROVEMENT PROG YEARS: 2002 T	RAM HRU 2006 ==		PAGE 4 WPAPJ93(JJ)
COUNTY RDWY ID LENGT FEDERAL AID NUM	3ER	PT EXIS	* * * *	OVE/ADD	2002	2003	2004	2005	2006
4083002 COUNT STRIPING - PHAS DADE .00	WIDE E A SIGNING/PAVEM	ENT MARKIN 00 0 CST CST	GS 0 DIH DS	0	29,031 175,950	0 0	0 0	0	0
4083003 COUNT STRIPING PHASE DADE .00	A SIGNING/PAVEM	ENT MARKIN 00 0 CST CST	GS 0 DIH DS	0	00	29,985 213,800	000	0 0	00
4083004 COUNT STRIPING - PHAS DADE .00	E A SIGNING/PAVEM	ENT MARKIN 00 0 CST CST	GS 0 DIH DS	0	0	0 0	31,022 165,600	0 0	0 0
4083005 COUNT STRIPING - PHAS DADE .00	E A SIGNING/PAVEM	ENT MARKIN 00 0 CST CST	GS 0 DIH DS	o	0 0	0 0	0	31,948 268,135	0 0
4083006 COUNT STRIPING - PHAS DADE .00	E A SIGNING/PAVEM	ENT MARKIN 00 0 CST CST	GS 0 DIH DS	0	0	000	0	0 0	33,012 235,800
4090282 COUNT DADE .00	SIGNING/PAVEM	ENT MARKIN 00 0 CST CST	GS DIH DS	O	26,351 134,550	0	0 0	0 0	000

.

.

0 .000 YWIDE	WORK END PT /PAVEMENT .000	EXIS PHAS MARKIN 0 CST CST	T/IMPRO E FUND GS DIH DS		2002	2003 16,035 160,350	= 2004 0 0	2005	2006
H BEG PT BER YWIDE 0 .000 YWIDE SIGNING 0 .000	END PT	PHAS MARKIN 0 CST CST MARKIN	E FUND GS DIH DS		0	16,035	0	0	2006
YWIDE SIGNING 0.000 YWIDE SIGNING 0.000	/ PAVEMENT . 000	MARKIN O CST CST MARKIN	GS DIH DS	0					
0.000 YWIDE SIGNING 0.000	.000	0 CST CST MARKIN	0 DIH DS	0					
YWIDE SIGNING 0.000	PAVEMENT	CST MARKIN	DS						
YWIDE SIGNING 0.000	PAVEMENT	MARKIN						0	
0 .000			GS			1			•••
		CST CST		0	0	0	16,560 149,040	0	
YWIDE				·····			 		
0 .000	PAVEMENT			0	0	0	0 0	17,115 204,239	
YWIDE					 I	 	 	 	
0 .000	.000			0	0	0	0	0 0	17 176
0 .000	.000	E 0 CST CST	0 DIH DS	o	15,525 175,950	0	0	0	
YWIDE ASPHA	LT						 		
		E O CST CST	0 DIH DS	0	0	21,380 213,800	- 0	0 0	
	0 .000 YWIDE SIGNING 0 .000 YWIDE ASPHA 0 .000 YWIDE ASPHA MILL AN	0 .000 .000 YWIDE SIGNING/PAVEMENT 0 .000 .000 YWIDE ASPHALT MILL AND RESURFAC 0 .000 .000 YWIDE ASPHALT MILL AND RESURFAC	0 .000 .000 0 CST CST CST YWIDE SIGNING/PAVEMENT MARKIN 0 .000 .000 0 CST CST YWIDE ASPHALT MILL AND RESURFACE 0 .000 .000 0 CST YWIDE ASPHALT MILL AND RESURFACE 0 .000 .000 0 CST	0 .000 .000 0 0 CST DIH CST DS YWIDE SIGNING/PAVEMENT MARKINGS 0 .000 .000 0 0 CST DIH CST DS YWIDE ASPHALT MILL AND RESURFACE 0 .000 .000 0 0 CST DIH CST DS YWIDE ASPHALT MILL AND RESURFACE 0 .000 .000 0 0 CST DIH	0 .000 .000 0 0 0 CST DIH CST DS YWIDE SIGNING/PAVEMENT MARKINGS 0 .000 .000 0 0 CST DIH CST DS YWIDE ASPHALT MILL AND RESURFACE 0 .000 .000 0 0 CST DIH MILL AND RESURFACE 0 .000 .000 0 0 CST DIH	0 .000 .000 0 0 0 0 CST DIH CST DS 0 YWIDE SIGNING/PAVEMENT MARKINGS 0 .000 .000 0 0 0 CST DIH CST DS 0 YWIDE ASPHALT MILL AND RESURFACE 0 .000 .000 0 0 0 CST DIH MILL AND RESURFACE 0 .000 .000 0 0 0 CST DIH MILL AND RESURFACE 0 .000 .000 0 0 0 CST DIH 0 CST DIH 0 0 0 0 0 0 0 0 0 0 0 0 0	0 .000 .000 0 0 0 0 CST DIH CST DS 0 0 0 YWIDE SIGNING/PAVEMENT MARKINGS 0 .000 .000 0 0 0 CST DIH MILL AND RESURFACE 0 .000 .000 0 0 0 CST DIH 0 21,380	0 .000 .000 0 0 0 0 0 0 0 0 0 0 0 0 0 0	0 .000 .000 0 0 0 0 0 0 0 0 0 0 0 0 0 0

1

·

.

:

1

03/20/01 03/19/01						ATE TRAN	SPORTATION IM	TRANSPORTATIC PROVEMENT PROG	GRAM		PAGE 6 WPAPJ93(JJ)	
TENTATIVE **HIGHWAY					BUDGETING DISTRICT 06 YEARS: 2002 THRU 2006							
COUNTY RDWY ID	*** DESCRI LENGTH AID NUMBER	TYPE OF V BEG PT	VORK END PT	EXIST	***	VE/ADD	2002	2003	2004	2005	2006	
4090334 INSTALLAT DADE		DE ASPHALT MILL AND .000	RESURFACE	0 CST CST	0 DIH DS	o	·	0	21,909 165,600	0 0	0 0	
4090335 INSTALLAT DADE		DE ASPHALI MILL AND .000	RESURFACE	0 CST CST	0 DIH DS	0	0	0 0	0	37,174 256,725	0 0	
4090336 INSTALLAT DADE	FION	DE ASPHALI MILL AND .000	RESURFACE	0 CST CST	0 DIH DS	0	0	0 0	0 0	0,0	33,849 235,800	
4090302 INSTALL DADE	COUNTYWI	DE CONCRET SIDEWALK .000	.000	, 0 CST CST	0 DIH DS	0	10,350 103,500	0 0	0	0 0	0 0	
4090303 INSTALL DADE	COUNTYWI	DE CONCRET SIDEWALK .000	те . 000	0 CST CST	0 DIH DS	o	0	10,690 106,900	0	000	000	
4090304	COUNTYWI	DE CONCRET	Έ			]						
DADE	.000	SIDEWALK .000	.000	0 CST CST	0 DIH DS	o	· 0	0	11,040 110,400	000	0 0	

٠

03/20/01 03/19/01 TENTATIVE PI **HIGHWAYS**					FLORIDA DEPARTMENT OF TRANSPORTATION STATE TRANSPORTATION IMPROVEMENT PROGRAM BUDGETING DISTRICT 06 YEARS: 2002 THRU 2006 							
ITEM NO				OLD 1	TEM				= =			
*******	DESCRIE			******								
FEDERAL AID	ENGTH NUMBER	TYPE OF BEG PT			/IMPRO E FUND	OVE/ADD	2002 ·	2003	2004	2005	2006	
		SIDEWALK		0 CST CST	0 DIH DS	0	00	0	0	11,410 114,100		
4090306 CC	DUNTYWIE	DE CONCRE	TE			· · · · · · · · · · · · · · · · · · ·	· · · · · · · · · · · · · · · · · · ·	·				
INSTALL DADE	.000	SIDEWALK .000	.000	0 CST CST	. 0 DIH DS	0	0 0	. 0 0	0 0	0	11,790 117,900	
		E FENCE										
INSTALLATION DADE		1) HWY-ENHA .000	NCEMENT	0 CST CST	0 DIH DS	o	20,700 144,900	0 0	0 0	0	0	
4090313 CC INSTALLATION		E FENCE										
DADE		HWY-ENHA .000	NCEMENT .000	0 CST CST	0 DIH DS	o	0	21,380 160,350	0 0	0	0	
INSTALLATION	NORTH						·					
DADE	.000	HWY-ENHA .000	NCEMENT .000	0 CST CST	0 DIH DS	0	0	0	26,425 149,040		0	
4090315 CC INSTALLATION DADE	NORTH	E FENCE I) HWY-ENHA	NOPMENT									
DADE		HWY-ENHA .000	.000	0 CST CST	0 DIH DS	0	0 0	0	0 0	36,415 205,380		

03/20/01 03/19/01 TENTATIVE PLAN **HIGHWAYS**	FLOR STATE BUDGI	PAGE 8 WPAPJ93(JJ)				
ITEM NO *********** DESCRIPTION *********** COUNTY TYPE OF WORK RDWY ID LENGTH BEG PT END PT FEDERAL AID NUMBER	OLD ITEM	2002	2003	2004	2005	2006
4090316 COUNTYWIDE FENCE INSTALLATION (NORTH) DADE HWY-ENHANCEMENT .000 .000 .000	0 0 CST DIH CST DS	0 0 0	000	0,0	000	24,122 176,850
4090272 COUNTYWIDE GUARDRAIL INSTALLATION (SOUTH) DADE GUARDRAIL .000 .000 .000	0 0 CST DIH CST DS	0 20,700 175,950	00	000	0.0	0
4090273 COUNTYWIDE GUARDRAIL INSTALLATION (SOUTH) DADE GUARDRAIL .000 .000 .000	0 0 CST DIH CST DS	0 0 0	21,380 213,800	0	0	0
4090274 COUNTYWIDE GUARDRAIL INSTALLATION (SOUTH) DADE GUARDRAIL .000 .000 .000	0 0 CST DIH CST DS	0 0	00	21,909 165,600	0 0	0
4090275 COUNTYWIDE GUARDRAIL INSTALLATION (SOUTH) DADE GUARDRAIL .000 .000 .000	0 0 CST DIH CST DS	0 0	0	0	37,174 256,725	0
4090276 COUNTYWIDE GUARDRAIL INSTALLATION (SOUTH) DADE GUARDRAIL .000 .000 .000	0 0 CST DIH CST DS	0 0	0	0	0	33,849 235,800

•

03/20/01 03/19/01 Tentative plan **Highways**				FLORIDA DEPARTMENT OF TRANSPORTATION STATE TRANSPORTATION IMPROVEMENT PROGRAM BUDGETING DISTRICT 06 YEARS: 2002 THRU 2006 TETETETETETETETETETETETETETETETETETETE						
ITEM NO ************ DESC	CRIPTION ****	*****	OLD					==		
COUNTY RDWY ID LENGTH FEDERAL AID NUME	BER	ORK END PT		F/IMPRC E FUND	VE/ADD	2002	2003	2004	2005	2006
	WIDE LANDSCA		0 CST CST	0 DIH DS	o	31,050 139,725	0 0	0 0	0 0	000
4090323 COUNTY & MAINTENANCE DADE .000	LANDSCAPI		0 CST CST	0 DIH DS	0	0 0	32,070 251,215	0	0	00
4090324 COUNTY & MAINTENANCE DADE .000	WIDE LANDSCA LANDSCAPIN .000		0 CST CST	0 DIH DS	o	0 0	000	33,120 199,200		0
4090325 COUNTY AND MAINTENANCE DADE .000	WIDE LANDSCAU LANDSCAPIN .000		0 CST CST	0 DIH DS	0	0	0 0	0 0	34,230 268,135	0
4090326 COUNTY AND MAINTENANCE DADE .000	WIDE LANDSCAN LANDSCAPIN .000		0 CST CST	0 DIH DS	0	0	o o	0 0	0	23,580 277,065
2498191 COUNTY ST100% CST-DDR F DADE .000	FUNDING AC		6113 0 CST	0 DDR	0	195,000	147,907	776,000	88,469	25,561,776

•

03/20/01 03/19/01 Tentative plan **Highways**		STATE TRAN BUDGETIN	DEPARTMENT OF ISPORTATION IMP IG DISTRICT 06	ROVEMENT PROGRA YEARS: 2002 TH	RU 2006		PAGE 10 WPAPJ93(JJ)
ITEM NO *********** DESCRIPTION ************************************	OLD ITEM				-		
RDWY ID LENGTH BEG PT END PT FEDERAL AID NUMBER	EXIST/IMP PHASE FUN		2002	2003	2004	2005	2006
2498201 COUNTYWIDE S.A.'S ST100% RESURF-DDR \$ S.A. APPR #086797 DADE RESURFACING .000 .000 .000		o o	309,400	9,001	942,000	1,244,400	367,000
2498211 COUNTYWIDE S.A.'S PE CONS/CST/CEI DDR\$ APPR #088849/088 DADE FUNDING ACTION .000 .000 .000			209,000	167,808, 600,000	1,176,452	423,400 3,246,506	0
2498221 COUNTYWIDE S.A.'S R/W OPS & CONSLT-DDR APPR #088779 DADE FUNDING ACTION .000,000.000	6113999 0 ROW DDR	o o	841,535	613,000	1,086,000	1,153,000	0
4094991 COUNTYWIDE/MIA-DADE R/R XING UPGRADE DADE RAILROAD CROSSING .000 .000 .000	0 RRU DS	0 0	0	450,000	450,000	450,000	450,000
2497261 DISTRICTWIDE TRAFFIC CONSUSLTANT DADE TRANSPORTATION STA .000 .000 .000		0 0	0	3,000 75,000	0	0 75,000	0
2500841 DISTRICTWIDE TRAFFIC OPS STUDY DADE PRELIMINARY ENGINE .000 .000 .000		D O	000	6,000 280,000	0	0 300,000	000

· · · · · ·

.

.

•

•

03/20/01 FLORIDA DEPARTMENT OF TRANSPORTATION PAGE 11 STATE TRANSPORTATION IMPROVEMENT PROGRAM WPAPJ93(JJ) 03/19/01 BUDGETING DISTRICT 06 YEARS: 2002 THRU 2006 TENTATIVE PLAN \*\*HIGHWAYS\*\* COUNTY: 87 DADE ITEM NO OLD ITEM \*\*\*\*\*\*\*\*\*\*\* DESCRIPTION \*\*\*\*\*\*\*\* \*\*\*\*\*\*\* COUNTY TYPE OF WORK RDWY ID LENGTH BEG PT END PT EXIST/IMPROVE/ADD FEDERAL AID NUMBER PHASE FUND 2002 2003 2004 2005 2006 - - - - - - - - - -2500931 DISTRICTWIDE 6114270 TRAFFIC CONSULTANT DADE TRANSPORTATION STATISTICS .000 .000 .000 0 0 0 PE DIH 0 20,000 0 0 PE DS 0 250,000 0 250,000 0 -----2501151 ITS 6114292 TECHNICAL CONSULTANT DADE TECHNICAL ASSISTANCE .000 .000 .000 0 0 0 PE DIH 10,000 10,000 10,000 10,000 10,000 PE DS 75,000 150,000 150,000 0 150,000 ------ - - - -----2501141 ITS - MIAMI-DADE CO. 6114291 PUBLIC INVOLVEMENT CONSULTANT DADE ITS INFORMATION SYSTEM 87099000 2.000 .000 2.000 0 0 n CST DIH 10,000 10,000 10,000 10,000 11,790 CST DS 150,000 150,000 165,600 0 0 ----. . . . . 4101731 ITS PERSONNEL SUPPRT DADE TECHNICAL ASSISTANCE .000 .000 .000 0 0 0 MSC DS 625,000 625,000 625,000 625,000 625,000 2512811 LUMMUS PARK RIVERWLK 6123290 FROM SR 9A/I-95 TO NW 4TH STREET DADE BIKE PATH .000 .000 .000 0 0 n CST SE 900,000 0 0 0 0 4105801 MIAMI CIRCLE DADE RIGHT OF WAY ACOUISITION .000 .000 .000 0 0 n ROW SE 0 0 0 1,000,000 0

03/20/01 FLORIDA DEPARTMENT OF TRANSPORTATION PAGE 12 STATE TRANSPORTATION IMPROVEMENT PROGRAM WPAPJ93(JJ) 03/19/01 BUDGETING DISTRICT 06 YEARS: 2002 THRU 2006 TENTATIVE PLAN \*\*HIGHWAYS\*\* COUNTY: 87 DADE ITEM NO OLD ITEM \*\*\*\*\*\*\*\*\*\* DESCRIPTION \*\*\*\*\*\*\*\*\*\* \*\*\*\*\*\*\*\* COUNTY TYPE OF WORK RDWY ID LENGTH BEG PT END PT EXIST/IMPROVE/ADD 2002 FEDERAL AID NUMBER PHASE FUND 2003 2004 2005 2006 -----2496431 MIAMI INTERMODAL CTR 6113820 (MIC) MANAGEMENT CONSULTANT DADE PRELIMINARY ENGINEERING 87099000 2.000 .000 2.000 0 0 0 ΡE DDR 780.000 22,000 1,525,000 0 ۵ PE DIH 78,000 0 0 n 0 ΡE DS 2,720,000 1,975,000 3,478,000 3,500,000 0 ROW BNDS 120,000 0 0 0 0 ----------\_ \_ \_ \_ \_ \_ \_ \_ 2499372 MIAMI INTERMODAL CTR (MIC) TERMINAL ACCESS ROADWAYS DADE ACCESS IMPROVEMENT .000 .000 .000 0 - ft Û ΡE DIH 230,000 0 0 0 0 CST DIH 0 10,000 0 0 0 CST TIFI 0 14,990,000 0 0 0 2499373 MIAMI INTERMODAL CTR (MIC) RENTAL CAR HUB DESIGN & CONSTRUCTION DADE ACCESS IMPROVEMENT .000 .000 .000 0 0 0  $\mathbf{PE}$ TIFI 12,836,000 0 0 0 CST DIH 53,450 0 0 0 0 TIFI CST 0 143,169,032 0 0 0 - - - - - - - - - -2501411 MIAMI INTERMODAL CTR 6114318 (MIC) SR953/NW 42 AVE. AT SR 25/OKEECHOBEE ROAD DADE INTERSECTION (MAJOR) 87281000 11.735 .000 11.735 0 0 0 CST DIH 149,401 0 0 0 0 CST DS 0 12,345,048 0 0 0 CST XU 0 228,800 0 0 0 . . . . . . . . . . 2502311 MIAMI INTERMODAL CTR 6114408 (INTERIM ROADWAYS-NW 25ST NW 39 AVE, NW 37 AVE) MIC DADE ACCESS IMPROVEMENT .000 .000 .000 0 0 0 INC XU 180,000 0 0 0 0

03/20/01 03/19/01 TENTATIVE PLAN **HIGHWAYS**	STATE TR BUDGET ======	A DEPARTMENT OF ANSPORTATION IM ING DISTRICT 06 COUNTY: 87 DAD	PROVEMENT PROGR YEARS: 2002 TH ====================================	RAM IRU 2006 ==		PAGE 13 WPAPJ93(JJ)
ITEM NO ********** DESCRIPTION *********** COUNTY TYPE OF WORK RDWY ID LENGTH BEG PT END PT FEDERAL AID NUMBER	EXIST/IMPROVE/ADD PHASE FUND	2002	2003	2004	2005	2006
2502341 MIAMI INTERMODAL CTR (MIC) LEJEUNE ROAD STRIP (PRIORITY 2 DADE RIGHT OF WAY ACQU. 87281000 .497 4.091 4.588	6114411 ROW)	0 36,305,401 497,265	87,361 0 0	100,000 0 0	0 0 0	0 0 0
2502342       MIAMI INTERMODAL CTR         (MIC)       LEJEUNE ROAD, C-D NORTHBOUND         DADE       ACCESS IMPROVEMENT         87281000       .497       4.091       4.588	r O O 4 CST TIFI	o	9,000,000	0	o	o
2502343 MIAMI INTERMODAL CTR (MIC) LEJEUNE ROAD C-D SOUTHBO DADE ACCESS IMPROVEMENT 87281000 .627 4.091 4.718		0	1,000 9,002,000	0	0 0	0
2512121 MIAMI INTERMODAL CTR (MIC) FROM NW37 AVE TO NW 28 STREET DADE CONSTRUCT BRIDGE 87099000 .500 .000 .000	6123221 HIGH LEVEL 0 4 4 PE LF	500,000	0	0	0	0
4056641 MIAMI INTERMODAL CTR (MIC) SR 836 AT NW 37 AVE DADE ACCESS IMPROVEMENT 87200000 .936 7.864 8.800	6 6 0 CST DSB4	0	8,042,487	0	0	0
4068001 MIAMI INTERMODAL CTR (MIC) MIC CORE ROW (PRIORITY 3 DADE RIGHT OF WAY ACQUI .000 .000 .000		125,000 6,481,455 5,434,000 15,150,000	0 0 42,057,500	0 0 0 0 0	0 0 0 0 0	0 0 0 0

03/20/0 03/19/0 TENTATI **HIGHW	VE PLAN				STAT BU	E TRA	DEPARTMENT OF NSPORTATION IMI NG DISTRICT 06 	PROVEMENT PROGR YEARS: 2002 TH	AM IRU 2006		PAGE 14 WPAPJ93(JJ)	
COUNTY RDWY ID	**** DESCR	TYPE OF BEG PT		EXIS	== ITEM **** T/IMPROVE E FUND		2002		2004	2005		
4068002		NTERMODAL PHASE 1)	CTR DESIGN & CC IMPROVEMENT .000	NSTRU	CTION 0 TIFI CM DIH SIB1	0	13,945,000 0 0 0	0 80,000 5,000 25,000,000 13,818,001	000000000000000000000000000000000000000	2005 0 0 0 0	2006 0 0 0 0 0 0	- - -
4083201 MIC/MIA DADE	MIAMI I CONNECTOR .000	PEOPLE M		T O CST	0 LF	0	345,660,000	0	0	0	0	1
4083221 (MIC) DADE		NTERMODAL PAYMENT FUNDING .000		0 MSC	0 XU	0	o	o	0	2,500,000	2,500,000	
4083231 (MIC) DADE	MIAMI I FDOT/TI	NTERMODAL FIA LOAN I FUNDING .000	REPAYMENT	0 MSC MSC	0 DDR LF	0	00	0	0	13,674,000	13,674,000 10,000,000	÷
4083241 (MIC) RI DADE	MIAMI II ENTAL CAR 1 .000	NTERMODAL FACILITY FUNDING .000	(RCF) TIFIA	LOAN 0 MSC	REPAYMNT 0 LF	o	0	0	0	14,141,000	·····	
4083251 (MIC) DADE		NTERMODAL HANDLING S ACCESS 1 ,000		0 PE	0 TIFI	0	2,548,000	0	0	0	0	

•

03/20/01 FLORIDA DEPARTMENT OF TRANSPORTATION PAGE 15 STATE TRANSPORTATION IMPROVEMENT PROGRAM WPAPJ93(JJ) 03/19/01 BUDGETING DISTRICT 06 YEARS: 2002 THRU 2006 TENTATIVE PLAN \*\*HIGHWAYS\*\* COUNTY: 87 DADE ITEM NO OLD ITEM \*\*\*\*\*\*\*\*\*\* DESCRIPTION \*\*\*\*\*\*\*\*\*\*\* \*\*\*\*\*\*\* COUNTY TYPE OF WORK RDWY ID LENGTH BEG PT END PT EXIST/IMPROVE/ADD FEDERAL AID NUMBER PHASE FUND 2002 2003 2004 2005 2006 4088341 MIAMI INTERMODAL CTR (MIC) MIC/MIA INTERCHANGE DADE ACCESS IMPROVEMENT .000 .000 .000 0 0 0 CST DIH 0 0 181,674 0 0 CST DS 0 0 22,279,868 0 0 4107481 MIAMI INTERMODAL CTR (MIC) ENVIRONMENTAL ASSESSMENT/REMEDIATION DADE ENVIRONMENTAL ACTION .000 .000 .000 0 0 0 ROW BNDS 12,000,000 0 C ۵ 0 ROW TIFI 16,998,000 n <u>۸</u> 0 0 2494131 MIAMI-DADE CO.WIDE 6113590 R/R X-ING UPGRADE DADE RAILROAD CROSSING B7000000 .000 .000 .000 2 0 ۵ RRU DS 450,000 0 n 0 0 ----2494141 MIAMI-DADE CO.WIDE 6113591 R/R X-ING REHABILITATION DADE RAILROAD CROSSING 87000000 .000 .000 .000 2 0 0 RRU DDR 43,181 0 0 0 0 RRU DS 131,819 0 D 0 2516805 MIAMI-DADE CO.WIDE SERVICE PATROLS DADE ITS FREEWAY MANAGEMENT .000 .000 .000 0 0 n PDE DIH 0 5,000 0 0 0 -----. . . . . . . - - - - -2499431 MIAMI-DADE COUNTYWDE 6114120 CONTAMINATION ASSESSMENT & REMEDIATION ENVIRONMENTAL ACTION DADE 87003000 4.132 .000 4.132 0 0 0 PDE DIH 50,000 50,000 50,000 n 0 PE DS 200,000 200,000 200.000 n 0 ENV DSB4 50,000 0 0 0 0

.

PAGE 105

03/20/01		ST	ATE TRAN. BUDGETIN	SPORTATION IMP 3 DISTRICT 06	TRANSPORTATION PROVEMENT PROGR YEARS: 2002 TH	RAM IRU 2006		PAGE 16 WPAPJ93(JJ)
TENTATIVE PLAN **HIGHWAYS**			C	DUNTY: 87 DADE		:=		
ITEM NO ********** DESCRIPTION ********** COUNTY TYPE OF WORK RDWY ID LENGTH BEG PT END PT FEDERAL AID NUMBER		TEM *** /IMPRO FUND		2002	2003	2004	, 2005	2006
4056113 MIAMI-DADE COUNTYWDE GRAFFITI REMOVAL & PRESSURE CLEANING DADE ROUTINE MAINTENAN .000 .000 .000		DIH DS	0	26,806 267,806	0	0	0	000
4056114 MIAMI-DADE COUNTYWDE GRAFFITI REMOVAL & PRESSURE CLEANING DADE ROUTINE MAINTENAN .000 .000 .000		0 DIH DS	o	0	27,687 276,603	000	0 0	000
4056115 MIAMI-DADE COUNTYWDE GRAFFITI REMOVAL & PRESSURE CLEANING DADE ROUTINE MAINTENAN .000 .000 .000		0 DIH DS	o	000	000	28,593 285,660	000	000
4056116 MIAMI-DADE COUNTYWDE GRAFFITI REMOVAL & PRESSURE CLEANING DADE ROUTINE MAINTENAN .000 .000 .000		0 DIH DS	o	0	0	0 0	29,551 295,233	00
4056117 MIAMI-DADE COUNTYWDE GRAFFITI REMOVAL & PRESSURE CLAENING DADE ROUTINE MAINTENAN .000 .000 .000		0 DIH DS	0	0. 0	0 0	0,0	0,00	18,746 305,066
4102921 N.W. NORTH RIVER DR.							· · · · · · · · · · · · · · · · · · ·	
DADE RAILROAD SIGNAL .000 .000 .000	0 RRU CST	0 SR SR	0	166,400 2,000	0	0	, 0 0	D D

-

03/20/01 03/19/01 TENTATIVE PLAN **HIGHWAYS**		STATE BUDG ====	IDA DEPARIMENT OF TRANSPORTATION IMI ETING DISTRICT 06 COUNTY: 87 DAD	PROVEMENT PROGI YEARS: 2002 TI	RAM HRU 2006 ==		PAGE 17 WPAPJ93(JJ)	
COUNTY	BEG PT END PT	OLD ITEM	DD 2002			2005	2006	
4102931 N.W. NC	ORTH RIVER DR.							
DADE .000	RAILROAD SIGNAL .000 .000	0 0 RRU SR CST SR	0 74,000 2,000	0	0	0	0 0	
DADE	BR.#'S 876303 & 87 BRIDGE-REPAIR/RE .000 .000		0 121,851	o	0	0	o	
4082321 N.W. 14 AT TAMIAMI CANAL DADE .000	TH STREET BRIDGE-REPAIR/RE	HABILITATION 0 0 PDE BRT2 PE BRT2	0 0 0	a 0	250,000 50,000	0 250,000	0	
	UE TO SR 826/NW 77 ADD LANES & RECO		1 0 0	1,549,500 3,579,003	00	0 0	0:0:0	معد بر بر
2511901 N.W. 54 NO. 874130 & EAST DADE 87000000 1.000	' 1ST AVE BRIDGE NO BRIDGE-REPAIR/RE	6123199 874129 HABILITATION 0 0 INC BRT	0 0	550,000	0	0	0	
DADE	ET TO NW SOUTH RIV	ER DRIVE 0 0 PDE XU	0 150,000	0	0	0	0	

•

. .

·

PAGE 107

03/20/01 03/19/01 TENTATIVE PL **HIGHWAYS**	3/19/01 ENTATIVE PLAN *HIGHWAYS**					FLORIDA DEPARTMENT OF TRANSPORTATION TATE TRANSPORTATION IMPROVEMENT PROGRAM BUDGETING DISTRICT 06 YEARS: 2002 THRU 2006 COUNTY: 87 DADE					PAGE 18 WPAPJ93(JJ)	
ITEM NO ************************************	NGTH	TYPE OF WO	DRK		*** /IMPR	OVE/ADD	2002	2003	2004	2005	2006	
FROM NW 58TH DADE	STREET	AVENUE TO NW 741 NEW ROAD ( .000	CONSTRUCT		0 XU	o	0	455,000	0	0	0	Г., <u>с</u>
FROM NW 74TH DADE			CONSTRUCT		0 XA	0	0	710,020	o	0	0	, , , , , , , , , , , , , , , , , , , ,
SUNGUIDE CON DADE	TROL CT	ITS INFORM	000 SF F/ ATION SYS	ACILIT STEM 6			500,001 9,847,165	000	0	0	0	
FROM S.W. 18 DADE	W. 117T 4TH STR	H AVENUE	7. 152ND S ANE(S) .000	TREET 0 CST	0		1,155,000 2,145,000	0 0	0	0	0 0	4 <u>1</u>
S.W. 8TH STRI DADE	EET N.W	H AVENUE . 12TH STR FLEXIBLE F .000	AVEMENT F	0 CST		0	5,271,000 2,337,000	0 0	0	0 0	000	1
SR 826/PALME DADE			Y MANAGEN .000	61142 MENT 0 PDE	290 0 DIH	0	5,000	5,000	5,000	5,000	5,000	-     

03/20/01 03/19/01 Tentative plan **Highways**				ST	TATE TRAN BUDGETIN	SPORTATION IMP G DISTRICT 06	TRANSPORTATION ROVEMENT PROGR YEARS: 2002 TH	AM RU 2006		PAGE 19 WPAPJ93(JJ)
ITEM NO *********** DESCRI COUNTY RDWY ID LENGTH	TYPE OF			* * * *	VE/ADD			=		
FEDERAL AID NUMBER				E FUND		2002	2003	2004	2005	2006
2516802 SERVICE I-95 & SR 836 DADE .000		WAY MANAG .000	EMENT O PDE PDE	0 DIH DSB4	o	10,000 15,000	10,000 15,000	0	0	0
2516803 SERVICE I-95_& SR 836 DADE .000		WAY MANAG	EMENT 0 PDE PDE	0 DIH DSB4	0	0	0	10,000 20,000	10,000 20,000	10,000
2516804 SERVICE VARIOUS TOLL ROADS DADE 87300000 5.378	SAND AVL' SAFETY P	ROJECT	0 PDE	0 DSB4	0	13,000	13,000	13,000	13,000	0
2496871 SR ALA/C FROM LINCOLN ROAD DADE 87060000 .798	FLEXIBLE	TREET PAVEMENT	6113 RECONS 4 INC		0	650,000	350,000	0	0	0
4106451 SR A1A/C FROM WYNDHAM HOTEL DADE 87060000 1.225	RESURFAC	N CREEK D	RIVE 6 PE PE CST CST	6 DDR DIH DDR DIH	0	0 0 0 0 0	0 0 0	229,600 100,000 0	0 0 0 0 0	0 0 1,507,113 15,362
4075891 SR AlA/I FROM HARDING AVENU DADE 87060001 .516	RESURFAC	07/ALTON	ROAD 6 CST	×۳ د	o	o	874 , 036	ام	0	0

•

03/20/01 03/19/01 TENTATIVE PLAN **HIGHWAYS**	STATE TRAN BUDGETIN ======= C	DEPARTMENT OF SPORTATION IMP G DISTRICT 06 SECTION OUNTY: 87 DADE	ROVEMENT PROGR YEARS: 2002 TH	AM RU 2006 =		PAGÉ 20 WPAPJ93(JJ)
ITEM NO OLD ITEM				=		
RDWY ID LENGTH BEG PT END PT EXIST/IMP FEDERAL AID NUMBER PHASE FUN		2002	2003	2004	2005	2006
4106781 SR A1A/MCARTHUR CSWY EAST CHANNEL DADE BRIDGE - PAINTING 87060000 .399 2.715 3.114 0 CST BRF CST DIM		310,500 48,065	0	0	0	0 0
4059041 SR A1A/VERONA AVENUE OVER GOLDEN BEACH CANAL DADE REPLACE LOW LEVEL BRIDGE .000 .000 0 CST BRI	0 0 rz	0	o	o	2,228,315	0
A076561 SR 112/AIRPORT EXPY FROM NW 12 AVENUE TO NW 11 AVENUE DADE RESURFACING 37003000 .185 3.947 4.132 6 PE DIH PE XU CST XU	6 0	0 0 0 0	6,300 56,400 0	0 0 0	0 0 697,783	0 0 0 0
1089011 SR 112/I-195 FROM NW 3 AVE (MAINLINE) TO MIAMI AVE (EXIT RAM DADE WIDEN BRIDGE	IP)					••••••
87004000 .322 .828 1.150 6 CST XU	2 1	o	1,845,014	o	о.	0
4103521 SR 112/I-195 FROM W. OF NW 7TH AVENUE TO E. OF NW 3RD AVENUE DADE RESURFACING						
	: i	0 0 0	0 0 0	37,500 0 0	0 0 0	0 353,700 37,067
S16031 SR 112/I-195 ITS 6141915 ROM NW 11 AVENUE TO SR 907/ALTON ROAD ADE ITS INFORMATION SYSTEM						
37004000 4.910 .000 4.910 6 . PE NH CST NH	0 0	0	0.	790,000	0 8,776,015	0

٠

1

÷

٠

٩,

03/20/01 03/19/01 Tentative plan			STATE TRA BUDGETI	NSPORTATION IM NG DISTRICT 06	TRANSPORTATIO PROVEMENT PROG YEARS: 2002 T	RAM HRU 2006		PAGE 21 WPAPJ93(JJ)	
**HIGHWAYS**				COUNTY: 87 DAD	E				
ITEM NO *********** DESCRI COUNTY	PTION ************************************	OLD ITEM	=== <b>=</b> ==±	*====	************	==			
RDWY ID LENGTH FEDERAL AID NUMBER	BEG PT END PT	EXIST/IMP PHASE FUN		2002	2003	2004	2005	2006	
2495281 SR 25/NW FROM NW 7TH AVENUE DADE 87090000 1.288	RESURFACING	6113705 4 RRU XU CST XU	4 0	0	238,700 1,892,223	0	0	0 0	· . •
2498391 SR 25/OK FROM W. 19TH STREE DADE 87090000 1.668		6114016 STRUCT 4 INC XU	4 2	0	1,100,000	0	0	0	
FROM PALM AVENUE T DADE	EECHOBEE RD. O SE 7TH AVENUE ADD LANES & RECON 13.486 14.774		4 2	0	1,220,000	0		0	3
2501051 SR 25/OK FROM SR 826/PALMET DADE 87090000 1.503	ADD LANES & RECON	STRUCT		6,557,498 0 0, 0	0 0 0 0	0 7,000 3,381,376	0 0 0	0 0 0 0	
4102891 SR 25/0K	ECHOBEE RD	CST DS		 	0	394,285 33,138,500	0	0 0	
DADE .000	RAILROAD SIGNAL .000 .000	0 RRU SR CST SR	0 0	49,550 2,000	0,0	0	0	0	
4107491 SR 5/US @ 67TH AVENUE DADE 87030000 .060	SAFETY PROJECT 1.410 1.470	4 CST SS	0 1	0	296,275	0	0	σ	

.

.

.

ITEM NO OLD ITEM ******** DESCRIPTION ************************************	
FEDERAL AID NUMBER PHASE FUND 2002 2003 2004 2005 2006	
2500601       SR 5/US-1       6114237         FROM SW 264TH STREET TO SW 232ND STREET       DADE       RIGID PAVEMENT RECONSTRUCTION         87020000       2.674       7.055       9.729       4       0         CST DS       0       3,382,039       1,255,403       0       0	· į
2502051       SR 5/US-1       6114382         FROM SW 232ND STREET TO SW 112TH AVENUE       DADE       RIGID PAVEMENT RECONSTRUCTION         0 ADE       RIGID PAVEMENT RECONSTRUCTION       6,678,218       0       0       0         0 CST       ACXA       6,678,218       0       0       0       0	<i>!</i>
4068011       SR 5/US-1         AT SW 272ND STREET	
4075651       SR 5/US-1         FROM SE 4 ST TO SE 2 ST & FROM BISC BLVD TO SE 4 ST         DADE       RESURFACING         87030000       .276       10.578       10.854       2       0         PE       DDR       0       21,600       0       0       0         CST       DDR       0       2,300       0       0       0	
CST DIH     0     0     35,475     0       4101341 SR 5/US-1     FM MIA-DADE/MONROE CO LNE TO CARD SOUND ROAD     0     0     0     0       DADE     SAFETY PROJECT     0     0     0     0     0       87010000 13.780     2     0     0     0     0     0     0	
2498352       SR 5/US-1/BISC BLVD         FROM NE 5TH STREET TO NE 13TH STREET         DADE       MULTI-LANE RECONSTRUCTION         87030000       .565       11.314       11.879       8       0       0         PE       DIH       75,000       0       0       0       0         RRU       XU       0       0       0       345,000       0         CST       XU       0       0       0       5,232,287       0	

.

03/20/01 03/19/01 TENTATIVE PLAN **HIGHWAYS**	STATE TRAJ BUDGETIJ =======	DEPARTMENT OF NSPORTATION IMP NG DISTRICT 06 COUNTY: 87 DADE	ROVEMENT PROGR. YEARS: 2002 TH	RU 2006 =		PAGE 23 WPAPJ93(JJ)	
**************************************	LD ITEM ******* KIST/IMPROVE/ADD HASE FUND	2002	2003	2004	2005	2006	
2498402 SR 5/US-1/BISC BLVD FROM NE 188TH STREET TO NE 209TH STREET DADE LANDSCAPING 87030000 1.565 .000 1.565 CS	6 6 0 ST DS	800,000	o	o	0	0	27
2498403 SR 5/US-1/BISC BLVD FROM W. OF NE 16TH AVENUE TO WEST DIXIE DADE LANDSCAPING 87030000 .087 .000 .087 CS	HIGHWAY 6 0 0 ST DS	200,000	0	0	0	0	
2501331 SR 5/US-1/BISC BLVD 6 FROM N.E. 105 STREET TO N.E. 123 STREET DADE FLEXIBLE PAVEMENT REG 37030000 1.245 18.057 19.302 RC CS	4 4 0 DW DDR ST DIH	5,000,000 0 0	1,250,599 60,060 4,370,080	0 0 848,750	0 0 0	0 0 0	-4
FROM NE 87TH STREETTO NE 105TH STREETDADEFLEXIBLE PAVEMENT REC370300001.43716.62018.057		0	o	5,693,921	0	0	
TROM NE 35TH TERRACE TO NE 67TH STREET Dade flexible pavement rec	4 4 0 DW DDR DW DIH ST DDR	2,103,600 200,000 0 0	0 200,000 0 0	0 150,000 8,591,327 105,180	0 0 0 0	0 0 0 0	
A056411 SR 5/US-1/BISC BLVD ROM NE 67 STREET TO NE 87 STREET DADE FLEXIBLE PAVEMENT REC 07030000 1.190 15.430 16.620 RC CS	4 4 0 DW DDR	484,550	0 0	0 5,035,004	000	0	

· .

.

-

•

03/20/01 03/19/01 TENTATIVE PLAN **HIGHWAYS**	`	STATE BUD	C TRAN	DEPARTMENT OF ISPORTATION IM IG DISTRICT 06	PROVEMENT PROC YEARS: 2002 1	GRAM CHRU 2006		PAGE 24 WPAPJ93(JJ)
a antonika 13 - M		===		COUNTY: 87 DAD				
ITEM NO ********** DESCRIPTION ********** COUNTY TYPE OF WORK RDWY ID LENGTH BEG PT END PT FEDERAL AID NUMBER		FEM * * * / IMPROVE/		2002	2003	2004	2005	2006
4101781 SR 5/US-1/BRICKELL AT CORAL WAY/SE 13 STREET DADE SAFETY PROJECT 87030000 .110 9.880 9.990	6 CST CST	1 DIH DS	0	36,701 207,000	0	0 0	0 0	00
4085961 SR 5/US-1/S DIXIE AT S.W. 104TH STREET DADE INTERSECTION (MAJ 87020000 .030 19.628 19.658 P-4852-098	OR) 4 CST	s ss	1	o	0	331,473	0	0
4103512 SR 5/US-1/S. DIXIE FROM S OF SR 9A/I-95 N/B TO SOUTH OF DADE RESURFACING 87030000 .600 8.225 8.825	4 PE CST	H ROAD 4 DIH DDR DIH	0	0 0 0	0 0 0	25,000 0 0	0 0 0	0 589,500 41,854
4106251 SR 5/US-1/S. DIXIE FROM S.W. 304TH STREET TO S.W. 264TH DADE RESURFACING 87020000 3.336 3.784 7.120	4 Pe Pe	4 DIH XU XU	0	0 0 0	0 0 0 0	25,000 420,000 0	0 0 0	0 0 2,785,015
2500811 SR 7/N.W. 7 AVENUE FROM N.W. 79TH STREET TO N.W. 159TH DADE RESURFACING 87140000 5.026 5.649 10.675	6	258 6 XA	0	360,000	0	0	o	0

.

. 1

×.

03/20/01 03/19/01 Tentative plan **Highways**	STATE TRAN BUDGETIN =======	ISPORTATION IME IG DISTRICT 06 COUNTY: 87 DADE		RU 2006 =		PAGE 25 WPAPJ93(JJ)	
ITEM NO OLD ITEM ********* DESCRIPTION ************************************	4 * 1PROVE/ADD	2002	2003	2004	2005	2006	
2501721 SR 7/NW 7TH AVENUE 6114349 FROM NW 5TH STREET BRIDGE TO NW 36 STREET DADE RESURFACING 87140000 2.189 .886 3.075 5 CST DI CST DI CST DI INC DI	50 DR IH	2,794,500 39,847 398,475 160,000	0 0 0 0	0 0 0 0	0 0 0 0	0 0 0 0	
4077391 SR 7/US 441/NW 7 AVE FROM NW 159 STREET TO S OF NW 177 STREET DADE RESURFACING 87140000 1.532 10.684 12.216 4 PE DI PE XU CST XU	J	0 0 0 0	- 6,380 57,420 0	0 0 0	0 0 1,225,947	0 0 0	1
4068041         SR 817/NW 27TH AVE           FROM ALI BABA AVENUE TO NW 135TH STREET           DADE         SAFETY PROJECT           87240000         2.831         10.859         13.690         7           CST         SH         SH         SH         SH         SH           P-4731-029         CST         SH         SH         SH         SH		0 0	53,450 2,023,563	0 0	0,	0 0	
2499411         SR 823/NW 57 AVENUE         6114118           FROM W 49TH ST./103 ST. TO NW 138 STREET         DADE         ADD LANES & RECONSTRUCT           87002000         2.214         2.550         4.764         4           ROW DS         CST DI         CST DS         CST DS	4 2 H H	40,000 1,989,002 0 0	75,000 0 0 0	0 0 0 0	0 0 0 0	0 0 103,869 18,523,609	1
2499412 SR 823/NW 57 AVENUE FROM SR 934/WEST 21 ST TO SR 932/W 49TH ST DADE ADD LANES & RECONSTRUCT 87002000 1.799 .751 2.550 4 ROW DI ROW DS		200,001	130,000 2,524,002	250,000	200,000 0	0 0	2

03/20/01 03/19/01 TENTATIVE PLAN **HIGHWAYS**			s	TATE TRAN BUDGETIN	DEPARTMENT OF ISPORTATION IMP IG DISTRICT 06 COUNTY: 87 DADE	ROVEMENT PROGR YEARS: 2002 TH	AM RU 2006 =		PAGE 26 WPAPJ93(JJ)	
ITEM NO ********* DESCRI COUNTY RDWY ID LENGTH FEDERAL AID NUMBER	TYPE OF WORK BEG PT END PT	OLD I ******* EXIST PHASE	*** / IMPR(	OVE/ADD	2002	2003	≖ 2004	2005	2006	
2499413 SR 823/h FROM OKEECHOBEE RC DADE 87002000 .751	NW 57 AVENUE DAD TO W 21ST ST. (S ADD LANES & RECONS .000 .751	R 954) TRUCT 4 PE PE ROW ROW	4 ACXU DIH DIH DS	2	650,000 250,000 0 0	0 0 120,001 241,001	0 0 150,000 959,002	0 0 0 0	0 0 0 0	
	I-75 RAMP NW 122 TO I-75 NB SIGNING/PAVEMENT M. .000 .000	ARKINGS 0 PE PE CST	S DIH XU XU	0	30,000 250,000 0	0 0 0	0 0 1,229,304	0 0 0	0 0 0 0	I .
FROM SW 2 STREET T DADE 87260000 1.547	SR 836 INT. O S OF NW 25 STREET INTERCHANGE (MAJOR 6.434 7.981		758 8 ACI DIH	2	0	0	0	0 400,000	87,603,800 500,000	
FROM NW 154 STREET DADE .000	ITS SURVEILLANCE S	YSTEM O PE CST	0 DIH CM	0	25,000 2,440,000	0 0	0	0	0 0	
	MI.BCH BLVD VENUE TO 95 FT E OF RESURFACING 4.919 5.727	8 PE	AVE 8 XU XU	0	0	55,500 0	0	0 687,266	0	

•

, -1914

03/20/01 FLORIDA DEPARTMENT OF TRANSPORTATION PAGE 27 STATE TRANSPORTATION IMPROVEMENT PROGRAM WPAPJ93(JJ) 03/19/01 BUDGETING DISTRICT 06 YEARS: 2002 THRU 2006 TENTATIVE PLAN \*\*HIGHWAYS\*\* COUNTY: 87 DADE ITEM NO OLD ITEM \*\*\*\*\*\*\*\*\*\*\* DESCRIPTION \*\*\*\*\*\*\* \*\*\*\*\*\*\* COUNTY TYPE OF WORK RDWY ID LENGTH BEG PT END PT EXIST/IMPROVE/ADD FEDERAL AID NUMBER PHASE FUND 2002 2003 2004 2005 2006 2490351 SR 826/PALMETTO EXPY 6113212 FM N OF SUNSET DR/SW 72ST TO S.W. 32ND ST. DADE INTERCHANGE (MAJOR) 87260000 2.235 2.344 4.579 8 8 ROW DDR 1,038,000 0 £ ROW DIH D. 175,000 300,000 300,000 200,000 ROW DIRS 4,307,554 0 0 0 ROW DS 262,300 0 0 0 CST DI ۵ 0 0 ۵ 121.030.245 MSC NH 0 0 0 900,000 2491121 SR 826/PALMETTO EXPY 6113289 FROM 2000FT S OF NW 25 ST TO 2000FT N OF NW 25 ST DADE ADD LANES & RECONSTRUCT 87260000 .535 8.304 8.839 8 8 NH INC 0 860,000 0 0 0 ------- - - - -----2491131 SR 826/PALMETTO EXPY 6113290 FROM SO OF NW 103 ST TO SOUTH OF NW 122ND ST DADE ADD LANES & RECONSTRUCT 87260000 1.440 12.808 14.248 6 6 2 INC XA 2,500,000 0 0 0 0 -----2496481 SR 826/PALMETTO EXPY 6113825 FROM SW 32ND STREET TO SW 16TH STREET DADE ADD LANES & RECONSTRUCT 87260000 1.003 4.579 5.582 8 8 2 CST ACI 0 0 39,026,400 0 INC DI 0 0 0 0 2,396,100 ----2496491 SR 826/PALMETTO EXPY 6113826 FROM SW 16TH STREET TO SW 2ND STREET DADE ADD LANES & RECONSTRUCT 87260000 .852 5.582 6.434 8 8 2 CST ACI 0 0 34,903,190 0 0 INC DI 0 0 0 0 2,076,620

03/20/01 03/19/01 Tentative plan **Highways**	STA: Bi =:	THRU 2006	PAGE 28 WPAPJ93(JJ)				
ITEM NO ********** DESCRIPTION ********** COUNTY TYPE OF WORK RDWY ID LENGTH BEG PT END PT FEDERAL AID NUMBER	OLD ITEM EXIST/IMPROVI PHASE FUND	E/ADD 2002	2003	2004	2005	2005	
2496501 SR 826/PALMETTO EXPY FROM NORTH OF NW 25 ST. TO NW 47TH DADE ADD LANES & RECC 87260000 1.063 8.839 9.902		2	0 33,997,937 0 3,860,140 0 0 0 0	0 0 0 33,838,000	0 0 2,318,400 0	0 0 0 0 0	
2496511 SR 826/PALMETTO EXPY FROM NW 47 STREET TO NW 62 STREET DADE ADD LANES & RECC 87260000 1.080 9.902 10.982	6113828 NSTRUCT 8 8 INC XU	, 2	0 650,000	0	0	0	12
2496521 SR 826/PALMETTO EXPY FROM NW 62ND STREET TO NORTH OF FEC DADE ADD LANES & RECO 87260000 .909 10.982 11.891		2 135,00 21,380,00 77,41 3,213,25	00000000000000000000000000000000000000	0 0 0 1,500,000	0 0 0 0 0	0 0 0 0 0	12
2496531 SR 826/PALMETTO EXPY FROM N. OF FEC RAILROAD TO S. OF N. DADE ADD LANES & RECO 37260000 .917 11.891 12.808	6113830 W. 103RD ST. NSTRUCT 8 8 RRU XU CST XU INC XU	2 50,0( 35,612,96		0 0 1,800,000	0 0 0	0 0 0 0	1
2498171 SR 826/PRJ MGT CNSLT FROM SR 5/US-1 TO NW 158 STREET DADE CORRIDOR IMPROVE 37260000 16.500 .000 16.500	6113994 MENT 4 6 PE DDR PE DS	2	0 1,000,000	0 0	0	0 0	

•

4

03/20/01 03/19/01 Tentative plan				5	TATE TRA BUDGETI	NSPORTATION IN NG DISTRICT 06	F TRANSPORTATIO (Provement prog 5 Years: 2002 T	RAM HRU 2006		PAGE 29 WPAPJ93(JJ)	
**HIGHWAYS**						COUNTY: 87 DAL	======================================	==			
ITEM NO			OLD	TTEM		***********		==	-		
COUNTY RDWY ID LENGTH	PTION *** TYPE OF BEG PT		*****	****	OVE/ADD						
FEDERAL AID NUMBER		200 11		E FUND		2002	2003	2004	2005	2006	
2516071 SR 036/I FROM WEST OF NW 17 DADB	AVENUE T INTERCHA	O EAST OF : Nge (Major)	[-95	1919				••••••••			
87200000 1.600	10.371	11,952	0 99	0 Nh	0	n	8,386,125				
2516081 SR 836/I	- 395		• • • • • •	1920				0	0	0	
FROM EAST OF 1-95 ' DADE 87200000 1.100	TO MACART FLEXIBLE	HUR CSWY BI Pavement F 13.048	₹.								
			PE	ทห	-	o	o	0	-10,076,625	. 0	
4107661 SR 836/1 DVER NW 3RD AVENUE DADE	BRIDGE 8	70575 EPAIR/REHAL									•
	12.102	12.867	0	0							
			CST CST	BRRP Dih		207,000 36,701	0	0	0	0	
2516861 SR 836/1 FROM 9A/I-95 TO W. DADE	END OF M ITS INFO	RMATION SYS	6141 Tem	918							
37200000 1.198	11.850	13.048	6 PÉ CST	0 NH D1	0	0	362,500 0	0	0 0 <del>3,301,10</del> 7	0	
2516701 SR 836/1 Rom NW 17th Avenue Dade	TO MACA	RTHUR CSWY IMPROVEMEN	6141 BR.	902							
37200000 2.497 [-3951-498		12.797	0 PDB PB	0 NH NH	0	1,950,000 0	0 0 <del>-2,300,000</del>	0	0	0	
077601 SR 847/NW NT NW 199 STREET Ade 7012000 .200	47 AVEN SAFETY PI .890		5	1	o				· · · · · · · · · · · · · · · · · · ·		
-6107-002			csī	ss	Ĩ	, 77,077	o	0	0	0	
112051 SR 9A/1							I		1 1	•••••	:
AT N.W. 8TH STR DADE		IMPROVEMI	mre								
лдив .	nuuijjj						1,100				
		İ	PDE E ROW CST JTL			1	1,100	2,200 800			,
		ļ	ŠŤ					000		<sup>12,000</sup> 1,200	

03/20/01 03/19/01 Tentative plan	STATE TRAI BUDGETII	DEPARTMENT OF NSPORTATION IMP NG DISTRICT 06	ROVEMENT PROGE YEARS: 2002 TH	RAM IRU 2006		PAGE 30 WPAPJ93(JJ)
**HIGHWAYS**	C	COUNTY: 87 DADE	:			
ITEM NO ********** DESCRIPTION ************ COUNTY TYPE OF WORK RDWY ID LENGTH BEG PT END PT FEDERAL AID NUMBER	OLD ITEM	2002	2003	2004	2005	2006
4083011 SR 852/COUNTYLINE RD FROM W OF TURNPIKE TO NW 2 AVENUE DADE SAFETY PROJECT 87018000 1.640 .894 2.534	4 0 0 CST SS	0	0	538,006	0	0
4032851 SR 856 OVER INTERCOASTAL WTWY ON BRIDGE 8706 DADE BRIDGE-REPAIR/REHA 87210005 .048 .000 .048		220,855 51,288	. 0 0	000	0	0
2497831 SR 860/MIA GRDNS DR FROM SR 91/TURNPIKE TO NW 2ND AVE DADE ADD LANES & REHABI 87026000 1.097 4.435 5.532	6113960 LITATE PVMNT 4 4 2 CST DIH CST DS INC DS	0 0 0	39,039 6,400,995 0	0 0 400,000	0 0 0	0 0 0 0
2498871 SR 860/MIA GRDNS DR FROM WEST OF NW 57 AVE. TO CAROL CITY DADE ADD LANES & REHABI 87026005 .256 3.408 3.664 U-6276-009	6114064 CANAL'A' LITATE PVMNT 4 4 2 INC XA	450,000	0	o	0	0
2502001 SR 860/MIA GRDNS DR FM 320 MTR W OF NW 27 AVE TO SR 91/TU DADE ADD LANES & REHABI 87026000 1.602 2.833 4.435	6114377 RNPIKE LITATE PVMNT 4 4 2 CST DIH CST DS INC DS	63,920 6,200,407, 0,	0 555,042 0	0 0 450,000	0 0 0	0,00,00,00,00,00,00,00,00,00,00,00,00,0

.

1

03/20/01 03/19/01 TENTATIVE PLAN **HIGHWAYS**		STAT BU ==	ORIDA DEPARTMENT E TRANSPORTATION DGETING DISTRICT COUNTY: 87 1	IMPROVEMENT PRO 06 YEARS: 2002	GRAM THRU 2006 ===		PAGE 31 WPAPJ93(JJ)	
ITEM NO *********** DESCRI COUNTY RDWY ID LENGTH FEDERAL AID NUMBER	TYPE OF WORK BEG PT END PT	OLD ITEM ********** EXIST/IMPROVE PHASE FUND	/ADD 2002	2003	2004	2005	2006	
4077361 SR 860/N FROM 1095 FT E NW DADE 87026005 .797	W 183 ST 79 AVE TO NW 68 AV RESURFACING 1.602 2.399	ENUE 4 4 PE DDR PE DIH CST DDR CST DIH	0	0 33,030 0 3,670 0 0 0 0	0	0 0 366,836 48,056	0 0 0 0	j. s.
2502111 SR 860/N FROM CAROL CITY CA DADE 87026005 1.036	NAL A TO 320 MTR W ADD LANES & REHAB	6114388 OF NW 27 AVE ILITATE PVMNT 4 4 INC DS	2 275,00	00 0	0	0	0	1
4057131 SR 886 P PORT OF MIAMI U-TU DADE .000	ORT BLVD. RN FRONTAGE ROAD .000 .000	0 0 PDE DIH CST FD18 CST XU	0 100,00		0 0 0 0	0 2,052,287 4,142,856	0 0 0	
4107441 SR 9 @ G INTERCHANGE DADE .000	OLDEN GLADE BRIDGE-REPAIR/REH .000 .000	ABILITATION 0 0 CST DIH CST RBRP	0 48,06		00	0 0	0	
4076501 SR 9/NW : FROM 105 FT N OF N DADE 87240000 2.207	27 AVE W 42_ST TO SR 934/ RESURFACING 5.104 7.311	NW 79 ST 4 4 PE DDR PE DIH CST DDR CST DIH	0	0 111,000 0 12,300 0 0 0		0 0 1,597,400 139,901	0 0 0 0	Le 2

•

03/20/01 FLORIDA DEPARTMENT OF TRANSPORTATION PAGE 32 STATE TRANSPORTATION IMPROVEMENT PROGRAM WPAPJ93(JJ) 03/19/01 BUDGETING DISTRICT 06 YEARS: 2002 THRU 2006 TENTATIVE PLAN \*\*HIGHWAYS\*\* COUNTY: 87 DADE ITEM NO OLD ITEM \*\*\*\*\*\*\*\*\*\* DESCRIPTION \*\*\*\*\*\*\* \*\*\*\*\*\* COUNTY TYPE OF WORK RDWY ID LENGTH BEG PT END PT EXIST/IMPROVE/ADD FEDERAL AID NUMBER PHASE FUND 2002 2003 2004 2005 2006 ...... ----2516261 SR 9A/I-95 6141858 OVER MIAMI RIVER DADE FENDER WORK 87270000 2.741 .000 .000 8 0 n CST BRRP 1,739,612 0 0 D 0 CST DIH 148,572 0 0 0 0 ------2516262 SR 9A/I-95 JOSE MARTI PARK MIAMI RIVER SEAWALL DADE MISCELLANEOUS CONSTRUCTION .000 .000 .000 0 0 0 CST DIH 60.666 0 0 0 0 CST DS 534,500 0 0 0 0 2516692 SR 9A/I-95 FROM N.W. 135TH STREET TO N.W. 151ST STREET DADE CORRIDOR IMPROVEMENT 87270000 1.179 10.685 11.864 5 5 1 PE DIH 50,000 0 0 0 0 PE FHPP 187,500 0 0 0 0 CST XA 0 0 553,187 0 0 CST XU 0 0 998,899 0 0 2516693 SR 9A/I-95 FROM N.W. 125TH STREET TO N.W. 135TH STREET DADE CORRIDOR IMPROVEMENT 87270000 .999 10.038 11.037 4 4 1 PE DIH 50,000 0 0 0 0 PE FHPP 805,000 0 0 0 0 CST DIH 0 0 0 57.855 0 CST DS 0 0 0 0 6,843,674 2516841 SR 9A/I-95 6141916 GOLDEN GLADES MULTIMODAL TERMINAL DADE PARK AND RIDE LOTS 87270000 .302 12.359 12.661 8 0 0 I-0951-545 CST NH 0 0 6,765,927 0 0 ----

.

PAGE 122

**.**...

03/20/01 03/19/01 Tentative plan			STAT BU	TE TRANS	DEPARTMENT OF SPORTATION IMP DISTRICT 06	ROVEMENT PROG YEARS: 2002 T	RAM HRU 2006		PAGE 33 WPAPJ93(JJ)
**HIGHWAYS**					OUNTY: 87 DADE				
ITEM NO *********** DESCR COUNTY RDWY ID LENGTH FEDERAL AID NUMBE	TYPE OF WORK BEG PT END	C CPT EXIST	ITEM		2002	2003	2004	2005	2006
4040801 SR 9A/I POST CONSTRUC. EV DADE 87270000 17.260 A-9999-172	ALUATION ITS FREEWAY	MANAGEMENT 260 0 CST	0 АСИН	0	140,000	0	0	0	0
4103121 SR 9A/I FROM SO DIXIE HWY DADE .000	TO BROWARD CO OVERHEAD SIG		0 DIH DS DIH DS	0	5,000 100,000 0 0	0 0 0 0	0 0 115,699 883,200	0 0 0 0	0 0 0 0
4106791 SR 9A/I LANDSCAPING DADE .000	LANDSCAPING	000 0 CST CST CST	0 DDR DIH DS	o	592,020 10,000 507,980	0 0 0	0 0 0	0 0 0 0	(
4106792 SR 9A/I LANDSCAPING DADE .000	LANDSCAPING	000 0 CST CST	0 DIH DS	0	00	10,000 1,100,000	000	0 0	 c
4106793 SR 9A/I LANDSCAPING DADE .000	LANDSCAPING	000 0 CST CST	0 DIH DS	0	0	00	10,000 1,100,000	0 0	c c c

٠

1

.

:

03/20/01 03/19/01 TENTATIVE PLAN **HIGHWAYS**			·	STATE BUDG	TRAI ETII	NSPORTATION IM NG DISTRICT 06 SECOUNTY: 87 DAD	-	RAM HRU 2006 ==		PAGE 34 WPAPJ93(JJ)
ITEM NO ********** DE: COUNTY RDWY ID LENG FEDERAL AID NU	TYPE OF W TH BEG PT	ORK END PT EX		M * Mprove/#		2002	2003	2004	2005	2006
4106794 SR 9 LANDSCAPING DADE .00	A/I-95 LANDSCAPI: 00 .000			0 IH S	0	0 0	0 0	000	10,000 1,100,000	0 0
4106795 SR 97 LANDSCAPING DADE .00	A/I-95 LANDSCAPI 00 .000			0 IH 5	0	000	0	0	000	10,000 1,100,000
4107261 SR 97 FROM S. OF SR 6 DADE 87270000 .01	ACCESS IM			CH .	2	0 0 0 0 0	200,000 255,000 0 0	0 0 0 0	0 0 20,017 2,139,877	0 0 0 0
4086111 SR 97 AT NW 125TH STF DADE 87270000 .01	INTERSECT:	MP ION (MINOR) 10.012 4 CST CST INC	r Di r Di		0	17,077 212,175 20,000	0 0 0 0	0 0 0	0 0 0	0 0 0 0
2516821 SR 97 = 18 VMS, 22 RP DADE 87270000 17.26 I-0951-539 I-0951-539	ITS INFORM		1 3 C D:	O O	0	20,707,594 9,361,299	0 0	0 0	0	0 0

.

٠

•

2

03/20/01 03/19/01 TENTATIVE PLAN **HIGHWAYS**	STATE TRA BUDGET	A DEPARTMENT OF ANSPORTATION IME ING DISTRICT 06	PROVEMENT PROGRA YEARS: 2002 THR	U 2006		PAGE 35 WPAPJ93(JJ)	
ITEM NO OLD	ITEM ****	COUNTY: 87 DADE					
	ST/IMPROVE/ADD SE FUND	2002	2003	2004	2005	2006	
FROM NORTH OF SR 112 TO NE 199TH STREET           DADE         MISCELLANEOUS STRUCTUR           87270000 11.085         4.915 16.000 0           CST	0 0	4,406,333	0	0	0 0	0 0	
2497041 SR 90/SW 8TH STREET 61 FROM SW 127TH AVENUE TO E OF SW 137 AVENU DADE ADD. LANES & RECONSTRUC 87120000 1.013 4.022 5.035 4 CST CST INC	Г42 DIH DS SS	0 0 0 0 0	63,261 7,206,961 1,463,853 0	0 0 530,000	0 0 0 0	0 0 0 0 0	
2497042 SR 90/SW 8TH STREET FROM W OF SW 137 AVE. TO SW 152 AVE. DADE ADD LANES & RECONSTRUC' 87120000 1.870 2.152 4.022 4 CST CST		54,577 6,456,902	0	000	000	0 0	• .
2497043 SR 90/SW 8TH STREET FROM SW 152ND AVENUE TO SW 127TH AVENUE DADE LANDSCAPING 87120000 2.883 2.152 5.035 4 CST CST	4 0 DDR DIH	0.	000	0	399,350 61,819	000	h Eg
4056361 SR 90/SW 8TH STREET FROM 5.7 MI E OF MICCOS.E TO 1.3 MI W. OF DADE RESURFACING 87110000 11.279 13.131 24.410 2 PE CST	KROME AVE 2 0 DIH FHPP	50,000 3,663,900	0	0	0	0	12
4062301 SR 90/SW 8TH STREET FROM 1 MI W OF KROME AVE TO 10 MI'S W OF DADE PD&E/EMO STUDY .000 .000 .000 0 PDE		30,000	30,000	30,000	30,000	30,000	

PAGE 125

. 03/20/01 FLORIDA DEPARTMENT OF TRANSPORTATION PAGE 36 STATE TRANSPORTATION IMPROVEMENT PROGRAM WPAPJ93(JJ) 03/19/01 BUDGETING DISTRICT 06 YEARS: 2002 THRU 2006 TENTATIVE PLAN \*\*HIGHWAYS\*\* COUNTY: 87 DADE ITEM NO OLD ITEM \*\*\*\*\*\*\*\*\*\* DESCRIPTION \*\*\*\*\*\*\*\*\*\* \*\*\*\*\*\*\* COUNTY TYPE OF WORK RDWY ID LENGTH BEG PT END PT EXIST/IMPROVE/ADD FEDERAL AID NUMBER PHASE FUND 2002 2003 2004 2005 2006 ------4068021 SR 90/SW 8TH STREET AT SW 92ND AVENUE DADE SAFETY PROJECT 87120000 .189 8.574 8.763 8 2 n 1. P-0202-034 CST SS 780,576 0 0 0 Ð 2499111 SR 907/ALTON ROAD 6114088 FROM STH STREET TO MICHIGAN AVENUE DADE RESURFACING 87037000 1.540 .000 1.540 4 0 CST XU 0 0 0 1,865,118 0 4075711 SR 907/ALTON ROAD FROM MICHIGAN AVENUE TO SR A1A/COLLINS AVENUE DADE RESURFACING 87037000 4.119 1.540 5.659 ÷, 4 4 n CST DDR 0 3,581,150 0 0 0 CST DIH 0 282,059 0 0 0 ----4079351 SR 907/63RD STREET BASCULE BRIDGE DADE BRIDGE-REPAIR/REHABILITATION 87037000 .060 5.533 5.593 0 0 a PE DIH 20,000 0 0 0 CST BRRP 0 0 4,228,546 0 0 CST DIH 0 Û. 404.894 0 Ω CST SS 0 0 1,000,000 0 n 4103511 SR 913/SW/SE 26 ROAD FROM SW 1ST AVENUE TO RICKENBACKER TOLL PLZ. DADE RESURFACING 87017000 .373 .000 .373 6 6 0  $\mathbf{PE}$ DIH 0 0 46,000 0 ۵ CST DDR 0 0 0 0 471,600 CST DIH 0 0 0 0 49,423

03/20/01 FLORIDA DEPARTMENT OF TRANSPORTATION PAGE 37 STATE TRANSPORTATION IMPROVEMENT PROGRAM WPAPJ93(JJ) 03/19/01 BUDGETING DISTRICT 06 YEARS: 2002 THRU 2006 TENTATIVE PLAN \*\*HIGHWAYS\*\* COUNTY: 87 DADE ITEM NO OLD ITEM \*\*\*\*\*\*\* COUNTY TYPE OF WORK RDWY ID LENGTH BEG PT END PT EXIST/IMPROVE/ADD FEDERAL AID NUMBER PHASE FUND 2002 2003 2004 2005 2006 -------------------4077241 SR 916/NW 135 STREET FROM E OF NW 30TH AVENUE TO W OF NW 27TH AVENUE DADE RESURFACING 87008000 .165 4.866 5.031 3 3 0 PE DDR 0 8,055 0 n 0 PΕ DIH 0 895 0 0 CST DDR 0 0 0 89,413 0 CST DIH 0 0 0 15,853 0 . . . . . . . . . . . 4077181 SR 916/NW 138 ST FROM 935' E OF W 12 AVE TO SR 823/W 4 AVE/RED RD DADE RESURFACING 87008000 .835 1.210 2.045 2 2 0 DDR ΡE 0 50,580 0 0 0 PE DIH 0 5,620 0 0 0 CST DDR n. 0 0 562,046 n. CST DIH 0 0 ۵ 63,792 D 4076411 SR 922/KANE CNCOURSE FROM W OF W BAY HARBOR DR TO E OF BAY HARBOR DR DADE RESURFACING 87066000 .315 4.860 5.175 4 4 0 PE -DDR n 23,400 0 0 CST DDR Û 0 0 256,725 0 CST DIH 0 0 0 34,178 0 . . . . . . . . . . . . 2501901 SR 922/NE 123 STREET 6114367 FROM SR 5/BISCAYNE BLVD. TO BAYSHORE DRIVE DADE RESURFACING 87066000 . 791 2.950 3.741 4 4 0 ΡE DIH 0 0 100,000 0 0 CST DIH 0 0 18,846 0 0 CST DS 0 0 0 0 1,444,892 2500701 SR 922/NW/NE 125 ST 6114247 FROM BRIDGE #875103 TO COLLINS AVE DADE FLEXIBLE PAVEMENT RECONSTRUCT. 87066000 .374 5.174 5.548 4 4 O. INC ACXA 30,000 0 0 0 0 - - -

**PAGE 127** 

-4

03/20/01 03/19/01 TENTATIVE PLAN **HIGHWAYS**			STATE TRA BUDGETI	NSPORTATION IN NG DISTRICT 00 COUNTY: 87 DAM		JRAM THRU 2006 =≠=		PAGE 38 WPAPJ93(JJ)	
ITEM NO ********** DESCRI COUNTY RDWY ID LENGTH FEDERAL AID NUMBER	2		PROVE/ADD	2002	2003	2004	2005	2006	
4075911 SR 922/N FROM SR 7/US441/NW DADE		ENUE 4 PE DI CST XU		0 0	7,900 0	0	0 1,002,238	0 0	2.2
DADE	E TO NW 7TH AVENUE	3	3 0 XA	2,659,860 0			0 0	000	2.
4075881 SR 924/N AT NW 32ND AVENUE DADE 87053000 .254	W 119 STREET SAFETY PROJECT 6.313 6.567	2 CST SS	0 0	0	283,728	0	0	0	
DADE	TO EXPY TO DADE/BRG ITS INFORMATION S .000 5.442	6141917 DWARD CO L YSTEM 8 CST NH	INE 0 0	0	0	0	10,081,309	0	
4086431 SR 932/N FROM: NW 87TH AVEN DADE	W 103 ST UE TO: OKEECHOBEE 1 RESURFACING .000 .101	ROAD 4 CST DD CST D1		207,000 32,044		0	0 0	0	
4077591 SR 932/N AT NW 2 AVENUE DADE 87038000 .100	W 103 STREET SAFETY PROJECT 8.650 8.750	4 CST SS	1 1	0	926,852	0	0	0	

.

.

•

r

•

4

PAGE 128

·

03/20/01 03/19/01 Tentative plan	:	STATE TRAN BUDGETI	DEPARTMENT OF NSPORTATION IMI NG DISTRICT 06	PROVEMENT PROGE YEARS: 2002 TH	RAM IRU 2006		PAGE 39 WPAPJ93(JJ)	
**HIGHWAYS**			COUNTY: 87 DADE	3				
ITEM NO *********** DESCRIPTION *********** COUNTY TYPE OF WORK RDWY ID LENGTH BEG PT END PT FEDERAL AID NUMBER	OLD ITEM *********** EXIST/IMP PHASE FUN	ROVE/ADD	2002	2003	2004	2005	2006	
4083031 SR 932/NW 103 STREET FROM NW 6 AVENUE TO NE 6 AVENUE DADE SAFETY PROJECT .000 .000 .000 U-6238-013	0 CST XU	0 0	0	2,530,368	0	0	0	
4075771 SR 932/NW 103RD ST FROM SR 25/OKEECHOBEE RD TO EAST OF W DADE RESURFACING 87038000 3.421 .000 3.421		6 0	0	0	00	1,597,400 132,475	0	1.2
2496401 SR 933/NW 12 AVENUE OVER MIAMI RIVER BR.# 870662 DADE REPLACE MOVABLE SF 87085000 .510 1.994 2.504		4 0	4,964,500	00	00	0 57,902,121	0	
4077381 SR 933/NW 12 AVENUE FROM NW 16 STREET TO NW 27 STREET DADE RESURFACING 87085000 .379 2.699 3.078	6 ( PE DDR PE DIH CST DDR CST DIH		150,000 12,500 0 0	0 0 0 0	0 0 1,104,000 124,200	0 0 0 0 0	0 0 0 0	3
4056591 SR 9336/PALM DR FROM NW 6 AVE TO US 1 DADE RESURFACING 87160000 .656 8.089 8.745	2 CST FHPI	2 0	0	675,524	0	o	0	
4106401 SR 9336/SW 344TH ST. FROM S.W. 192ND AVENUE TO S.W. 182ND DADE RESURFACING	AVENUE			·····	·:	· · · · · · · · · · · · · · · · · · ·		
87160000 1.031 7.058 8.089	2 DIH PE DIH CST DDR CST DIH	2 0	. 0 0 0	0 0 0	25,000 0 0	0 0 0	0 235,800 30,017	/

٠

03/20/01 03/19/01			STATE BUL	E TRAN DGETIN	DEPARTMENT OF NSPORTATION IM NG DISTRICT 06	PROVEMENT PROG YEARS: 2002 T	RAM HRU 2006		PAGE 40 WPAPJ93(JJ)	
TENTATIVE PLAN **HIGHWAYS**			===		COUNTY: 87 DADI		==			
				*****			==			
ITEM NO *********** DESCRI COUNTY RDWY ID LENGTH FEDERAL AID NUMBER	TYPE OF WORK BEG PT END PT	OLD I1 ******* EXIST/ PHASE	'** 'IMPROVE/	ADD	2002	2003	2004	2005	2006	
	'SW 376 ST. AT'L PK TO SW 344TH RESURFACING .000 7.058	STREET 2 CST	2 XA	0	o	0	0	2,605,802	0	1
	IIALEAH EXPY TTO EXPY TO SR 823/N ADD LANES & RECONS 31.229 33.196	TRUCT 4 PE - RRU CST		2	100,000 300,000 0 0	0 0 10,642,337 6,658,812	0 0 0 0	0 0 0 0	0 0 0 0	14
	NE 79 STREET S BLVD. TO E OF SR 9 RESURFACING .000 .689	4 PE	WAY PR 4 DIH DDR DIH	0	0 0 0	0   0 0	50,000 0 0	0 0 0	0 587,142 58,051	ð .
4077121 SR 934/N FROM NW 7TH AVENUE DADE 87080900 .189 U-6230-015 U-6230-014	SAFETY PROJECT	5 PE CST	5 DIH SS	0	100,000	0 0	0 845,196	0	0 0	2
	W 79 STREET ) SR 5/BISCAYNE BLVD RESURFACING 38.580 40.027	4 PE PE CST CST	4 DDR DIH DDR DIH	0	0, 0 0 0 0	0 0 0 0	175,000 87,500 0 0	0 0 0 0 0	0 0 1,148,715 11,708	2

03/20/01 FLORIDA DEPARTMENT OF TRANSPORTATION PAGE 41 STATE TRANSPORTATION IMPROVEMENT PROGRAM WPAPJ93(JJ) 03/19/01 BUDGETING DISTRICT 06 YEARS: 2002 THRU 2006 TENTATIVE PLAN \*\*HIGHWAYS\*\* COUNTY: 87 DADE ITEM NO OLD ITEM COUNTY TYPE OF WORK RDWY ID LENGTH BEG PT END PT EXIST/IMPROVE/ADD FEDERAL AID NUMBER PHASE FUND 2002 2003 2004 2005 2006 -----. . . . . . . -----4076531 SR 944/NW/NE 54 ST. FROM SR 7/NW 7 AVE TO SR 5/US-1/BISC. BLVD. DADE RESURFACING 87250000 1.325 4.497 5.822 4 4 n CST XU 1,059,706 0 0 0 0 ------4056561 SR 953/LE JEUNE RD FROM NW 103 ST TO NW 135 ST DADE RESURFACING 87281000 2.013 9.722 11.735 6 6 0 CST DDR 2,458,700 0 0 ۵ 0 CST DIH 197,806 0 0 n, 0 INC DS 0 170,000 0 n 0 -\_-----. . . . . - - - - -4082231 SR 953/LE JEUNE RD FROM NW 7TH STREET TO SW 8TH STREET DADE SAFETY PROJECT 87028000 .984 2.617 3.601 0 0 0 CST SS 01 0 0 846.522 0 4076331 SR 953/LEJEUNE ROAD FROM SR 5/US1/S DIXIE HWY TO SR 90/SW 8 ST DADE RESURFACING 87281000 2.617 .000 2.617 4 0 CST XU 0 0 0 2,223,381 0 4102911 SR 953/LEJEUNE ROAD RAILROAD SIGNAL DADE .000 .000 .000 0 0 ۵ RRU SR 166,400 0 ۵ 0 0 CST SR 2,000 0 0 n 0 ------4106441 SR 968/SW 1 ST. E/B FROM S.W. 1ST COURT TO SR 5/US-1 DADE RESURFACING 87080000 .689 .000 .689 3 3 0 PE DIH 0 0 25,000 n 0 ĊŜT DDR 0 0 0 0 294,750 CST DIH 0 0 0 0 33,837 - - - - -

1

03/20/01 03/19/01 Tentative plan **Highways**	FLORIDA DEPARTMENT OF TRANSPORTATION STATE TRANSPORTATION IMPROVEMENT PROGRAM BUDGETING DISTRICT 06 YEARS: 2002 THRU 2006 COUNTY: 87 DADE							
ITEM NO ********** DESCRIPTION *********** COUNTY TYPE OF WORK RDWY ID LENGTH BEG PT END PT FEDERAL AID NUMBER	OLD ITEM ********** EXIST/IMPROVE/ADD PHASE FUND	2002	2003	2004	2005	2006		
2502291 SR 968/SW 1ST STREET FROM SW 17TH AVENUE TO SW 2ND AVENUE DADE RESURFACING 87053001 1.570 .781 2.351 U-6158-006 U-6158-006	6114406 2 2 0 CST XA INC XU	2,518,155	0	0	00	0 0	5	
2501941 SR 968/W. FLAGLER ST FROM: SW 69TH AVENUE TO: SW 27TH AVEN DADE RESURFACING 87053000 4.296 1.782 6.078	6114371 NUE 4 4 0 INC ACXA	120,000	o	0	0	0	· · · · · · ·	
4075601 SR 969/MILAM DAIRY FROM N OF BLUE LAGOON TO NW 72ND AVE DADE RESURFACING 87027000 .704 .479 1.183	6 6 0 PE DDR PE DIH CST DDR CST DIH	0 0 0 0	26,300 2,900 0 0	0 0 0 0	0 0 292,321 51,631	0 0 0 0		
2502301 SR 972/CORAL WAY FROM SW 37TH AVENUE TO SW 12TH AVENUE DADE RESURFACING 87054000 2.500 .508 3.008	6114407 3 4 4 0 INC DS	250,000	0	o	0	0	Norma and Anna and Anna an a Anna Anna Anna An Anna Anna	
2502251 SR 973/SW 87 AVENUE FROM SW 128TH STREET TO SW 96TH STREE DADE RESURFACING 87047000 2.110 .327 2.437	6114402 ST 2 2 0 CST XU	o	604,519	0	o	0		
4075871 SR 973/SW 87 AVENUE FROM SR 976/SW 40 ST TO US 41/SR 90/S DADE RESURFACING 87047000 1.991 6.033 8.024	SW 8 ST 4 4 0 CST XU	0	0	0	2,286,906	0		

03/20/01 03/19/01 TENTATIVE PLAN **HIGHWAYS**		PAGE 43 WPAPJ93(JJ)							
ITEM NO ******* DESCR COUNTY RDWY ID LENGTH FEDERAL AID NUMBED		OLD ITEM		2002	2003	2004	2005	2006	
4088171 SR 973/: AT SW 128 STREET DADE 87047000 .025	SW 87 AVENUE SAFETY PROJECT .350 .375	4 4 CST DIH CST DS INC DS	1	11,178 108,675 0	0 0 10,000	0000	0 0 0	0 0 0	
4056481 SR 976/3 FROM E OF SW 87 AV DADE 87044000 2.968	SW 40 STREET VENUE TO E OF SW 57 RESURFACING 3.270 6.238	AVENUE 3 3 CST SS CST XA INC XU	o	143,865 3,217,130 0	0 0 200,000	0 0 0	0 0 0 0	0 0 0	- <b>1</b> (2)
4075841 SR 976/5 FROM 260 FT E OF 5 DADE 87044000 .366	SW 40 STREET SW 38 CT TO SR 5/US RESURFACING 8.100 8.466	-1/S. DIXIE HW 4 4 PE DDR PE DIH CST DDR CST DIH	Y O	0 0 0 0 0	18,900 2,100 0 0	0 0 0 0	0 0 209,709 32,463	0 0 0 0 0	_
2497712 SR 985/K FROM NW 7TH STREET DADE 97072000 .523	NW 107 AVENUE T TO SR 836 ADD LANES & RECON 7.154 7.604	STRUCT 4 4 CST DIH CST DS INC DS	2	43,561 2,931,250 0	0 0 170,000	0 0 0 0	0 0 0	0 0 0	19.1
4076061 SR 985/8 FROM SR 990/SW 104 DADE 87072000 3.004	SW 107 AVENUE 4 STREET TO SW 56 S RESURFACING .000 3.004	T/MILLER DRIVE 4 4 CST XU	0	0	1,966,886	0	0	0	7, 8

,

.

.

 $\mathcal{L}^{2}$ 

.

PAGE 133

03/20/01 03/19/01 Tentative plan	3/19/01 STATE TRANSPORTATION IMPROVEMENT PROGRAM BUDGETING DISTRICT 06 YEARS: 2002 THRU 2006										PAGE 44 WPAPJ93(JJ)		
**HIGHWAYS**						COUNTY: 87 DADS		==					
ITEM NO ********** DESC COUNTY RDWY ID LENGTH FEDERAL AID NUMB	TYPE OF BEG PT					2002	2003	2004	2005	2006			
4068031 SR 986 AT SW 117TH AVEN DADE 87055000 .284 U-6124-004	SAFETY P		8 CST	4 SH	5	735,885	0	0	0	0	10		
4107471 SR 986 © SR 973/SW 87TH DADE 87047000 .911	SAFETY F		4 CST	4 SS	2	0	188,780	0	0	o			
4077581 SR 989 AT SW 211 STREET DADE 87015000 .100	/SW 112 AVE SAFETY F 2.700		7 CST	1 SS	o	o	110,510	0	0	0			
2496142 SR 997, SW272,SW256,SW192 DADE 87150000 1.900	ADD TURN	/136 ST.'S LANE(S) 1.900	INTERS PE ROW ROW CST CST	SECTIONS DIH DIH DS DIH DS DIH DS	5 0	85,000 315,000 782,500 0 0	0 150,000 1,496,200 0 0	0 0 0 0 0	0 0 19,425 1,886,329	0 0 0 0 0 0 0	2 2 1		
4055841 SR 997/ AT S.W. 8TH STREE DADE .000 X-000S-478	KROME AVE ST SAFETY P .000	ROJECT	0 CST	0 SS	o	1,444,650	0	0	0	0	·.		
2496141 SR 997/ FROM US-1 (FLORII DADE 87150000 22.298	(KROME AVEN DA CITY) TO TRANSPOR .000	UE SR 90/TA TATION PL 22.298	6113 MIAMI T ANNING 2 PDE	791 RAIL 0 DIH	D	50,000	0	0	, 0	0			

٠

4

03/20/01 FLORIDA DEPARTMENT OF TRANSPORTATION PAGE 45 STATE TRANSPORTATION IMPROVEMENT PROGRAM WPAPJ93(JJ) 03/19/01 BUDGETING DISTRICT 06 YEARS: 2002 THRU 2006 TENTATIVE PLAN \*\*HIGHWAYS\*\* COUNTY: 87 DADE ITEM NO OLD ITEM COUNTY TYPE OF WORK RDWY ID LENGTH BEG PT END PT EXIST/IMPROVE/ADD FEDERAL AID NUMBER PHASE FUND 2002 2003 2004 2005 2006 -----------. . . . . . . ------ - - - -4106431 SR 997/KROME AVENUE FROM S.W. 299TH STREET TO S.W. 288TH STREET DADE RESURFACING 87150000 .754 3.576 4.330 2 2 0 ΡE DIH 0 0 25,000 0 0 CST DDR 0 0 0 n 294,750 CST DIH 0 0 0 0 33,837 . . . . . . . . . . ----4108401 SRA1A/COLLINS AVE. BETWEEN 31ST STREET AND 32ND STREET DADE TRAFFIC SIGNALS 87060000 .048 5.964 6.012 3 0 0 CST DIH 18,351 0 0 n a CST DS 103,500 O. 0 0 0 ...................... 2511681 SW 2 AVE 6123177 OVER MIAMI RIVER BR# 874262 (SR=8.0) DADE REPLACE MOVABLE SPAN BRIDGE 87100000 .010 .000 .010 2 2 n INC MGBP 0 2,100,000 0 0 0 2501841 TRAFFIC OPERATIONS 6114361 PUSH BUTTON DADE COUNTY DADE MISCELLANEOUS CONSTRUCTION .000 .000 .000 0 0 0 CST DIH 104,240 0) 0 107,345 0 2501842 TRAFFIC OPERATIONS PUSH BUTTONS DADE COUNTY DADE MISCELLANEOUS CONSTRUCTION .000 .000 .000 0 0 ۵ CST DIH 112.031 0 0 0 n C\$T DS 855,200 0 0 0 0 2501843 TRAFFIC OPERATIONS PUSH BUTTON DADE COUNTY DADE MISCELLANEOUS CONSTRUCTION .000 .000 .000 0 a 0 CST DIH 0 0 119,577 0 0 CST DS 0 0 912,800 0 0 \*-----

5

03/20/01 03/19/01	STATE TR	A DEPARTMENT OF ANSPORTATION IM ING DISTRICT 06	PROVEMENT PROGR	AM		PAGE 46 WPAPJ93(JJ)
TENTATIVE PLAN						
**HIGHWAYS**		COUNTY: 87 DAD		=		
12010120		COUNTI: 87 DAD.	5			
ITEM NO COUNTY DESCRIPTION *********************************** COUNTY TYPE OF WORK RDWY ID LENGTH BEG PT END PT	EXIST/IMPROVE/ADD					
FEDERAL AID NUMBER	PHASE FUND	2002	2003	2004	2005	2006
4102941 VARIOUS LOCATIONS DADE RAILROAD SIGNAL .000 .000 .000	0 0 0					
	RRU SR CST SR	27,700 2,000	0 0	0	0	0
DADE	1,937,662,964	695,813,029	438,661,857	242,016,084	219,023,276	342,148,718

•

-

•

03/20/01 FLORIDA DEPARTMENT OF TRANSPORTATION PAGE 47 STATE TRANSPORTATION IMPROVEMENT PROGRAM WPAPJ93(JJ) 03/19/01 BUDGETING DISTRICT 06 YEARS: 2002 THRU 2006 TENTATIVE PLAN \_\_\_\_\_\_ \*\*HIGHWAYS\*\* COUNTY: 99 DIST/ST-WIDE ITEM NO OLD ITEM \*\*\*\*\*\*\*\*\*\*\* DESCRIPTION \* COUNTY TYPE OF WORK RDWY ID LENGTH BEG PT END PT EXIST/IMPROVE/ADD FEDERAL AID NUMBER PHASE FUND 2002 2003 2004 2005 2006 -----------------4054851 COUNTYWIDE OPERATION IMPROVEMENTS DIST/ST-WIDE MISCELLANEOUS CONSTRUCTION .000 .000. 000. 0 0 CST DIH 0 103,875 0 0 0 4054852 COUNTYWIDE OPERATION IMPROVEMENTS DIST/ST-WIDE MISCELLANEOUS CONSTRUCTION .000 .000 .000 0 0 ۵ CST DIH 0 115,699 0 0 0 CST DS 0 883,200 0 0 0 -------4102591 COUNTYWIDE DRAINAGE PUSH BUTTON CONTRACT DIST/ST-WIDE DRAINAGE IMPROVEMENTS .000 .000 .000 0 0 0 CST DIH 108,530 0 0 n 0 CST DS 1,085,290 0 0 0 4102592 COUNTYWIDE DRAINAGE DIST/ST-WIDE DRAINAGE IMPROVEMENTS .000 .000 .000 0 0 n CST DIH 0 0 131,393 0 0 CST DS 0 0 1,157,643 0 0 -----4102593 COUNTYWIDE DRAINAGE DIST/ST-WIDE DRAINAGE IMPROVEMENTS .000 .000 .000 0 0 ۵ CST DIH <u>۵</u> 0 0 0 81,368 CST DS Ω n 0 0 1,236,287 4071121 D/W EXOTIC, ENDANGERED/THREATENED PLANT SURVEY DIST/ST-WIDE PD&E/EMO STUDY .000 .000 .000 0 Û 0 PDE DIH 5,000 5,000 0 0 0 . . . . . .

03/20/01 03/19/01 Tentative plan				51	ATE TRAN BUDGETIN	DEPARTMENT OF SPORTATION IMP G DISTRICT 06	ROVEMENT PROGR YEARS: 2002 TH	RAM HRU 2006		PAGE 48 WPAPJ93(JJ)
**HIGHWAYS**					С	OUNTY: 99 DIST	/ST-WIDE			
ITEM NO ********** DESCRI COUNTY RDWY ID LENGTH FEDERAL AID NUMBER	TYPE OF 1 BEG PT		EXIST	***	VE/ADD	2002	2003	2004	2005	2006
2501022 D/W ITS	MAINTENAN	CE								
DIST/ST-WIDE .000	PERIODIC .000	MAINTENAN .000	CE 0 CST CST	0 DIH DS	o	0	72,050 550,000	0 0	79,450 0	0
2501023 D/W ITS	MAINTENAN	CE								
DIST/ST-WIDE .000	PERIODIC .000	MAINTENAN .000	CE 0 CST CST	Q DIH DS	o	0	0	0	91,700 700,000	0
2506222 D/W PD&E CONSULTANT DIST/ST-WIDE .000	TRAFFIC PD&E/EMO .000		0 PDE PDE	0 DIH DS	0	25,000 150,000	25,000 150,000	25,000 200,000		00
4095211 D/W TRAF	OPS STUD	IES						· · · · · · · · · · · · · · · · · · ·		· · · · · · · · · · · · · · · · · · ·
DIST/ST-WIDE .000	TRAFFIC C	OPS IMPROV .000	EMENT O PE PE	0 DIH DS	0	10,000 200,000	0	0	0 0	0
2507591 DISTRCTW PROJECT MANAGEMENT DIST/ST-WIDE .000	PD&E SCOR	PING UNIT ARY ENGINE .000			o	100,000	100,000	100,000	100,000	0
2506701 DISTRICT ADMINISTRATION DIST/ST-WIDE .000 A-8888-529		AID FATION PLA .000	6119 NNING 0 MSC	888 0 XA	0	57,411	59,133	0	0	0

•

•

.

PAGE 138

1

03/20/01 03/19/01 Tentative plan **Highways**				5	STATE TR BUDGET ======	A DEPARTMENT OF ANSPORTATION IM ING DISTRICT 06 COUNTY: 99 DIS	PROVEMENT PROC YEARS: 2002 1 ====================================	SRAM SHRU 2006 ===		PAGE 49 WPAPJ93(JJ)
RDWY ID LENGTH	TYPE OF WC		EXIS	**** T/IMPI	ROVE/ADD					
FEDERAL AID NUMBER				E FUNI	) 	2002	2003	2004	2005	2006
2486141 DISTRICTW: SKID PROJECTS APPR # DIST/ST-WIDE \$ .000	IDE \$088796 SKID HAZAR .000	D OVERLA	Y O	0024	) 0					
			CST			0	0	83,000	0	0
2486151 DISTRICTWI SAFETY RESERVE APPR DIST/ST-WIDE S	IDE #088796 SAFETY PRO	JECT	611	0025						
.000	.000	. 000	0 PE PE CST CST	SH SS SH SS	• •	420,400 932,000 99,373 231,116	600,000 0 233,773 69,112	887,000 1,863,000 0 269,970	0 1,139,000 888,000 0	0 0 785,000 2,483,000
		SIGN RE	MOVAL	0031 , D-6	0					
			ROW	DIH		80,000	80,000	80,000	80,000	0
			0 PE PE	0 DIH SS	0	6,000 280,000	0	6,000 280,000	0	6,000 280,000
2505991 DISTRICTWI UTILITIES & R.R.AGRE DIST/ST-WIDE M .000		ERVE - AI OUS CONS .000	PPR #(	9809 988717 ION 0 LF		4,000,000	4,000,000	4,000,000	14,000,000	0
2506041 DISTRICTWI VALUE ENGINEERING CC DIST/ST-WIDE P .000		Y ENGINE	6119 ERING 0 PE PE	0 0 0 0 0 0 0 0 0 0 0 0 0 0 0 0 0 0 0	0	30,000 100,000	30,000 125,000	0	0	0

.

.

•

03/20/01 03/19/01 Tentative plan				ST	TATE TRAN BUDGETIN	SPORTATION IMF G DISTRICT 06	TRANSPORTATION PROVEMENT PROGRA YEARS: 2002 TH	RU 2006		PAGE 50 WPAPJ93(JJ)
**HIGHWAYS**					С	OUNTY: 99 DIST	/ST-WIDE			
ITEM NO *********** DESCR COUNTY RDWY ID LENGTH	TYPE OF BEG PT			**** F/IMPRC	DVE/ADD			=		
FEDERAL AID NUMBE	R		PHAS	E FUND		2002	2003	2004	2005	2006
2506051 DISTRIC MISCELLANEOUS PE DIST/ST-WIDE .000	DESIGN CON	ISULTANT IARY ENGIN .000		9815	0					[
			PE CST	DS DS		100,000 50,000	150,000 50,000	300,000 0	0	o o
2506081 DISTRIC AERIAL PHOTOGRAPH DIST/ST-WIDE	Y			9818						
90000000 99.999		ARY ENGIN	EERING 0	0	0	1				
50000000 55.555			PE	DS	Ĭ,	200,000	0	0	0	0
2506101 DISTRIC LANDSCAPE DESIGN DIST/ST-WIDE .000			6119 O PDE PDE CST	0 DIH DS DS	o	50,000 350,000 250,000	50,000 250,000 0	50,000 250,000 250,000	50,000 250,000 0	50,000 250,000 0
2506171 DISTRIC WATER MANAGEMENT DIST/ST-WIDE .000	DISTRICT F	ERMITS ENTAL PER .000	6119 MITS 0 PE	9827 0 DS	. 0	75,000	75,000	75,000	75,000	75,000
2506181 DISTRIC MITIGATION COMPLI DIST/ST-WIDE .000	ANCE MONIT	ORING PRO ENTAL ACT .000	GRAM	9828 0 DIH	0	20,000	20,000	20,000	20,000	20,000
2506221 DISTRIC PD&E CONSULTANT DIST/ST-WIDE .000	PD&E/EMC	5TUDY .000	6119 O PDE PDE	0 DIH DS	0	25,000 150,000	25,000 150,000	25,000 150,000	25,000 150,000	0

•

1

03/20/01 03/19/01 TENTATIVE PLAN **HIGHWAYS**				ST.	FLORIDA ATE TRAN BUDGETIN		PAGE 51 WPAPJ93(JJ)			
ITEM NO ********** DESCRI COUNTY RDWY ID LENGTH FEDERAL AID NUMBER	TYPE OF W BEG PT	vork END PT E	xist	TEM		2002	2003	2004	2005	2006
2506291 DISTRICT PUSH BUTTON DESIGN DIST/ST-WIDE .000	WIDE V CONSULTAN PRELIMINA	NT ARY ENGINEER .000 P	6119 ING 0 E E	0 DIH DS	0	10,000 300,000	0 0	10,000 350,000	0 350,000	0 0
2506331 DISTRICT CONSTRUCTABILITY F DIST/ST-WIDE .000	REVIEW CONS	GULTANT ARY ENGINEER .000	6119 ING 0 E	0 DS	0	250,000	o	0	0	0
2506351 DISTRICT CULTURAL RESOURCE DIST/ST-WIDE .000	ASSESSMENT	T CONSULTANT ENTAL ACTION .000 P		0 0 DIH DS	0	10,000	10,000 200,000	10,000 200,000	10,000 200,000	10,000 200,000
2506491 DISTRICT PERMITS CONSULTANT DIST/ST-WIDE .000		INTAL PERMIT	6119 S 0 DE	859 0 DS	o	150,000	200,000	200,000	200,000	200,000
2506501 DISTRICT TRAFFIC OPS STUDY DIST/ST-WIDE .000	CONSULTANT TRAFFIC E	NGINEERING - 000 P	6119 STUD 0 E E		o	6,000 280,000	0	6,000 300,000	0	0 320,000
2506511 DISTRICT JUNKYARD REGULATIO DIST/ST-WIDE .000	N	MAINTENANCE	6119 0 0W	861 0 DIH	0	20,000	20,000	0	0	0

. .

03/20/01 FLORIDA DEPARTMENT OF TRANSPORTATION PAGE 52 STATE TRANSPORTATION IMPROVEMENT PROGRAM WPAPJ93(JJ) 03/19/01 BUDGETING DISTRICT 06 YEARS: 2002 THRU 2006 TENTATIVE PLAN \*\*HIGHWAYS\*\* COUNTY: 99 DIST/ST-WIDE ITEM NO OLD ITEM COUNTY TYPE OF WORK RDWY ID LENGTH BEG PT END PT EXIST/IMPROVE/ADD FEDERAL AID NUMBER PHASE FUND 2002 2003 2004 2005 2006 ---------------. . . . . . . . 2506521 DISTRICTWIDE 6119862 TRAFFIC OPERATIONS DIST/ST-WIDE PRELIMINARY ENGINEERING .000 .000 .000 0 0 0 1,114,500 PE DIH 1,083,700 1,102,900 1,136,200 1,140,900 2506541 DISTRICTWIDE 6119864 COMMUNITY SAFETY DIST/ST-WIDE SAFETY PROJECT 0 .000 .000 .000 0 0 PE NHTS 30,000 30,000 30.000 30,000 30,000 2506621 DISTRICTWIDE 6119872 TRAFFIC OPERATIONS SAFETY CONSULTANT STUDIES DIST/ST-WIDE TRAFFIC ENGINEERING STUDY .000 .000 .000 0 0 0 PE DIH 35,000 0 0 n PE SS 0 280,000 0 280.000 0 ------2506651 DISTRICTWIDE 6119875 LANDSCAPE BEAUTIFICATION REVIEW CONSULTANT DIST/ST-WIDE LANDSCAPING .000 .000 .000 0 0 0 PDE DIH 10,000 10,000 10,000 10,000 10,000 PDE DS 250,000 250,000 250,000 250,0001 250,000 2506681 DISTRICTWIDE 6119878 MITIGATION SITE MAINTENANCE DIST/ST-WIDE ENVIRONMENTAL ACTION .000 .000 .000 0 0 0 PDE DIH 10.000 0 0 0 PDE DS 400.000 300,000 400,000 300.000 400,000 2506731 DISTRICTWIDE 6119883 PUBLIC INVOLVEMENT CONSULTANT DIST/ST-WIDE PRELIMINARY ENGINEERING .000 .000 .000 0 0 0 PE DS 350,000 350,000 0 0 0 

.

03/20/01 03/19/01 TENTATIVE PLAN **HIGHWAYS**			S	FLORIDA TATE TRAN BUDGETIN		PAGE 53 WPAPJ93(JJ)			
ITEM NO ********** DESCRIP COUNTY RDWY ID LENGTH FEDERAL AID NUMBER	TYPE OF WORK	EXIST	***	OVE/ADD	2002 <sup>.</sup>		2004	2005	2006
2506752 DISTRICTW BRIDGE JOINT REPAIR DIST/ST-WIDE			0 BRRP		0	579,600 55,200	0	0	0 0
. 000			` 0 BRRP		0	. o	57,050 28,525	0 0	000
2506761 DISTRICT CEI SURVEY DIST/ST-WIDE .000	VIDE SPECIAL SURVEYS .000 .000	6119 0 CST	0	o	300,000	o	0	0	o
2506791 DISTRICT MINOR DESIGN CONS. DIST/ST-WIDE .000				0	10,000 400,000 50,000	0 0 0	0 0 0	0 0 0	0 0 0 0
2506801 DISTRICTV ENVIRONMENTAL COMPI DIST/ST-WIDE .000			9890 0 DIH DS	o	10,000 300,000	10,000 300,000	10,000 300,000	10,000 300,000	
2506821 DISTRICT OPERATIONAL STUDIES DIST/ST-WIDE .000		6119 0 PE	0 DS	0	0	200,000	0	200,000	0

03/20/01 FLORIDA DEPARTMENT OF TRANSPORTATION PAGE 54 STATE TRANSPORTATION IMPROVEMENT PROGRAM WPAPJ93(JJ) 03/19/01 BUDGETING DISTRICT 06 YEARS: 2002 THRU 2006 TENTATIVE PLAN \*\*HIGHWAYS\*\* COUNTY: 99 DIST/ST-WIDE ITEM NO OLD ITEM COUNTY TYPE OF WORK RDWY ID LENGTH BEG PT END PT EXIST/IMPROVE/ADD FEDERAL AID NUMBER PHASE FUND 2002 2003 2004 2005 2006 ----------2506841 DISTRICTWIDE 6119900 MINOR PE DESIGN BY CONSULTANT DIST/ST-WIDE PRELIMINARY ENGINEERING .000 .000 .000 0 0 n PE DS 630,000 0 0 0 0 ............. . . . . . . . 2506861 DISTRICTWIDE 6119902 R/W MAPS & SURVEYING DIST/ST-WIDE PRELIMINARY ENGINEERING 000.000.000.000.0 0 PE DS 500,000 500,000 0 0 0 2506931 DISTRICTWIDE 6119909 ENVIRONMENTAL DATA & REPORT CONSULTANT DIST/ST-WIDE RESEARCH .000 .000 .000 0 0 0 PDE DIH 10,000 10,000 10,000 10,000 10,000 PDE DS 250,000 250,000 250,000 250,000 250,000 ----------------2506961 DISTRICTWIDE 6119912 ENGINEERING SURVEY BY CONSULTANT NO.2 DIST/ST-WIDE PRELIMINARY ENGINEERING .000 .000 .000 0 0 0 PE DS 500,000 450,000 0 0 0 -----2506971 DISTRICTWIDE 6119913 TITLE SEARCH PRELIMINARY ENGINEERING DIST/ST-WIDE 90000000 99.999 .000 999.999 0 0 0 PE DS 0 100,000 100,000 0 0 ------2507071 DISTRICTWIDE 6119923 PRELIMINARY ENGINEERING RESERVE DIST/ST-WIDE PRELIMINARY ENGINEERING .000 .000 .000 0 0 0 ΡE ACXU 200,000 0 0 n. PE DIH 273,222 197,852 425,260 1,278,484 2,227,200 PE XA 0 0 0 0 1,000 PE XU 1,098,765 1,000 50,000 0 1,000

03/20/01 03/19/01 TENTATIVE PLAN **HIGHWAYS**				STA B =	TE TRAI	DEPARTMENT OF NSPORTATION IMP NG DISTRICT 06 EXTERNATION COUNTY: 99 DIST	ROVEMENT PROGR. YEARS: 2002 TH ST-FFFFFFFFFFFFFFFFFFFFFFFFFFFFFFFFFFFF	RU 2006 ≏		PAGE 55 WPAPJ93(JJ)
ITEM NO *********** DESCR COUNTY RDWY ID LENGTH FEDERAL AID NUMBE	TYPE OF BEG PT		EXIS	ITEM		2002	2003	2004	2005	2006
2507111 DISTRIC	TWIDE		6119	9927		 		 		
CEI CAT # 088718 DIST/ST-WIDE .000	INSPECT .000	CONSTRUC	TION PRO 0 CST	DJS. 0 DS	0	2,000,000	2,000,000	0	o	0
2507131 DISTRIC R/W SUPPORT SERVI DIST/ST-WIDE .000	CES RESERV	E G/ADMIN. .000		9929 ANCE DIH XL XU	0	217,581 0 0	389,136 0 0	355,720 0 38,998	434,381 155,000 265,819	688,155 0 442,045
2507161 DISTRIC BRRP S.A. AGREEME DIST/ST-WIDE .000	NT RESERVE	NEOUS COL	6119 NSTRUCTI 0 PE CST		o	1,400,000 6,617,569	759,000 1,654,087	314,000 608,200	B34,000 5,595,391	5,006,015 1,658,985
2507171 DISTRIC S.A. CEI SUPPORT DIST/ST-WIDE	RESERVE	CONSTRUC	6119							
.000	.000	.000	0 CST CST CST CST CST CST	0 DIH FHPP SE XA XL XL XU	0	230,310 0 31,650 29,167 0 155,060	833,802 312 90,253 0 26,100	197,577 0 93,399 0 454,116	83,642 0 0 24,924 396,374	41,990 0 0 0 45

•

•

.

.

.

03/20/01 03/19/01 Tentative plan				STA	TE TRAN	SPORTATION IMP	TRANSPORTATION ROVEMENT PROGRA YEARS: 2002 THI	RU 2006		PAGE 56 WPAPJ93(JJ)
**HIGHWAYS**				=		 OUNTY: 99 DIST				
ITEM NO ********* DESCR COUNTY RDWY ID LENGTH FEDERAL AID NUMBE	TYPE OF V BEG PT			ITEM		2002	2003	2004	2005	2006
2507181 DISTRIC S.A. RESURFACING	RESERVE		611	9934		.				
DIST/ST-WIDE .000	RESURFACI	.000	0 CST CST CST CST CST CST	0 ACXU DS Fhpp SN XA XL XL	O	271,000 0 0 0 0 0 0	0 131,000 521,302 0 49,000 566,001 1,119,288	0 0 532,000 1,068,000 64,000 0;	0 500,000 0 600,000	0 15,000,000 0 0 456,000
2507222 DISTRIC S_A. TRAFFICE OPS DIST/ST-WIDE .000 C-4042-261			EERING O PE	0 SS	0	200,000	0	o	0	0
2507231 DISTRIC UTILITY COORDINAT DIST/ST-WIDE	ION PRELIMINA	RY ENGIN	6119 EERING	9939				·····		• • • • • • • • • • • • • • • • •
.000	.000	.000	PE 0	0 DS	0	600,000	o	0	o	0
2507241 DISTRIC MISC. STRUCTURAL 1 DIST/ST-WIDE .000				0 DIH DS	0	0 200,000	50,000 200,000	0	0	0
2507301 DISTRIC MATERIALS TESTING, DIST/ST-WIDE .000					0	250,000	250,000	300.000	300.000	
2507411 DISTRIC CONSULTANT PROJEC DIST/ST-WIDE	r mgt in fi Prelimina		6119 SN			230,000	230,000	300,000	300,000	300,000
.000	.000	.000	0 PE	0 DIH	0	142,280	90,191	35,540		

03/20/01 03/19/01 Tentative plan **Highways**		STATE TRAN BUDGETIN	G DISTRICT 06	ROVEMENT PROGRA YEARS: 2002 THE	RU 2006		PAGE 57 WPAPJ93(JJ)
ITEM NO *********** DESCRIPTION ********** COUNTY TYPE OF WORK	OLD ITEM	******	======	=======================================	=		
RDWY ID LENGTH BEG PT END PT FEDERAL AID NUMBER	EXIST/IMP PHASE FUN		2002	2003	2004	2005	2006
2507421 DISTRICTWIDE PD&E PROJECT MGT DIST/ST-WIDE PRELIMINARY ENGI .000 .000 .000		o o	400,000	468,390	0	1,208,500	1,000,000
2507431 DISTRICTWIDE PLANS REVIEW ROADWAY DESIGN DIST/ST-WIDE PRELIMINARY ENGI .000 .000 .000		o o	316,000	1,182,000	1,567,500	679,500	1,000,000
2507471 DISTRICTWIDE ENGINEERING SUPPORT SERVICES DIST/ST-WIDE PRELIMINARY ENGIN .000 .000 .000		o o	357,833	1,599,489	2,109,000	100,000	0
2507651 DISTRICTWIDE S.A. CEI CONSULTANT APPR #088718 DIST/ST-WIDE FUNDING ACTION .000 .000 .000	6119982 CST BRR CST DS CST FHP CST SE CST SS CST SS CST XA CST XU		112,000 152,287 177,245 200,000 0 425,625	0 351,208 413,738 0 106,823 0 0	0 0 0 0 492,813 0	0 376,823 0 0 0 0 697	0 8,241,420 0 0 0 3,175,136
2507701 DISTRICTWIDE S.A. RIGHT OF WAY PHASES DIST/ST-WIDE FUNDING ACTION .000 .000 .000	6119987 O BND ROW DIR: ROW DS ROW SN ROW SN ROW XA ROW XL ROW XU		2,655,300 0 1,835,395 300,000 318,205 0 207,000	0 1,909,446 4,474,754 4,132 0 422,046 1,521,501	0 0 2,233,498 0 2,454,000 0 2,173,947	1,795,000 0 4,203,000 0 3,955,000 0 2,293,000	0 0 0 0 0 0 0 0 0 0 0 0 0

03/20/01 03/19/01 TENTATIVE PLAN **HIGHWAYS**		S	TATE TRAN BUDGETIN ======= C	SPORTATION IMP G DISTRICT 06 COUNTY: 99 DIST	TRANSPORTATION ROVEMENT PROGRA YEARS: 2002 THI ST-WIDE	RU 2006 =		PAGE 58 WPAPJ93(JJ)
ITEM NO ********** DESCRIPTION ************************************		****			*************	Ξ		
RDWY ID LENGTH BEG PT END PT FEDERAL AID NUMBER		T/IMPR E FUND	OVE/ADD	2002	2003	2004	2005	2006
2507721 DISTRICTWIDE S.A. NON-INTRASTATE CST. APPR #08871 DIST/ST-WIDE FUNDING ACTION	611 7	9989						
.000 .000 .000	0 CST CST CST	0 DS Fhpp Se	o	111,948 131,000 388,664	163,734 562,960 0	306,487	628,299, 0	23,129,622
	CST CST CST	XA XL XU		54,733 171,000	0 885,000 60,000 237,000	106,000 0 479,000 680,519	400,999 0 231,638 2,701,605	0 0 0 3,330,000
2507741 DISTRICTWIDE S.A. RESURFACING CST. APPR #088797 DIST/ST-WIDE RESURFACING	611	9991					·····	· · · · · · · · · · · · · · · · · · ·
.000 .000 .000	0 RRU CST CST CST CST	0 LF DS XA XL XL XU	o	500,000 0 557,117 1,000,000	500,000 0 0 246,001 0	0 396,805 0 2,000 2,079,191	0 616,000 58,000 351,362 36,653	0 0 0 0 0
2507681 DISTRICTWIDE S.A. UTILITY AGREEMENT LOCAL FUNDING DIST/ST-WIDE FUNDING ACTION	612 (BRID	0005 Ges)						
.000 .000 .000	0 CST	0 Lf	0	750,000	0	o	0	0
2507903 DISTRICTWIDE ENHANCEMENT CONSULTANT DIST/ST-WIDE PRELIMINARY ENGINU .000 .000 .000	SERING		0				·····	
	PE PE CST	DIH SE SE		30,000 230,000 50,000	0 0 0	0 0 0	0 0 0	0 0 0
2507904 DISTRICTWIDE ENHANCEMENT CONSULTANT DIST/ST-WIDE PRELIMINARY ENGINI	REDINC							
.000 .000 .000	PE PE CST	0 DIH SE SE	O	0 0 0	30,000 330,000 50,000	0	0 0 0	0

03/20/01 03/19/01 Tentative plan **Highways**			S'	TATE TRA BUDGETI Z=====	NSPORTATION IM NG DISTRICT 06 ====================================		RAM HRU 2006 ==		PAGE 59 WPAPJ93(JJ)
ITEM NO ********** DESCRI COUNTY RDWY ID LENGTH FEDERAL AID NUMBER	TYPE OF WORK BEG PT END PT		***	DVE/ADD	2002	2003	2004	2005	2006
2507905 DISTRICT ENHANCEMENT CONSUL DIST/ST-WIDE .000		EERING 0 PE PE CST	0 DIH SE SE	o	0 0 0	0 0 0	30,000 330,000 50,000	0 0 0	0 0 0
2507906 DISTRICT ENHANCEMENT CONSUL DIST/ST-WIDE .000		EERING O PE PE CST	0 DIH SE SE	o	0 0 0	0 0 0	0 0 0 0	30,000 330,000 50,000	0 0 0 0
2507911 DISTRICT ENHANCEMENT RESERV DIST/ST-WIDE .000				0	1 2	1 2	1 2	1	0
2514662 DISTRICT S.A.INTRASTATE CON DIST/ST-WIDE .000		0 CST CST CST CST CST	0 DS LF XA XU	0	750,000 0 1,239,719	100,000 750,000 0 0	0 0 0 0 0 0	0 0 1,000,000 0	0 0 93,000 0
4056101 DISTRICT TREE RELOCATION DIST/ST-WIDE .000	WIDE VEGETATION MITIGA .000 .000	TION 0 PDE PDE PDE	0 DIH DS	D	10,000 300,000	10,000 300,000	10,000 300,000	10,000 300,000	10,000 350,000

.

•

.

.

PAGE 149

03/20/01 03/19/01 Tentative plan **Highways**			S	TATE TRAN BUDGETIN =======	ISPORTATION IM IG DISTRICT 06 COUNTY: 99 DIS		SRAM CHRU 2006 ===		PAGE 60 WPAPJ93(JJ)
ITEM NO			ITEM			*=*==============			
COUNTY RDWY ID LENGTH FEDERAL AID NUMBER	TYPE OF WO BEG PT E	RK ND PT EXIS	**** T/IMPR E FUND	OVE/ADD	2002	2003	2004	2005	2006
4056143 DISTRIC STRIPING - PHASE E DIST/ST-WIDE .000	TWIDE 3	INTENANCE .000 0 CST CST	0 DIH DS	o	94,448 832,140	0 0	0 0	000	0 0
4056144 DISTRICT STRIPING - PHASE F DIST/ST-WIDE .000	ROUTINE MA	INTENANCE .000 0 CST CST	0 DIH DS	0	0	112,591 859,476	0 0	0	00
4056145 DISTRICT STRIPING - PHASE E DIST/ST-WIDE .000		INTENANCE .000 0 CST CST	0 DIH DS	0	0 0	0	116,278 887,616	0 0	00
4056147 DISTRICT STRIPING - PHASE E DIST/ST-WIDE .000		INTENANCE .000 0 CST CST	0 DIH DS	0	0 0	0 0	000	000	65,226 947,916
4056663 DISTRICT TREE TRIMMING CONT DIST/ST-WIDE .000			0 DIH DS	o	42,880 277,380	0 0	0 0	0	00
4056664 DISTRICT TREE TRIMMING CONT DIST/ST-WIDE .000	RACT PUSH BU		0 DIH DS	o	0	44,349 286,492	0	0.0	0

•

-

03/20/01 FLORIDA DEPARTMENT OF TRANSPORTATION PAGE 61 STATE TRANSPORTATION IMPROVEMENT PROGRAM WPAPJ93(JJ) 03/19/01 BUDGETING DISTRICT 06 YEARS: 2002 THRU 2006 TENTATIVE PLAN \*\*HIGHWAYS\*\* COUNTY: 99 DIST/ST-WIDE ITEM NO OLD ITEM \*\*\*\*\*\*\*\*\*\*\* DESCRIPTION \*\*\*\*\*\*\*\*\*\* \*\*\*\*\*\*\* COUNTY TYPE OF WORK RDWY ID LENGTH BEG PT END PT EXIST/IMPROVE/ADD FEDERAL AID NUMBER PHASE FUND 2002 2003 2004 2005 2006 ------4056665 DISTRICTWIDE TREE TRIMMING CONTRACT PUSH BUTTON DIST/ST-WIDE ROUTINE MAINTENANCE .000 .000 .000 0 0 0 CST DIH 0 0 45,801 0 0 CST DS 0 0 295,872 0 0 ------4073471 DISTRICTWIDE GOVERNMENT LIAISON DIST/ST-WIDE HWY-RECONSTRUCTION .000 .000 .000 0 0 0 PE DS 150,000 150,000 150,000 150,000 0 4083021 DISTRICTWIDE PUBLIC INFORMATION OUT OF D-6 CONSTRUCTION OFFICE DIST/ST-WIDE PRELIMINARY ENGINEERING .000 .000 .000 0 0 0 CST DS 200,000 200,000 0 0 0 4056133 DISTRICTWIDE BRIDGE **REPAIR - PUSH BUTTON** DIST/ST-WIDE DRAINAGE IMPROVEMENTS .000 .000 .000 0 0 0 CST DIH 0 14,431 0 0 0 CST DS 0 1,120,942 0 n 0 4056134 DISTRICTWIDE BRIDGE REPAIR - PUSH BUTTON DIST/ST-WIDE BRIDGE-REPAIR/REHABILITATION .000 .000 .000 0 0 0 CST DIH 0 0 0 135,796 0 CST DS 0 0 0 1,196,441 0 4105131 DISTRICTWIDE CIGP FUND RESERVE DIST/ST-WIDE FUNDING ACTION .000 .000 .000 0 0 0 CST CIGP 5,921,000 13,346,000 0 0 2,670,000 

03/20/01 03/19/01		STA	ATE TRAN	SPORTATION IMP	TRANSPORTATION ROVEMENT PROGRA YEARS: 2002 THI			PAGE 62 WPAPJ93(JJ)
TENTATIVE PLAN **HIGHWAYS**			C	OUNTY: 99 DIST	•			
ITEM NO	OLD			==== <u>=</u> ===============================		ź		
COUNTY TYPE OF WORK RDWY ID LENGTH BEG PT END PT FEDERAL AID NUMBER		T/IMPROV E FUND	/E/ADD	2002	2003	2004	2005	2006
4038501 DISTRICTWIDE PLANS					 I	·····	 	
DIST/ST-WIDE PRELIMINARY ENGIN .000 .000 .000	EERING 0 PE	0 BRRP	0	100,000	100,000	o	0	0
2507761 DISTRICTWIDE SUPPLMT AGRMT/TRAFFIC OP APPROP. CAT. #08871 DIST/ST-WIDE FUNDING ACTION		9993						
.000 .000 .000	0 CST	0 CM	0	39,000	22,000		0	0
2507031 DISTRICTWIDE/RESERVE SUPPLEMENTAL AGRMNTS APPROP.CAT.#088 DIST/ST-WIDE FUNDING ACTION		9919				́		
.000 .000 .000	0 PE PE PE	0 DS FHPP LF	0	331,350 78,500 1,251,520	44,062 470,710 0	1,141,898 0 0	8,497,040 0 0	0
, 	PE PE PE PE	SE SN XA XL		392,999 254,352 0 1,000	0 600,000 0 0	160,999 600,000 2,615,000 877,000	999 532,000 0 6,000	0 471,000 0 1,447,000
	PE	xu		242,704	80,387	631,000	3,010,000	5,579,755
4056146 DISTRICWIDE STRIPING - PHASE B DIST/ST-WIDE ROUTINE MAINTENAN	CE						1	
.000 .000 .000	0 CST CST	0 DIH DS	o	0	0	0	120,175 917,364	0
4056667 DISTRICWIDE TREE TRIMMING CONTRACT PUSH BUTTON DIST/ST-WIDE ROUTINE MAINTENAN	CE							
.000 .000 .000	0 CST	0 DIH	0	0	o	0	0	37,121

٠

03/20/01 03/19/01 TENTATIVE PLAN **HIGHWAYS**				ST	TATE TRAN BUDGETIN	DEPARTMENT OF SPORTATION IMP G DISTRICT 06 DISTRICT 06 OUNTY: 99 DIST	PROVEMENT PROGR YEARS: 2002 TH ST-WIDE	RAM IRU 2006 :=		PAGE 63 WPAPJ93(JJ)
ITEM NO ********* DESCRI COUNTY RDWY ID LENGTH FEDERAL AID NUMBER	TYPE OF BEG PT			***	VE/ADD	2002 '	2003	2004	2005	2006
4056666 DITRICTW TREE TRIMMING CONT DIST/ST-WIDE .000	RACT PUSH	BUTTON MAINTENANC. .000	E O CST CST	0 DIH DS	0	0	0	0	47,336 305,788	0 0
4102651 LEAD ABA DIST/ST-WIDE .000		CONSTRUCTIO	ON PRO 0 CST	)JS. 0 BRRP	0	200,000	· 0	300,000	0	0
	TERMODAL ICTWIDE M FUNDING .000	IC RESERVE	0 PE PE ROW ROW ROW ROW CST CST CST CST CST	0 DS LF XA BNDS DIRS DS SB4 LF TIFI DSB4 LF TIFI XU	0	1,232,429 1,000,000 1,047,620 4,785,100 0 4,785,100 0 1,748,735 0 894,571 10,685,929 6,642,000 0	2,025,000 0 189,906 0 151,810 310,094 422,001 0 0 0 2.197,692 350,000	2,025,000 250,000 0 0 0 0 0 0 6,810,857 19,055,586 501,390 4,750,000 0 0	2,025,000 0 0 0 0 0 0 0 0 0 0 0 0 0 0 0 0 0	
2506481 SR 5/US WETLANDS MITIGATION DIST/ST-WIDE .000	N DADE &	II) MONROE CO'S ENTAL ACTIC .000		0 XA	0	0	0	0	0	1,265,773

03/20/01 03/19/01 Tentative plan **Highways**		STATE TR BUDGET	A DEPARTMENT OF ANSPORTATION IM ING DISTRICT 06 COUNTY: 99 DIS	PROVEMENT PROGR YEARS: 2002 TH	AM RU 2006		PAGE 64 WPAPJ93(JJ)
ITEM NO ********** DESCRIPTION ** COUNTY TYPE OF RDWY ID LENGTH BEG PT FEDERAL AID NUMBER	WORK END PT EX	E===== D ITEM ***** IST/IMPROVE/ADD ASE FUND	2002	2003	* 2004	2005	2006
2506721 SR 5/US-1 "SOUT PUBLIC INVOLVEMENT CONSULT DIST/ST-WIDE PRELIMI .000 .000	ANT NARY ENGINEERIN	0 0 0	0	0	0	0	250,000
DIST/ST-WIDE HIGHWAYS	**	429,755,534 2,367,418,498		61,900,634 500,562,491	75,379,351 317,395,435	120,629,662 339,652,938	90,211,931 432,360,649

•

03/20/01 FLORIDA DEPARTMENT OF TRANSPORTATION PAGE 65 STATE TRANSPORTATION IMPROVEMENT PROGRAM WPAPJ93(JJ) 03/19/01 BUDGETING DISTRICT 06 YEARS: 2002 THRU 2006 TENTATIVE PLAN \*\*TRANSPORTATION PLANNING\*\* COUNTY: 87 DADE ITEM NO OLD ITEM \*\*\*\*\*\*\*\*\*\* DESCRIPTION \*\*\*\*\*\*\*\*\*\*\* \*\*\*\*\*\*\*\* COUNTY TYPE OF WORK RDWY ID LENGTH BEG PT END PT EXIST/IMPROVE/ADD FEDERAL AID NUMBER PHASE FUND 2002 2003 2004 2005 2006 ------2521811 MIAMI-DADE MPO 6592860 PL-112, FY 2002/2003 DADE TRANSPORTATION PLANNING .000 .000 .000 0 0 £. PLN LF 0 259,654 0 0 0 ------2522051 MIAMI-DADE MPO 6592884 UNIFIED PLANNING WORK PGM TRANSPORTATION PLANNING DADE .000 . 000 .000 0 0 0 C-4042-118 PLN LFF B3.000 83,000 83,000 83,000 83,000 C-4042-118 PLN XU 500,000 500,000 500,000 500,000 500,000 2522121 MIAMI-DADE MPO 6592891 PL-112, FY 2001/2002 DADE TRANSPORTATION PLANNING .000 .000 .000 0 n 0 PLN LF 254,902 0 0 0 0 ------4055721 MIAMI-DADE MPO PL-112, FY 2003/2004 DADE TRANSPORTATION PLANNING .000 .000 .000 0 - ೧ n PLN LF 0 0 272,287 0 0 4072131 MIAMI-DADE MPO PL-112, FY 2004/2005 DADE TRANSPORTATION PLANNING .000 .000 .000 0 0 0 PLN LF 0 0 0 144,749 0 -----4102821 MIAMI-DADE MPO PL-112, FY 2005/2006 DADE TRANSPORTATION PLANNING . 000 .000 .000 0 0 0 PLN LF 0 0 0 0 147,772 

.

03/20/01 03/19/01 TENTATIVE PLAN **TRANSPORTATION PLANNING**	STATE TRA BUDGETII	DEPARTMENT OF NSPORTATION IMP NG DISTRICT 06 ====================================	ROVEMENT PROGRA YEARS: 2002 THE	RU 2006		PAGE 66 WPAPJ93(JJ)
	******	======================================	***************	<b>z</b>		
ITEM NO ********** DESCRIPTION *********** COUNTY TYPE OF WORK RDWY ID LENGTH BEG PT END PT FEDERAL AID NUMBER	OLD ITEM ********** EXIST/IMPROVE/ADD PHASE FUND	2002	2003	2004	2005	2006
2521801 TRAFFIC MONITORING AND SITE IMPLEMENTATION DADE TRANSPORTATION ST	6592859					
.000 .000 .000	0 0 0					
A-8888-653	PLN D	75,000	75,000	139,000	144,000	154,000
A-8888-653	PLN XU	500,000	500,000	300,000	300,000	300,000
DADE	6,481,364	1,412,902	1,417,654	1,294,287	1,171,749	1,184,772

· .

.

.

•

03/20/01 03/19/01 TENTATIVE PLAN **TRANSPORTATION P	LANN ING * *		ទា	TATE TRAN BUDGETIN	SPORTATION IMP G DISTRICT 06	TRANSPORTATION PROVEMENT PROGR YEARS: 2002 TH ST-WIDE	AM RU 2006		PAGE 67 WPAPJ93(JJ)
ITEM NO ********** DESCRI COUNTY RDWY ID LENGTH FEDERAL AID NUMBER	TYPE OF WORK BEG PT END PT	EXIST	***	UVE/ADD	2002	2003	2004	2005	2006
2520771 BIKE/PED @ US 1 CORRIDOR DIST/ST-WIDE 99010000 3.000	PLANNING MODAL SYSTEMS PL .000 4.000	6590 LANNING 0 PLN	0	0	100,000	100,000	100,000	100,000	100,000
2520711 DATA COL DIST/ST-WIDE .000	LECTION TRANSPORTATION 9 .000 .000	6590 STATISTIC 0 PLN	s o	0	378,000	416,000	390,000	380,000	380,000
2520741 DISTRICT PLEMO CORRIDOR/FIH DIST/ST-WIDE .000		6590 LANNING 0 PLN	O	0	298,000	297,000	255,000	255,000	255,000
GOV'T PLNG SUPPORT DIST/ST-WIDE	WIDE LOCAL TRANSPORTATION 1 .000 .000	6590 PLANNING 0 PLN	0	o	100,000	100,000	100,000	100,000	100,000
2520731 GROWTH M DIST/ST-WIDE .000	ANAGEMENT TRANSPORTATION 1 .000 .000	6590 PLANNING 0	024	0					
4034871 HPR PROG	RAM	PLN	χυ 	·	100,000	o  	100,000	0	100,000
TRANSPORTATION PLA DIST/ST-WIDE .000	NNING ACTIVITIES TRANSPORTATION 1 .000 .000	PLANNING 0 PLN	0 D	0	14,724	12,252	12,235	11,916	12,094
4034881 HPR PROG DATA COLLECTION AC DIST/ST-WIDE .000	TIVITIE S	STATISTIC 0 PLN	S D	0	10,000	8,000	10,000	, 10,000	10,000

•

03/20/01 03/19/01 TENTATIVE PLAN **TRANSPORTATION PLANNING	* *	STATE TRAI BUDGETIN	NG DISTRICT 06	ROVEMENT PROGRA YEARS: 2002 THR ======= /ST-WIDE	U 2006		PAGE 68 WPAPJ93(JJ)
ITEM NO *********** DESCRIPTION * COUNTY TYPE O RDWY ID LENGTH BEG PT FEDERAL AID NUMBER	F WORK	TEM * * * / IMPROVE/ADD	2002 ·	2003		2005	2006
4034891 HPR PROGRAM SPECIAL PLANNING ACTIVITI DIST/ST-WIDE TRANSP .000 .000	ORTATION PLANNING	0 0 D	5,000	6,000	6,000	6,000	8,000
4081931 LIVEABLE COMMUN /ENHANCEMENTS DIST/ST-WIDE CORRIDO .000 .000 A-8888-714	OR/SUBAREA PLANNING	0 0	50,000	50,000	150,000	170,000	150,000
4081932 LIVEABLE COMMUN /ENHANCEMENTS DIST/ST-WIDE CORRIDO .000 .000	OR/SUBAREA PLANNING	0 0	100,000	200,000	100,000	100,000	0
2520941 MULTI-MODAL PLAI DIST/ST-WIDE MODAL 2 .000 .000 A-8888-450 A-8888-450	SYSTEMS PLANNING .000 0 PLN	045 000 D XU	165,000 100,000	285,000	200,000	155,000 0	165,000 100,000
2520701 PLANNING RESERVI DIST/ST-WIDE CORRIDO .000 .000	DR/SUBAREA PLANNING	5 0 0	242,000	281,000	215,000	240,000	240,000
4103531 PLANS REVIEW/ ANALYSIS DIST/ST-WIDE CORRIDO .000 .000		5 0 0 D 0	140,000	125,000	140,000	160,000	160,000

.

-

03/20/01 03/19/01 Tentative plan **TRANSPORTATION PLANNING**	STATE TRANS BUDGETING  CO	EPARTMENT OF T PORTATION IMPR DISTRICT 06 Y UNTY: 99 DIST/	OVEMENT PROGRA EARS: 2002 THR ====================================			PAGE 69 WPAPJ93(JJ)
ITEM NO *********** DESCRIPTION *************	OLD ITEM					
COUNTY TYPE OF WORK RDWY ID LENGTH BEG PT END PT FEDERAL AID NUMBER	EXIST/IMPROVE/ADD PHASE FUND	2002	2003	2004	2005	2006
4081991 SHORT RANGE PROJECT DEVELOPMENT MANAGEMENT SYSTEM DIST/ST-WIDE URBAN CORRIDOR IMP .000 .000 .000 A-8888-749 A-8888-749	PROVEMENTS 0 0 0 PLN D PLN XU	165,000	115,000 100,000	160,000 0	165,000 100,000	165,000 0
2521111 SYSTEMS PLANNING	6590062			 I		
DIST/ST-WIDE PLANNING MODELS/DA .000 .000 .000	TA UPDATE 0 0 0 PLN D	100,000	100,000	100,000	100,000	100,000
DIST/ST-WIDE PLANNING	10,489,221 16,970,585	2,067,724 3,480,626	2,185,252 3,602,906	2,138,235 3,432,522	2,052,916 3,224,665	2,045,094 3,229,866

03/20/01 03/19/01 TENTATIVE PLAN **MAINTENANCE**	STATE TRANSP BUDGETING		RANSPORTATION DVEMENT PROGRAM SARS: 2002 THRU			PAGE 70 WPAPJ93(JJ)
COUNTY TYPE OF WORK RDWY ID LENGTH BEG PT END PT EX	D ITEM ****** IST/IMPROVE/ADD ASE FUND	2002	2003	2004	2005	2006
2522662 DADE COUNTYWIDE LIGHTING PROGRAM (DDR FUNDS) DADE ROUTINE MAINTENANCE C .000 .000 .000	0 0 0	0	701,100	1,530,900	2,530,900	3,380,000
2516802 SERVICE PATROLS I-95 & SR 836 DADE ITS FREEWAY MANAGEMEN .000 .000 .000 MN	0 0	750,000	750,000	o	0	0
DADE	9,642,900	750,000	1,451,100	1,530,900	2,530,900	3,380,000

.

.

,

03/20/01 03/19/01 Tentative plan **MAINTENANCE**		STA B	TE TRAN	SPORTATION IM G DISTRICT 06	TRANSPORTATION PROVEMENT PROGRA YEARS: 2002 TH F/ST-WIDE	RU 2006		PAGE 71 WPAPJ93(JJ)
ITEM NO *********** DESCRIPTION *********** COUNTY TYPE OF WORK RDWY ID LENGTH BEG PT END PT FEDERAL AID NUMBER	EXIST	TEM		2002	2003	2004	2005	2006
2522761 DISTRICTWIDE SCOUR EVALUATION DIST/ST-WIDE RESEARCH .000 .000 .000 A-NBIS-076	6610 0 MNT	027 0 BRT	0	200,000	326,000	249,823	200,000	150,000
2522771 DISTRICTWIDE SCOUR EVALUATION DIST/ST-WIDE RESEARCH .000 .000 .000 A-NBIS-093	6610 0 MNT	028 0 BRTZ	0	200,000	350,000	200,000	200,475	0
2527321 DISTRICTWIDE LOCAL GOVERNMENT IN-DEPTH BRIDGE INSPECTIO DIST/ST-WIDE SPECIAL SURVEYS .000 .000 .000 A-NBIS-115	6620 N 0 MNT	016 0 BRTZ	o	230,410	0	343,428	0	628,000
2527331 DISTRICTWIDE LOCAL GOVERNMENT IN-DEPTH BRIDGE INSPECTIO DIST/ST-WIDE SPECIAL SURVEYS .000 .000 .000 A-NBIS-116	6620 N 0 MNT	017 BRT	o	216,590	0	158,249	0	472,000
2527191 DISTRICTWIDE MOVABLE BRIDGE INSPECTION DIST/ST-WIDE SPECIAL SURVEYS .000 .000 .000 A-NBIS-106	6612 0 MNT	0 BRT	0	200,000	210,000	220,500	231,525	250,000
DIST/ST-WIDE Maintenance			7,000 9,900	1,047,000 1,797,000	886,000 2,337,100	1, <b>172</b> ,000 2,702,900	632,000 3,162,900	1,500,000 4,880,000

.

÷

1

03/20/01 03/19/01 TENTATIVE PLA **PTO: AVIATI					STA	TE TRANS	SPORTATION IMP 3 DISTRICT 06	TRANSPORTATION ROVEMENT PROGR YEARS: 2002 TH	AM RU 2006		PAGE 72 WPAPJ93(JJ)
	<b>UN</b>				=				=		
ITEM NO ********** D COUNTY RDWY ID LEN FEDERAL AID N	IGTH	TION **** TYPE OF W BEG PT	VORK END PT		ITEM		2002	2003	2004	2005	2006
		E AVIATIO	)N	682	2907				I	·	·
CONCOURSE "G"								1			
DADE	000	CONST/EXE	AND TERM.	INAL FA	ACILITY 0	0		]			
	000		.000	MSC	DDR	U I	ol	0	0	1,900,000	
				MSC	DS		ő	ŏ	ŏl	1, 500, 000	3,500,000
				MSC	$\mathbf{LF}$	ŀ	0	0	ō	1,900,000	3,500,000
4055651 MIA MIC/MIA		E AVIATIO					·····	i- 			
DADE		CONST/EXP									
•	000	.000	.000	0	0	0		_			
				MSC MSC	DDR DS		0	0	11,400,000	2,500,000	0
				MSC	LF		ő	o	11,400,000	0 2,500,000	4,000,000
4102841 MIA CONCOURSE "E"		E AVIATIO	)N				·	 			
DADE		CONST/EXP	AND TERM	INAL FA	ACILITY						
	000	.000	.000	0	0	0					
				MSC	DS		0	0	0	0	3,500,000
				MSC	LF		0	0	0	0	3,500,000
4102851 MIA LOADING BRIDG		E AVIATIC	)N								
DADE		MISCELLAN									
	000	.000	.000	0	0	0					
				MSC MSC	DS LF		0	0	0	0	1,400,000
							· · · · · · · · · · · · · · · · · · ·		0	رن ان	1,400,000
CONCOURSE "J"		AIRPORT		6822				, I			
DADE		CONST/EXP									
•	000	.000	.000	0	0	0					
				MSC MSC	DS LF		0	0	0	0	3,000,000
							••••••••••	•••	۷I	νŀ	3,000,000

•

-

03/20/01 FLORIDA DEPARTMENT OF TRANSPORTATION PAGE 73 STATE TRANSPORTATION IMPROVEMENT PROGRAM WPAPJ93(JJ) 03/19/01 BUDGETING DISTRICT 06 YEARS: 2002 THRU 2006 TENTATIVE PLAN \*\*PTO: AVIATION\*\* COUNTY: 87 DADE ITEM NO OLD ITEM \*\*\*\*\*\*\*\*\*\* DESCRIPTION \*\*\*\*\*\*\* \*\*\*\*\* COUNTY TYPE OF WORK RDWY ID LENGTH BEG PT END PT EXIST/IMPROVE/ADD FEDERAL AID NUMBER PHASE FUND 2002 2003 2004 2005 2006 2540561 MIAMI-MIA AIRPORT 6822940 LAND ACOUISITION DADE RIGHT OF WAY ACQUISITION .000 .000 .000 0 0 0 ROW DDR 3,000,000 0 0 0 0 ROW DS 3,800,000 n 0 0 0 ROW LF 3,800,000 3,000,000 0 0 0 2540981 MIAMI-MIA AIRPORT 6822982 NORTHSIDE RUNWAY DADE CONSTRUCT/EXTEND RUNWAY .000 .000 .000 0 0 O. MSC DS 3,500,000 3,000.000 0 3,000,000 0 MSC FAA 21,000,000 18,000,000 0 18,000,000 0 MSC  $\mathbf{LF}$ 3,500,000 3,000,000 0 3,000,000 0 -----2541071 MIAMI-MIA AIRPORT 6822991 NORTHSIDE RUNWAY DADE CONSTRUCT/EXTEND RUNWAY . 000 .000 .000 0 0 0 MSC DS 6,650,000 0 0 2,000,000 0 MSC FAA 13,300,000 0 0 4,000,000 0 MSC LF 6,650.000 0 0 2,000,000 0 - - - -2541121 MIAMI-MIA AIRPORT 6822996 CONCOURSE "F" RENOVATIONS DADE CONST/EXPAND TERMINAL FACILITY .000 .000 .000 0 0 0 MSC DDR 0 3,558,000 0 2,000,000 0 MSC DS0 2,442,000 0 0 MSC LF 0 6,000,000 0 2.000.000 0 2541671 MIAMI-MIA AIRPORT 6823096 MIDFIELD TAXIWAYS PHASE III DADE CONSTRUCT/EXTEND RUNWAY .000 .000 .000 0 0 0 MSC DDR 0 3,600,000 0 0 £ MSC DS 0 n 0 3,600,000 0 MSC  $\mathbf{LF}$ 0 3,600,000 0 3,600,000 0 -----DADE 217,000,000 62,200,000 49,200,000 22,800,000 52,000,000 30,800,000

03/20/01 03/19/01 TENTATIVE PLAN **PTO: AVIATION**	STATE TRAN BUDGETIN ========	NSPORTATION IMF NG DISTRICT 06 COUNTY: 99 DIST	-	RU 2006 =		PAGE 74 WPAPJ93(JJ)
ITEM NO ********** DESCRIPTION ********* COUNTY TYPE OF WORK RDWY ID LENGTH BEG PT END PT FEDERAL AID NUMBER	OLD ITEM	2002	2003	2004	2005	2006
2539181 DIST WIDE AVIATION ADMINISTRATION DIST/ST-WIDE PUBLIC TRANS IN .000 .000 .000	6820005 -HOUSE SUPPORT 0 0 0 MSC D	50,000	50,000	50,000	50,000	o
2543921 DISTRCTWIDE AVIATION SAFETY DIST/ST-WIDE PUBLIC TRANS IN .000 .000 .000	6829048 -HOUSE SUPPORT 0 0 0 MSC D	20,000	20,000	25,000	25,000	25,000
2543871 DISTRICTWDE AVIATION DIST/ST-WIDE AIRPORT PE/DESIG .000 .000 .000	6829025 GN & ENGR. 0 0 0 MSC D	25,000	25,000	30,000	30,000	30,000
DIST/ST-WIDE AVIATION	455,000 217,455,000	95,000 62,295,000	95,000 49,295,000	105,000 22,905,000	105,000 52,105,000	55,000 30,855,000

· .

03/19/01 Tentative plan **PTO: Rail**				SI	TATE TRAN BUDGETIN	SPORTATION I	F TRANSPORTATI MPROVEMENT PRO 6 YEARS: 2002 . ====================================	GRAM	4.		GE Apj93
ITEM NO			OLD I				===============	***			
************* DESCRI			******	***							
COUNTY RDWY ID LENGTH FEDERAL AID NUMBER	TYPE OF BEG PT R	WORK END PT		/IMPRC FUND	OVE/ADD	2002	2003	2004	<sup>***</sup> 2005		2006
4109751 TOP-CSX TWO DEPARTURE DADE			TRACKS		.	* (Pend	ing Legisla	tive Appr	roval)		
. 000	.000	. 000	0 MSC	0 TOP	0	2,680,000	0		0	o	
DADE				2,6	80,000	2,680,000	0		0	0	
DADE											

•

.

-

03/20/01 03/19/01 TENTATIVE PLAN **PTO: RAIL** ITEM NO	IPTION **********	OLD ITER	STATE TRAN BUDGETIN ======== C ==========================	SPORTATION IME G DISTRICT 06 COUNTY: 99 DIST	TRANSPORTATION PROVEMENT PROGRA YEARS: 2002 THI C/ST-WIDE	RU 2006 =		PAGE 76 WPAPJ93(JJ)
COUNTY RDWY ID LENGTH FEDERAL AID NUMBE	TYPE OF WORK BEG PT END PT		PROVE/ADD	2002	2003	2004	2005	2006
2544391 D/W INT ADMINISTRATION DIST/ST-WIDE .000	ERMODAL/RAIL PUBLIC TRANS IN .000 .000	6839903 HOUSE SUPPO MSC D		40,000	50,000	50,000	50,000	0
2544401 D/W INT PLANNING DIST/ST-WIDE .000	ERMODAL/RAIL PUBLIC TRANS IN- .000 .000	6839904 HOUSE SUPPO 0 MSC D		20,000	20,000	20,000	20,000	20,000
2544411 D/W INT GRANTS MANAGEMENT DIST/ST-WIDE .000	ERMODAL/RAIL PUBLIC TRANS IN- .000 .000	6839905 HOUSE SUPPO MSC D		20,000	20,000	30,000	30,000	30,000
2544421 D/W INT SAFETY DIST/ST-WIDE .000	ERMODAL/RAIL PUBLIC TRANS IN .000 .000	6839906 HOUSE SUPPO MSC D		20,000	30,000	30,000	30,000	30,000
DIST/ST-WIDE RAIL			560,000 3,240,000	100,000 2,780,000	120,000 120,000	130,000 130,000	130,000 130,000	80,000 80,000

•

•

•

03/20/01 03/19/01 Tentative plan **PTO: SEAPORT**		STATE TRA BUDGETI =======	NSPORTATION IM NG DISTRICT 06 COUNTY: 99 DIS	,	АМ		PAGE 77 WPAPJ93(JJ)
ITEM NO	OLD IT		=======================================		=		
COUNTY TYPE OF RDWY ID LENGTH BEG PT FEDERAL AID NUMBER	WORK	IMPROVE/ADD	2002	2003	2004	2005	2006
2544571 DISTRCTWIDE SEAPC ADMINISTRATION DIST/ST-WIDE PUBLIC 2 .000 .000	TRANS IN-HOUSE SUP .000 0		35,000	45,000	50,000	50,000	0
2544581 DISTRCTWIDE SEAPO PLANNING DIST/ST-WIDE PUBLIC 1 .000 .000	TRANS IN-HOUSE SUP		15,000	25,000	30,000	30,000	30,000
2544601 DISTRCTWIDE SEAPO TECHNICAL ASSISTANCE DIST/ST-WIDE PUBLIC T .000 .000	TRANS IN-HOUSE SUP	-	15,000	20,000	30,000	30,000	30,000
DIST/ST-WIDE SEAPORT		435,000 435,000	65,000 65,000	90,000 90,000	110,000 110,000	110,000 110,000	60,000 60,000

•

03/20/01 03/19/01 TENTATIVE PLAN **PTO: TRANSIT**		S'	FATE TRAN BUDGETI ======	DEPARTMENT OF NSPORTATION IMP NG DISTRICT 06 SECONTY: 87 DADE	ROVEMENT PROGRA YEARS: 2002 THI	RU 2006 =		PAGE 78 WPAPJ93(JJ)
ITEM NO ********** DESCRI COUNTY RDWY ID LENGTH FEDERAL AID NUMBER	TYPE OF WORK BEG PT END PT	OLD ITEM *********** EXIST/IMPRO PHASE FUND	OVE/ADD	2002	2003	2004	2005	2006
4096411 BCT/RT 2 FROM BROWARD COUNT DADE .000	2 EXTENSION Y LINE TO GOLDEN TRANSIT SERVICE .000 .000			325,000 108,333	000	0	000	0
4051381 CITY OF (LOCAL TRANSIT CIF DADE .000		DEMONSTRATION 0 0 MSC DS MSC LF	0	100,000 100,000	000	0	0	0 0
4096371 MDTA/FLA FROM WEST MIAMI-DA DADE .000	GLER MAX DE TO MIAMI BEACH URBAN CORRIDOR I .000 .000	MPROVEMENTS 0 0 MSC DDR MSC DS	0	250,000 200,000	0 0	0	000	0
4096381 MDTA/INT FROM SOUTHWEST BRC DADE .000	ERCO TRANSIT WARD CO TO OKEECH TRANSIT SERVICE .000 .000		0	40,000 40,000	0	000	0	0
2534991 MDTA/S M TRANSIT CORRIDOR D DADE .000	IA DADE BSWY EV URBAN CORRIDOR II .000 .000	6810309 MPROVEMENTS 0 0 MSC DS	o	450,000	0	0	0	0
4055481 MDTA/S M FROM S.W. 112 AVEN DADE .000 A-FTAX-006	IA DADE BSWY UE TO S.W. 344 ST BUS PREFERENCE L .000 .000		O	11,868,131	0	o	o	0

· ·

•

03/20/01 FLORIDA DEPARTMENT OF TRANSPORTATION PAGE 79 STATE TRANSPORTATION IMPROVEMENT PROGRAM WPAPJ93(JJ) 03/19/01 BUDGETING DISTRICT 06 YEARS: 2002 THRU 2006 TENTATIVE PLAN \*\*PTO: TRANSIT\*\* COUNTY: 87 DADE ITEM NO OLD ITEM \*\*\*\*\*\*\*\*\*\*\* DESCRIPTION \*\*\*\*\*\*\*\*\*\* \*\*\*\*\*\*\* COUNTY TYPE OF WORK RDWY ID LENGTH BEG PT END PT EXIST/IMPROVE/ADD FEDERAL AID NUMBER PHASE FUND 2002 2003 2004 2005 2006 -----4082991 MDTA/S MIA DADE BSWY AT SW 244 STREET PARK & RIDE LOT CONSTRCTN DADE PARK AND RIDE LOTS .000 .000 .000 0 0 0 MSC DS 104.308 Û. 0 0 0 MSC LF 104,308 0 0 0 0 4096391 MDTA/S MIA DADE BSWY BUSWAY MAX & BUSWAY LOCAL ROUTES DADE TRANSIT SERVICE DEMONSTRATION .000 .000 .000 0 0 0-MSC DDR 300,000 0 n n n MSC LF 300,000 0 0 0 0 - - - -4105121 MDTA/S MIA DADE BSWY • (BUS PURCHASE) DADE PURCHASE VEHICLES/EQUIPMENT .000 .000 .000 0 0 0 MSC CIGP 1,000,000 0 0 0 0 MSC 1,000,000 FTA 0 0 n 0 4096401 MIAMI BCH ELECTRWAVE COLLINS AVENUE ROUTE DADE TRANSIT SERVICE DEMONSTRATION .000 .000 .000 0 0 0 DDR MSC 150,000 0 n 0 0 MSC LF150,000 0 0 0 0 ------------2535151 MIAMI BEACH 6810341 ELECTROWAVE OPERATIONAL SUPPORT DADE TRANSIT SERVICE DEMONSTRATION .000 .000 .000 Ó 0 0 A-FTAX-006 MSC 600,000 CM 0 0 n A-FTAX-006 MSC LF 800,000 650,000 650.000 650,000 1,000,000 2533111 MIAMI-DADE CO - MDTA 6810115 FTA SECTION 5307 PARK AND RIDE LOTS DADE .000 .000 .000 0 0 0 MSC DS 130.831 O. 0 0 0 MSC  $\mathbf{LF}$ 130,831 0 0 0 0 

.

03/20/01 03/19/01 Tentative plan **PTO: Transit**		STA E =	ATE TRAN BUDGETIN ====================================	VSPORTATION IM NG DISTRICT 06 COUNTY: 87 DAD		RU 2006 =		PAGE 80 WPAPJ93(JJ)
ITEM NO ********** DESCRIPTION ******* COUNTY TYPE OF WORK RDWY ID LENGTH BEG PT END FEDERAL AID NUMBER	PT EXIST	ITEM		2002	2003	≖ 2004	2005	2006
2533121 MIAMI-DADE CO - MDTA FTA SECTION 5307/5309 DADE PURCHASE VEHI .000 .000 .0	6810 CLES/EQUIPN 00 0 MSC MSC		0	49,289,000 5,131,000	0	0	0	0
2533251 MIAMI-DADE CO - MDTA STATE TRANSIT BLOCK GRANT DADE OPERATING FOR .000 .000 .0	6810 FIXED ROUT 00 0 MSC MSC MSC		0	2,752,688 12,000,983 14,753,672	0 0 0	0	0	0
	6810 CE DEMONSTR 00 0 MSC MSC		0	190,000 190,000	0	000	0	0
2535541 MIAMI-DADE CO - MDTA STATE TRANSIT BLOCK GRANT DADE OPERATING FOR .000 .000 .0			0	0	16,160,805 16,160,805	0 0	000	0
2535571 MIAMI-DADE CO - MDTA FTA SECTION 5307/5309 DADE CAPITAL FOR F .000 .000 .00	6810 IXED ROUTE DO O MSC MSC	402 0 FTA LF	D	0 0	53,891,000 5,000,000	0	0	00

-

03/20/01 03/19/01 Tentative plan **PTO: Transit**	STATE TRA BUDGET	A DEPARTMENT OF ANSPORTATION IMP ING DISTRICT 06 COUNTY: 87 DADE	PROVEMENT PROGR YEARS: 2002 TH	AM RU 2006 =		PAGE 01 WPAPJ93(JJ)
ITEM NO ********** DESCRIPTION ********* COUNTY TYPE OF WORK RDWY ID LENGTH BEG PT END PT FEDERAL AID NUMBER	OLD ITEM		2003	= 200 <b>4</b>	2005	2006
4055541 MIAMI-DADE CO - MDTA STATE TRANSIT BLOCK GRANT DADE OPERATING FOR F .000 .000 .000		0 0 0	0 0 0	5,546,023 11,118,233 16,664,257	0 0 0	0 0 0
4074621 MIAMI-DADE CO - MDTA STATE TRANSIT BLOCK GRANT DADE OPERATING FOR F .000 .000 .000		0 0 0 0	0 0 0	0 0 0	2,000,000 14,664,256 16,664,257	0 0 0
4074641 MIAMI-DADE CO - MDTA FTA SECTION 5307/5309 DADE CAPITAL FOR FIX .000 .000 .000		0 0	0	57,753,000 5,000,000	0 0	0 0
4074651 MIAMI-DADE CO - MDTA FTA SECTION 5307/5309 DADE CAPITAL FOR FIX .000 .000 .000		0 0	0	0	61,880,000 5,000,000	00
4096541 MIAMI-DADE CO - MDTA STATE TRANSIT BLOCK GRANT DADE OPERATING FOR F .000 .000 .000		000	0	0 0	0 0	17,243,226 17,243,226

03/20/01 03/19/01 TENTATIVE **PTO: TR					S	TATE TRAN BUDGETIN	SPORTATION IN IG DISTRICT 06 SEEEEEEEEEEEEEEEEEEEEEEEEEEEEEEEEEEEE		GRAM THRU 2006 ===		PAGE 82 WPAPJ93(JJ)
ITEM NO ********* COUNTY RDWY ID FEDERAL A	LENGTH	TYPE OF BEG PT	WORK END PT	EXIS	* * * *	OVE/ADD	2002	2003	2004	2005	2006
4096551 FTA SECTI( DADE		ADE CO - CAPITAL .000	MDTA FOR FIXED .000	ROUTE 0 MSC MSC	0	0	0 0	0 0	0	0 0	9,544,456 2,386,114
4096561 FTA SECTIO DADE	ON 5307		MDTA FOR FIXED .000	ROUTE 0 MSC MSC	0 FTA LF	o	000	0 0	0	0	46,996,678 11,749,169
4105741 BIKE RACKS DADE	S ON BUSE .000	S PURCHAS .000	E VEHICLES, .000	/EQUIPA 0 MSC	0	0	168,000	0	0	0	0
	MIAMI-DA DN 5303	ADE CO - 1 PTO STUI .000	MPO	681( 0 PLN PLN PLN PLN	)117 0 DS DU LF	0	99,278 794,225 99,278	0 0 0		0 0 0	0
2535561 FTA SECTIC DADE	DN 5303	DE CO - I PTO STUI .000		6810 0 PLN PLN PLN PLN	0401 DS DU LF	0	0 0 0	99,501 796,006 99,501	0	0 0 0	0 0 0

•

03/20/01     FLORIDA DEPARTMENT OF TRANSPORTATION     PAG       03/19/01     STATE TRANSPORTATION IMPROVEMENT PROGRAM     WPA       03/19/01     BUDGETING DISTRICT 06 YEARS: 2002 THRU 2006       TENTATIVE PLAN     ====================================											
ITEM NO ********** DESCRI COUNTY RDWY ID LENGTH FEDERAL AID NUMBER	TYPE OF V BEG PT		OLD I ••••••••• EXIST PHASE	**** ['/IME	PROVE/ADD		2003	2004	2005	2006	
4055571 MIAMI-DA FTA SECTION 5303 DADE .000	DE CO - ME PTO STUDI .000		0 PLN PLN PLN PLN	DS DU LF	0 0	0 0 0 0	0	99,501 796,006 99,501	99,501 796,006 99,501	0 0 0	
4096421 MIAMI-DA FTA SECTION 5303 DADE .000	DE CO - ME PTO STUDI .000		0 PLN PLN PLN	DS DU LF	0 0	0	0 0 0	0 0 0	0 0 0	99,501 796,006 99,501	
2535481 MIAMI-DA COMMUTER SERVS OF DADE .000 C-4042-254	DE COUNTY S FLA. COMMUTER .000	TRANS. .000			0 0	750,000	0	0	0	0	
4096521 MIAMI-DA TMA SUPPORT DADE .000	DE COUNTY COMMUTER .000	TRANS. .000			0 0	100,000 100,000			000	00	
4051331 MIAMI-DA AGENCY (GUIDEWAY B DADE .000 A-FTAX-006 A-FTAX-006 A-FTAX-006		ECTION	IMPROVEME		0 0	250,000 0 750,000	250,000 0 750,000	0	0	0 250,000 750,000	

•

03/20/01 03/19/01 Tentative plan **PTO: Transit**	03/19/01 STATE TRANSPORTATION IMPROVEMENT PROGRAM W BUDGETING DISTRICT 06 YEARS: 2002 THRU 2006 **PTO: TRANSIT** COUNTY: 87 DADE										
COUNTY TYPE OF WORK RDWY ID LENGTH BEG PT END PT EXIST			2003	2004	2005	2006					
4096531 SO FLA COMM SERVICES REGIONAL RIDESHARING ORG DADE COMMUTER TRANS. ASSISTAN .000 .000 .000 0 PLN PLN	NCE 0 0 DDR DS	550,000 0	0 550,000	000	000	0					
4101371 SO FLA COMM SERVICES RIDESHARE MARKETING IN MIAMI-DADE COUNTY DADE COMMUTER TRANS. ASSISTAN .000 .000 .000 0 PLN PLN	1CE 0 0 CM XU	0	500,000 0	0 550,000	600,000	0					
2535361 SOUTH FL VANPOOL 6810 PURCHASE VANS FOR VAN LEASING PROGRAM DADE PURCHASE VEHICLES/EQUIPM .000 .000 .000 0 MSC MSC		500,000	300,000	0 250,000	0 250,000	0 250,000					
4105581 SOUTH FL VANPOOL MARKETING MIAMI-DADE, BROWARD, PALM BEACH DADE COMMUTER TRANS. ASSISTAN .000 .000 .000 0 MSC MSC	ICE 00 CM XU	100,000 0	100,000 0	0 100,000	0 100,000	0 100,000					
4109761 TOP-METROMOVER REALIGNMENT IN DOWNTOWN MIAMI DADE FIXED GUIDEWAY IMPROVEME .000 .000 .000 0 MSC	INTS 0 0 TOP	<b>* (Pen</b> 480,000	ding Legisla	tive Approv	<b>7al)</b>						
DADE	514,745,403		95,507,618			108,507,877					

D3/20/01 D3/19/01 FENTATIVE PLAN **PTO: TRANSIT**		5	FLORIDA STATE TRAN BUDGETIN =======		PAGE 85 WPAPJ93(JJ)			
ITEM NO ********** DESCR COUNTY RDWY ID LENGTH FEDERAL AID NUMBE	TYPE OF WORK BEG PT END PT	OLD ITEM *********** EXIST/IMP PHASE FUN		2002	2003	2004	2005	2006
4093231 ADA TRA UPDATE DIST/ST-WIDE .000	NSITION PLAN PTO STUDIES .000 .000	0 PLN D PLN DS	0 0	450,000 10,000	000	000	0	0 0
4096431 D/W TRA CAPITAL PROGRAM DIST/ST-WIDE .000	NSIT URBAN CAPITAL FOR FIXED .000 .000		0 0	0 0	318,925 318,925	0	00	0
4069071 DISTRIC SECTION 5310 DIST/ST-WIDE .000	TWIDE PURCHASE VEHICLES .000 .000		0 0	0 0 0	65,554 524,428 65,554	0 0 0 0	65,554 524,428 65,554	0 0 0
4096361 DISTRIC SECTION 5310 DIST/ST-WIDE .000	TWIDE PURCHASE VEHICLES, .000 .000		o o	0 0 0 0	0 0 0	0 0 0 0	0 0 0	65,554 524,428 65,554
4106601 DISTRIC TRANSPORTATION CO DIST/ST-WIDE .000	TWIDE PUBLIC NSULTANT PTO STUDIES .000 .000	0 PLN D PLN DS	0 0	0	450,000 150,000	450,000 150,000	450,000 150,000	450,000 150,000
2538911 DISTRIC DIST/ST-WIDE .000	TWIDE TRANSIT PUBLIC TRANS IN-H .000 .000		т 0 0	20,000	20,000	25,000	25,000	25,000

03/20/01 03/19/01 TENTATIVE PLAN **PTO: TRANSIT**	₩ 10 2006	PAG WPA							
ITEM NO ********** DESCRI COUNTY	PTION ******* TYPE OF WORK		ITEM ****		**====		:		
RDWY ID LENGTH FEDERAL AID NUMBER	BEG PT END	PT EXIS	T/IMPRO E FUND	OVE/ADD	2002	2003	2004	2005	2006
2538921 DISTRICT	WIDE TRANSIT	681	9026	·					
DIST/ST-WIDE .000	PUBLIC TRANS	IN-HOUSE S DOO O MSC	0	0	25,000	25,000	30,000	30,000	30,000
2538931 DISTRICT	WIDE TRANSIT	681	9027						·
DIST/ST-WIDE .000	PUBLIC TRANS	IN-HOUSE S 000 0 MSC	0	0	15,000	15,000	20,000	20,000	20,000
	WIDE TRANSIT	681	9033					·····	 1
MOTION SUPPORT DIST/ST-WIDE .000	PUBLIC TRANS	IN-HOUSE S 000 0 MSC	UPPORT 0 D	0	21,000	21,000	25,000	25,000	25,000
2539031 DISTRICT	WIDE TRANSIT	681	9039					· · · · · · · · · · · · · · · · · · ·	
DIST/ST-WIDE .000	PUBLIC TRANS	IN-HOUSE SI 000 0 MSC	0	0	25,000	25,000	30,000	30,000	30,000
2539081 DISTRICT SPECIAL PROJECTS	WIDE TRANSIT	681	9047			 l			· <b></b>
DIST/ST-WIDE	PUBLIC TRANS								
.000	.000 .0	00 0 MSC	0 D	0	50,000	50,000	50,000	50,000	o
2539161 DISTRICT SECTION 5310 DIST/ST-WIDE .000	PURCHASE VEHI	00 0	IENT 0	0					
		MSC MSC MSC	DS DU LF		65,400 523,200 65,400	0 0 0	0 0 0	0 0 0	0 0 0

03/20/01 03/19/01 Tentative plan **PTO: TRANSIT**		FLORIDA DEPARTMENT OF TRANSPORTATION STATE TRANSPORTATION IMPROVEMENT PROGRAM BUDGETING DISTRICT 06 YEARS: 2002 THRU 2006 COUNTY: 99 DIST/ST-WIDE										
ITEM NO ********** DESCR: COUNTY RDWY ID LENGTH FEDERAL AID NUMBER	TYPE OF BEG PT			*** /IMPF	ROVE/ADD	2002	2003	=≖ 2004	2005	2006		
4096461 TRANSIT CAPITAL PROGRAM DIST/ST-WIDE .000		FOR FIXED .000	ROUTE 0 MSC MSC	DS LF	0 0	296,425 296,425	0	0	000	0 0		
4055551 VARIOUS SECTION 5310 DIST/ST-WIDE .000	NON - PROFI PURCHASE .000	T VEHICLES/ .000	EQUIPM 0 MSC MSC MSC		). 0	0 0 0	0 0 0	65,554 524,428 65,554	0 0 0 0	0 0 0		
DIST/ST-WIDE TRANSIT					308,844 ,054,247	2,002,850 109,302,716	2,049,386 97,557,004	1,435,536 101,062,057	1,435,536 105,239,057			

म् सन्दर्भाष



an e

03/20/01 03/19/01 TENTATIVE PLAN **PTO: INTERMODAL**	STATE TRANS BUDGETING	EPARTMENT OF TRANSI PORTATION IMPROVEME DISTRICT 06 YEARS UNTY: 87 DADE	ENT PROGRAM	PAGE 88 WPAPJ93(JJ)
ITEM NO	OLD ITEM	=============================	*==3=======	
COUNTY TYPE OF WORK				
RDWY ID LENGTH BEG PT END PT FEDERAL AID NUMBER	EXIST/IMPROVE/ADD PHASE FUND	2002 200	03 2004	2005 2006
4084892 CITY OF HOMESTEAD URBAN TRANSIT VILLAGE DADE TRANSIT IMPROVEMEN	177			
DADE TRANSIT IMPROVEMEN .000 .000 .000	MSC SE	250,000	0 0	olool
4084511 TRIRAIL DOUBLE TRACK SEGMENT # 5 FULL FUNDING GRANT AGREE DADE FUNDING ACTION	ment			
.000 .000 .000	O O O CST XU	o	0 0	1,500,000 1,500,000
DADE	3,250,000	250,000	0 0	1,500,000 1,500,000

•

.

03/20/01 03/19/01 TENTATIVE PLAN **PTO: INTERMODAL**	STATE TRANSI BUDGETING	EPARTMENT OF TRANS PORTATION IMPROVEM DISTRICT 06 YEARS JNTY: 99 DIST/ST-W	ENT PROGRAM : 2002 THRU 2006	PAGE 89 WPAPJ93(JJ)
ITEM NO ********** DESCRIPTION *********** COUNTY TYPE OF WORK RDWY ID LENGTH BEG PT END PT FEDERAL AID NUMBER	OLD ITEM ********** EXIST/IMPROVE/ADD PHASE FUND	2002 20	03 2004	2005 2006
2544471 INTERMODAL DEVELOPMT PROGRAM RESERVE DIST/ST-WIDE TRANSIT IMPROVEME .000 .000 .000	6839911 NT 0 0 0 CST DS	. 0 1,	272,817 2,573,709	1,725,979 2,886,753
4071911 SFRC-DBL TRACK SEG#5 FULL FUNDED GRANT JPA W/ TRI-RAIL/CS DIST/ST-WIDE RAIL IMPROVEMENT .000 .000 .000 A-FTAX-004	X 0 0 0 CST CM	0 5,	000,000 0	0 0
DIST/ST-WIDE Intermodal	13,459,258 16,709,258		272,817 2,573,709 272,817 2,573,709	1,725,979 2,886,753 3,225,979 4,386,753

• •

. .

.

03/20/01 03/19/01 TENTATIVE PLAN **TRANSPORTATION DISADVANTAGED**	FLORID STATE TR BUDGET		PAGE 90 WPAPJ93(JJ)			
ITEM NO *********** DESCRIPTION ********** COUNTY TYPE OF WORK RDWY ID LENGTH BEG PT END PT FEDERAL AID NUMBER	OLD ITEM ********** EXIST/IMPROVE/ADD PHASE FUND	2002	2003	2004	2005	2006
2544671 DADE CO. TD COMMISSION T/E GRANT DADE TD COMMISSION - .000 .000 .000	6892008 CAPITAL 0 0 0 MSC LF MSC TDTF	420,557 3,785,012	420,557 3,785,012	420,557 3,785,012	420,557 3,785,012	420,557 3,785,012
544672 MIAMI-DADE CO. CB ASSISTANCE COMMISSION TD ADE TD COMMISSION - .000 .000 .000	CAPITAL 0 0 0 PLN TDTF	63,158	63,158	63,158	63,158	63,158
DADE TRANS DISADVNTG	21,343,635 21,343,635	4,268,727 4,268,727	4,268,727 4,268,727	4,268,727 4,268,727	4,268,727 4,268,727	4,268,727 4,268,727

n Ng N

03/20/01     FLORIDA DEPARTMENT OF TRANSPORTATION     I       03/19/01     STATE TRANSPORTATION IMPROVEMENT PROGRAM     W       03/19/01     BUDGETING DISTRICT 06 YEARS: 2002 THRU 2006       TENTATIVE PLAN     HISCELLANEOUS**										
ITEM NO ********** DESCRI COUNTY RDWY ID LENGTH FEDERAL AID NUMBER	TYPE OF BEG PT				VE/ADD	2002	2003	2004	2005	2006
2501152 DISCTRIC SUPPORT DIST/ST-WIDE .000	TWIDE ITS TECHNICA .000	L ASSISTA .000	NCE 0 PE	0 DS	o	0	0	o	150,000	150,000
2501142 ITS PUBL DIST/ST-WIDE .000	IC INVOLV ITS INFO .000	MNT RMATION S .000	YSTEM 0 CST	o DS	0	0	0	0	150,000	150,000
DIST/ST-WIDE MISCELLANEOUS	********				00,000 00,000	0 0	0 0	0 0	300,000 300,000	300,000 300,000
GRAND TOTAL		*********		3,182,1	06,123	961,686,054	664,106,045	454,580,350	511,419,266	590,314,408

,





# TRANSPORTATION IMPROVEMENT PROGRAM FISCAL YEAR 2000/2001 TO 2004/2005 <u>TURNPIKE DISTRICT</u>

Section 338.23(4) F.S. requires that for the period July 1, 1998, through June 30, 2007 the Department, to the maximum extent feasible, program sufficient funds in the tentative work program such that the percentage of Turnpike toll and bond financed commitments in Miami-Dade, Broward and Palm Beach Counties as compared to total Turnpike toll and bond financed commitments be at least 90 percent of the share of net toll collections attributed to users of the Turnpike system in Miami-Dade, Broward, and Palm Beach Counties, as compared to total net collections attributed to users of the Turnpike system.

As a result of this legislation the Turnpike District has programmed commitments in South Florida (Miami-Dade, Broward, and Palm Beach Counties) equal to at least 90% of the net toll collections attributable to South Florida for the fiscal years 1998/1999 to 2006/2007.

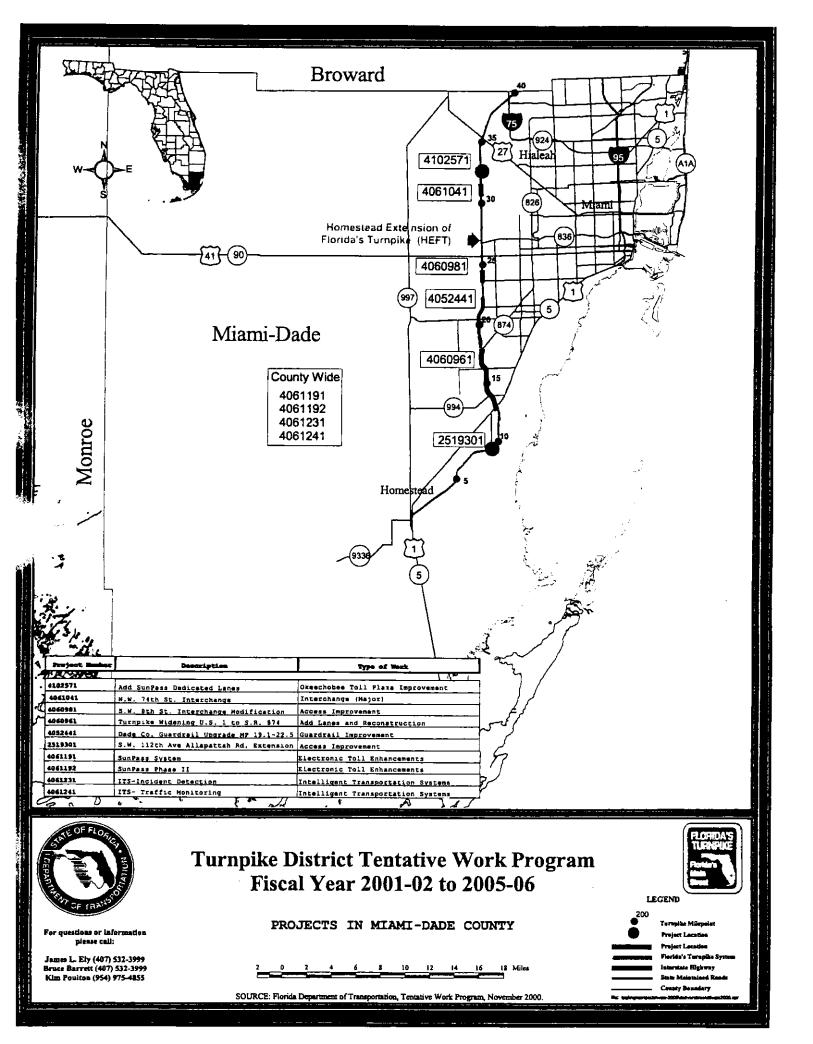
The Turnpike Work Program in Miami-Dade County has several major projects planned for completion during the next five years. Capacity improvements include:

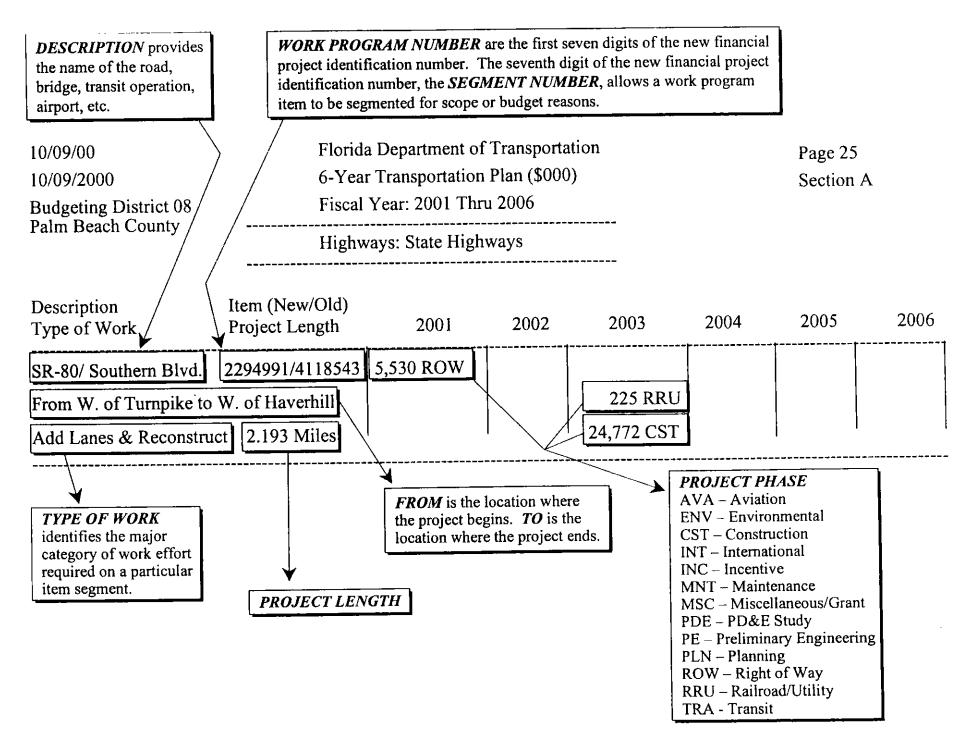
S. G. Har

١

- PD&E and Design phases are programmed to widen the Homestead Extension of Florida's Turnpike (HEFT) from the South Dade Government Center to SR 874 to build 6 general use lanes and up to 4 auxiliary lanes and to reconstruct the interchange of SR 874 and the HEFT.
- PD&E and Design funds are programmed for a new southbound ramp at SW 8<sup>th</sup> Street and a new interchange at NW 74th Street.
- Funds programmed for Districtwide projects include more than \$2M for design of incident detection and surveillance system components of the Turnpike's Intelligent Transportation System (ITS) and more than \$27M for construction of Phase II of the SunPass electronic toll collection system that includes 'virtual toll plazas' that will enable transponder equipped vehicles to maintain highway speeds as they pass toll collection facilities.

PAGE 185





03/22/2001 07.45.49 02/16/2001 23.06.34 TENTATIVE (ESTIMATED)	FLORIDA DEPAR 6-YEA	TMENT OF TRANSI R GAMING REPORT	PORTATION			PJ	AGE 14
COUNTY: 87 DADE (ESTIMATED)	======= DIS	TRICT: 08	 (BUD	GETING)		W	PAPJ86(A)
(ESTIMATED) COUNTY: 87 DADE ITEM SEG STA MD PROJECT DESCRIPTION C TS BX E M GD ITEM SEGMENT MANAGER B CO ITGP MAP WORK MIX/DESCRIPTION O PH VR S FP S BD FUND A PG DSAREA FAC ITEM NO PH 251930 1 010 08 S.W. 112TH AVENUE, ALLAPATTAH	CONST YEAR L D JOB NUMBER	2001 2002	2002 2003	2003 2004	2004 2005	2005 2006	2006 2007
1       02       FC       N       06       PAL/PLUM         N       87       ACC       200       0008       ACCESS       IMPROVEMENT         4B       AD       2       01       08       PKYI       1       00       6151948       32         41       AD       2       01       08       PKYI       1       00       6151948       30         42       AD       2       01       08       PKYI       1       00       6151948       33         43       G1       2       01       08       PKYI       1       00       6151948       33         45       AD       2       01       08       PKYI       1       00       6151948       34	2011	1,111,800 4,500 897,000 2,122,405	- - - -	:			
405244 1 005 08 DADE COUNTY       GUARDRAIL         7 02 FC N E 06 VAN/WSA       MP 19.1 TO         N 87 CAP       0541 GUARDRAIL         52 AD 2 01 08 PKYR 1 02       61 AD 2 01 08 PKYR 1 08         62 AD 2 01 08 PKYR 1 00       62 AD 2 01 08 PKYR 1 40         405663 1 005 06 COUNTYWIDE       REGIONAL TI         4 03 XX N E 06 KUMBHOJKAR       INFORMATION         32 G1 2 02 08 PKYI 1 00	UPGRADE MP 22.5 2002   	621,000 1,603 111,902 16,785	- - - - - -	· · · · · · · · · · · · · · · · · · ·	· · · · · · · · · · · · · · · · · · ·	· · · · · · · · · · · · · · · · · · ·	 - - - -
405663 1 005 06 COUNTYWIDEREGIONAL T4 03 XX N E 06 KUMBHOJKARINFORMATIONN 87 CAP0754 ITS INFORMATION SYSTEM32 G1 2 0208 PKYI 1 00	RAVELER N 0	500,000	••••••	••••••			· · · ·
406096 1 005 08 WIDENING GOVERNMENT CENTER (US         1 02 FC N E 06 DENHAM       MP 12-18         N 87 CAP       0213 ADD LANES & RECONSTRUCT         22 AD 2 01       08 PKYI 1 00         31 G1 2 01       08 PKYI 1 00         32 G1 2 01       08 PO5A 1 00	1, 50.071						· · · · · · · · · · · · · · · · · · ·
406098 1 005 08 SW 8TH ST       INTERCHANGE         1 02 FC N E 06 DENHAM       N 87 ACC         N 87 ACC       0008 ACCESS IMPROVEMENT         22 AD 2 01       08 PKYI 1 00         32 AD 2 01       08 PKYI 1 00	E MODIFICATIO				847,523		10
406104       1       005       08       NW       74TH       ST       INTERCHANGE         1       02       N       E       06       DENHAM       INTERCHANGE       (MAJOR)         22       AD       2       01       08       PKYI       1       00       .         31       AD       2       01       08       PKYI       1       00       .         32       AD       2       01       08       POSA       1       00       .         406119       1       005       08       SUNPASS       SYSTEM       IMPROVEMENT	3				•		
406119       1       005       08       SUNPASS       SYSTEM       IMPROVEMENT         1       02       N       E       06       DENHAM       SOUTH       FLORI         N       87       CAP       9983       CORRIDOR       IMPROVEMENT         32       AD       2       01       08       P05A       1       00	(DA	i					·

03/22/2001 07.45.49 02/16/2001 23.06.34 TENTATIVE (ESTIMATED) COUNTY: 87 DADE	================= DIS	R GAMING REP FRICT: 08	ORT ====================================	BUDGETING)			PAGE 15 WPAPJ86(A)
ITEM SEG STA MD PROJECT DESCRIPTION C TS BX E M GD ITEM SEGMENT MANAGER B CO ITGP MAP WORK MIX/DESCRIPTION O PH VR S FP S BD FUND A PG DSAREA FAC ITEM NO P	CONST YEAR L D H JOB NUMBER	2001 2002	2002 2003	2003 2004	2004 2005	2005 2006	2006 2007
406119       2       005       08       SUNPASS       SYSTEM       PHASE       II_:         4       02       N       E       06       DENHAM       PHASE       II_:         N       87       CAP       9983       CORRIDOR       IMPROVEMENT         32       AD       2       01       08       PKYI       1       00       .         52       AD       2       01       08       PO5A       1       02       .         61       AD       2       01       08       PKYI       1       00       .         62       AD       2       01       08       P05A       1       40       .         62       AD       2       01       08       P05A       1       00       .	SOUTH FLORIDA		3,000,000	:	20,000,556 11,790 499,896 4,000,347	:	
406123       1       005       08       INTELLIGENT TRANS       SYSTEM (I'         1       02       N       E       06       DENHAM       DETECTION         N       87       CAP       0752       ITS       SURVEILLANCE       SYSTEM         31       AD       2       01       08       PKYI       1       00       .         32       AD       2       01       08       PKYI       1       00       .	TS) INCIDENT 2007 	•		· .	15,000 800,000	÷	
406124       1       005       08       INTELLIGENT TRANS       SYSTEM (17)         1       02       N       E       06       DENHAM       MONITORING         N       87       CAP       0752       ITS       SURVEILLANCE       SYSTEM         31       AD       2       01       08       PKYI       1       00         32       AD       2       01       08       PKYI       1       00	TS) TRAFFIC G 2007 		:	:	25,000 1,600,000	:	:
408657 2 005 08 BRIDGE PAINTING       @ TNPK OV         7 02 FC N E 06 LIN/WSA       BRIDGE #         N 87 BRID       0925 BRIDGE - PAINTING         52 G1 2 01       08 PKYR 1 04         61 G1 2 01       08 PKYI 1 00         62 G1 2 01       08 PKYI 1 40         62 G1 2 01       08 PKYI 1 40	ER SR-826 970601 2002     	462,852 1,069 103,500 20,700		:	:	:	
410257 1 005 08 ADD SUNPASS       DEDICATE         4 02 FC N E 06 ISRAELSON/       OKEECHOBE         N 87 CAP       0123 TOLL PLAZA         52 G1 2 01       08 PKYI 1 02         53 G1 2 01       08 PKYI 1 48         61 G1 2 01       08 PKYI 1 00	D LANES AT E TOLL PLAZA 2002	493,000 240,000 5,000	· · · · · · · · · · · · · · · · · · ·	• •	: 		:
TOTAL FOR COUNTY: 87 FUND COUNT: ITEM COUNT:	35 12	8,763,117	3,000,000	1,650,000	45,318,412	0	0

•



Part Two: 5-year project listing Miami-dade expressway authority ImdrI improvements

----

# MIAMI-DADE EXPRESSWAY AUTHORITY (MDX) FIVE YEAR TRANSPORTATION IMPROVEMENT PROGRAM Fiscal Years 2002 - 2006

### INTRODUCTION

The MDX Five Year Transportation Improvement Program consists of 25 projects for a total of \$87.016 million for Fiscal Year 2002 and approximately <u>\$799 million for the entire Five-Year Work Program (FY02-FY06)</u>. MDX's has programmed to the MIC and associated projects a total of \$41.2 million or 47% for Fiscal Year 2002 in our transportation program.

Fiscal Year 2001 was primarily focused on design of the projects; however, MDX started four (4) highway construction projects along SR 836 and SR 924. MDX has also concentrated its effort to the identification of corridor needs by undertaking Master Plan studies for SR 874 and SR 112. MDX is continuing its commitment to the marketing and promotion of the statewide electronic toll collection system known as SunPass<sup>TM</sup>.

During Fiscal Year 2002 MDX will continue to concentrate our efforts to the acquisition of right-of-way in anticipation of the construction of its major projects, in addition to continue with design and construction of its projects. In summary, the MDX Five Year Transportation Improvement Program is broken down into the three major phases: project development, right-of-way acquisition and construction.

## **PROJECT DEVELOPMENT**

This phase consists of defining a project, proceeding with environmental clearance or PD&E, project development and final design of construction plans. The majority of the MDX projects are at this stage. Various other projects are more advanced than others in this phase, as the Florida Department of Transportation obtained environmental clearances prior to MDX's development of its five year work program.

MDX has programmed **\$28.0 million dollars or 32% to 23 projects for Fiscal Year 2002** for the project development and design phase of the program. MDX intends to continue the implementation of design-build projects, where a contractor finalizes the plans. This process saves time and minimizes claims. The three projects on SR 836 and SR 924 are being constructed using this method.

## **RIGHT-OF-WAY ACQUISITION**

One of the goals of MDX is to provide mobility in Miami-Dade without disrupting the community. This means that the MDX program tries to avoid impacts to private and adjacent properties. MDX has four projects in the five-year work program (two projects) included in this phase. These projects are the SR 836 extension, the SR 836/SR 112 Interconnector and the SR 874/Killian Parkway Interchange.

MDX has programmed **\$34.9 million dollars or 40% to 4 projects for this phase in Fiscal Year 2002** for the Right-of-way phase of the program. The Interconnector accounts for 91% of the allocation for this phase. MDX is acquiring right-of-way as a joint effort with the Florida Department of Transportation for the implementation of the Miami Intermodal Center. The MIC financing program and access relies on the success of the MDX program, as well as the MDX program relies heavily in the success of the MIC program.

## **CONSTRUCTION**

Delivery of the projects to the community minimizing disruption to traffic and in the most expedient manner is another goal of the agency. MDX is currently under construction of its first major construction project on SR 836. The SR 836 toll plaza reconstruction project started construction in July 2000 and is anticipated to be completed in the Spring of 2003.

MDX has programmed \$24.1 million dollars or 28% to 7 projects in Fiscal Year 2002 for the construction phase of the program.

The projects include widening or improving existing facilities, opening or extending new facilities and implementing technologies to our facilities. In this last regard, MDX is participating with the federal, state and local agencies in the integration of the transportation systems through the implementation of incidence detection along SR 836. This project will allow expedient response of emergency services to accidents along SR 836. In addition, this project will allow the existing roving patrols on the facility to respond faster to the needs of the motorists, therefore reducing delays along the facility. MDX anticipates implementation of the system in Fiscal Year 2002.

As far as improvements to existing facilities, the SR 112, SR 836 and SR 874 corridors are programmed for improvements. The goal for the toll plaza improvements is for our customers to have the ability to pay without having to stop or even slow down. MDX anticipates completion of the express SunPass lanes for SR 112, SR 874 and SR 836 toll plazas during this five-year work program.

The expansion or new projects consist of the :

- SR 836 Extension to NW 137<sup>th</sup> Avenue, anticipated for completion by 2005;
- SR 836/SR 112 Interconnector, started during this five-year work program to provide access to the MIC and the MIA from SR 836 and SR 112; and
- Central Parkway, anticipated to obtain environmental clearance during the five-year work program.

All of the above projects are implemented through an active public involvement program, coordination with public agencies and are consistent with the regional plans.

#### MIAMI-DADE EXPRESSWAY AUTHORITY (MDX) FISCAL YEARS 2002-2006 FIVE-YEAR WORK PROGRAM TRANSPORTATION IMPROVEMENT PROGRAM



Project	Project Name		Activity	FY02 THROUGH FY06						
Number	Description	Project Limits	Activity	FY02	FY03	FY'04	FY05	FY06		
112-003	SR 112 Master Plan									
	Evaluate corridor needs, identify improvements, provide environmental			-·			· · · · · · · · · · · · · · · · · · ·			
	clearance, final design and construction of improvements.	MIA to I-95	PD&E	\$150						
					ł					
112-004	SR 112 WB Off-Ramp to Okeechobee Road				<b>.</b>		·			
	New dedicated westbound ramp from SR112 to Okeechobee Road.	NUT 22 1 4	Project Development	\$209			<b>-</b>			
		NW 32nd Avenue	Final Design		\$368	\$43				
			Construction			\$2,557	\$3,849			
112-005	Interconnector Ramps from MIA to SR 112				· ····		05,047			
	Reconstruct SR 112/NW 36th Street/Le Jeune Road Interchange.	· · · · · · · · · · · · · · · · · · ·	Project Development	\$3,410		[				
	Provide new ramps to and from SR 112 to Miami International Airport.	NW 21st Street	Final Design	\$2,553	\$6,363	\$3,617				
	Acquire right-of-way for future Interconnector from NW 25th Street to	to NW 27th Avenue	Right-of-Way	\$25,094	\$66,322	\$28,794				
	SR 112.	F-	Construction				\$13,390	\$39,329		
836-001	SR 836 EB Toll Plaza			<u> </u>	•					
	Reconstruct EB Mainline toll plaza and construct new toll plaza on EB	NW 27 Avenue	<u> </u>	<b>614 100</b>						
	ramp to NW 17th Avenue.	to NW 17th Avenue	Construction	\$14,430	\$9,335					
836-002	SR 836 and NW 57th Avenue Interchange	······································			•	·	L			
	Construction of Auxiliary Lanes in both directions (WB and EB),	<u> </u>	Project Development	\$1,724		·				
	construct new bridges, add express lanes, and reconstruct NW 57th	NW 72nd Avenue	Final Design		\$3,367	\$1,952				
	Avenue interchange.	to NW 45th Avenue	Right-of-Way		40,001	\$10,956				
			Construction			310,730	\$23,956	\$38,010		
836-003	SR 836 / Interconnector	k	CONSUMENON		· · · · · · · · · · · · · · · · · · ·	L	\$43,930	338,010		
	Acquisition of ROW by FDOT for future Interconnector from SR 836 to	i				<u> </u>	· · · · · · · · · · · · · · · · · · ·	i		
	Central Boulevard. Design and construction by FDOT of C-D roads to		Project Development	\$244	\$252	\$129				
	access MIC and MIA from SR 836 with provisions for connections to	SR 836	Final Design (FDOT)	\$500	\$600	\$300	\$100			
	SR 836 Value Pricing Lanes. Refer to FDOT FM 250234 1 005 06,	to NW 18th Street	Right of Way (FDOT)	\$3,200	\$2,100	\$2,400	· · · · · · · · · · · · · · · · · · ·	E4 300		
	and FM 250234 2 005 06.		****	33,200	/		\$3,000	\$4,300		
			Construction (FDOT)		\$900	\$7,100	\$6,200	\$1,900		
836-004	SR 836 and LeJeune Road Interchange									
	Reconstruction of SR 836 from east of NW 57th Ave to west of NW		Project Development	\$2,936	\$3,042					
	27th Ave., reconstruction of the LeJeune Road Interchange with	NW 45th Avenue	PD&E Reevaluation	\$205	\$104					
	provisions for eventual construction of the Interconnector and direct access to MIC and MIA from SR 836 Express Lanes.	to NW 27th Avenue	Final Design			\$6,075	\$5,123	\$1,448		
	AVVESS IN INCL. AND INTAL IONIL OK 630 EXPLOSS LARCS.		Right-of-Way			\$1,501	\$2,296			
			Construction				J	\$9,518		
836-005	SR 836 Extension from NW 137th Avenue to NW 107th Aven	nue								
	Construction of a new six-lane expressway extension of SR 836. Project		Project Development	\$508			1	I		
	includes new bridge construction and widening or replacement of	NW 137th Avenue	Final Design	\$1,414	\$3,507	\$631				
	existing bridges.	to HEFT	Right-of-way	\$6,527	\$4,398		<b>I</b>	[		
	Italics: Payment in conjunction of JPA with FDOT Turnpike District.		Construction	\$5,170		\$8,250	\$52,603	\$24,411		
836-006	SR 836 Interchange/NW 37th Avenue									
	Construct SR 836 WB ramp to LeJeune Rd over NW 37th Ave.		Final Design (FDOT)	\$300	\$400	\$200	\$100	Í .		
	Improve NW 37th Ave. ramp. Work to be done by FDOT and	Le Jeune Road				3200	3100	<b> </b>		
	reimbursed per agreement. Refer to FM 405664 1 005 06.	to NW 37th Avenue	Construction (FDOT)		1		\$600	\$3,800		

### MIAMI-DADE EXPRESSWAY AUTHORITY (MDX) FISCAL YEARS 2002-2006 FIVE-YEAR WORK PROGRAM TRANSPORTATION IMPROVEMENT PROGRAM



Project	Project Name		Activity		FYO	2 THROUGH	FY06	
Number	Description	Project Limits	Activity	FY02	FY03	FY04	FY05	FY06
836-008	SR 836 Express Lanes							
	Provide four-lane divided express lanes in the median of SR 836		Project Definition	\$202				
	connecting to MIC, MIA, HEFT (south) and SR 826 (south). Lance to	HEFT	Project Development	\$161	\$331	\$343	\$355	\$369
	operate as a fully automatic congestion pricing lane.	to NW 37th Avenue	Final Design	\$707	\$1,189	\$1,229	\$882	\$711
			Construction					\$3,640
836-011	SR 836 / I-95 Interchange	•						
	Provide operational improvements to SR 836 from NW 17th Avenue to I	NW 17th Avenue	Project Definition		T · · · -			\$100
	95 Interchange	to 1-95	riget Detablion					5100
836-012	SR 836 WB to SB HEFT Connection	<b>_</b>		<b></b> .			-	
	Improve existing westbound SR 836 to southbound HEFT connection by	NW 107th Avenue to SW	Project Development	\$246				
	constructing new bridge over SB HEFT to EB SR 836 connector and	8th Street	Final Design	\$1,919	\$1,057			
	modifying access ramp to SB HEFT.		Construction		<b>\$4</b> ,590	\$23,767	\$5,158	
836-013	SR 836/NW 107th Avenue Interchange							
	Improve operations of the SR 836/NW 107th Avenue Interchange		Project Development	\$123				
		NW 107th Interchange	Final Design	\$100	\$110			
			Construction			\$2,799	\$318	
836-014	SR 836 Extension - Toll Plaza Section		· · · · ·	•				•
	Provide improvements from NW 107th Avenue to NW 87th Avenue		PD&E	\$80	I	I		
	including a new bi-directional mainline toll plaza	NW 87th Avenue to NW	Project Development	\$1,260	1	1		
		107th Avenue	Final Design	\$1,113	\$2,764	\$497		
			Construction		1	\$5,745	\$29,982	\$20,665
836-015	SR 836 WB Auxiliary Lane - NW 57th Ave to NW 72nd Av	e	•					
	Add auxiliary lane in westbound direction. Interim improvement to		Project Development	\$356				
	Project No. 836-002	NW 57th Avenue to NW 72nd Avenue	Final Design	\$804	\$81	1		
		72nu Avenue	Construction		\$5,212	\$7,984		
836-016	SR 836 Westbound Off-ramp at NW 87th Avenue	M						•
	Add right turn lane to SR 836 westbound off-ramp at NW 87th Avenue		Project Development	\$15	T	1	I	
		NW 84th Avenue	Construction	\$188			<u></u>	• · ·
874-001	SR 874 Master Plan			•				
074-001	Evaluate corridor needs, identify improvements and provide	I	Project Definition	\$200	T	r	1	
	environmental clearance.	HEFT to SR 826	PD&E	\$140	· ··	• • • •		· · ·
874-003	SR 874 Express Toll Collection Lanes			••••		1		
014-003	Provide two express lanes for northbound and southbound movements.	T T	Final Design	\$30	1	1		
	TO THE STO STORES INTO A DETERMINE THE STREET OF THE STORES	Toll Plaza	Construction	\$1,250	1	1		t
874-004	SR 874 / Killian Parkway Interchange			••••		•	<u></u>	
	Provide operational improvements to southbound SR 874 and install	<u> </u>	Project Development	\$847	T · · ·	1	1	1
	noise attenuation walls.	Snapper Creek Canal	Final Design	\$823	\$1,262	1	1	t
		to Kendall Drive	Right-of-way	\$46	\$215		1	1
	1		Construction		1	\$19,817	\$11.488	1

2


14

1

#### MIAMI-DADE EXPRESSWAY AUTHORITY (MDX) FISCAL YEARS 2002-2006 FIVE-YEAR WORK PROGRAM TRANSPORTATION IMPROVEMENT PROGRAM



Project	Project Name		A		FY02	THROUGH F	Y06	
Number	Description	Project Limits	Activity	FY02	FY03	FY04	FY05	FY06
874-005	SR 874/SR 878 Interchange						<u></u> _	
	Provide interchange improvements including southbound toll plazas and		PD&F. Reevaluation				· · · ·	
	install noise attenuation walls.	NW 87th Avenue	Project Development	\$1,272	\$645			
		to Kendall Drive	Final Design	\$602	\$3,029	\$197		
		[	Construction			\$14,774	\$36,669	\$6,590
874-006	SR 874 Northbound Toll Plaza							
	Remove existing southbound toll plaza and reconstruct northbound toll		Project Development		\$722		T	
	plaza in coordination with FDOT Turnpike District. Install noise	Toll Plaza	Final Design		· · · · · · · · · · · · · · · · · · ·	\$1,333	\$135	
	attenuation walls.		Construction				\$8,626	\$13,215
874-007	SR 874 NB On-Ramp from Kendall Drive					· · · •		
	Provide northbound ramp from Kendall Drive to SR 874 and install	Kendall Drive	Project Development	\$734	\$322	T		25.7
	noise attenuation walls.	to Sunset Drive	Final Design		\$1,423	\$744		
		to autiset Drive	Construction			\$5,064	\$25,512	\$1,655
874-008	SR 874/SW 117th Avenue Interchange							
	Provide southbound off-ramp and northbound on-ramp at SW 117th		Project Definition	\$123	\$125			-
	Avenue and install noise attenuation walls.	SW 117th Avenue	Project Development		\$223	\$343	1	• –
		SW 11701 Avenue	Final Design				\$1,161	
			Construction				\$4,468	\$8,357
924-003	SR 924 Dedicated Lane Addition		<u> </u>					
	Add second dedicated AVI lane in each direction	Toli Plaza	Construction	\$123				-
TBD-004	Central Parkway PD&E and Section 1							
	New expressway connecting SR 112 and SR 924. Includes system				··			
	interchanges with SR 112 and SR 924 and potential service interchanges		Project Definition/PCR	\$297	1			
	with NW 54th Street, NW 79th Street and NW 103rd Street with	SR 112 to SR 924						
	connectors to NW 37th Avenue.		PD&E	\$1,218	\$3,954	\$3,482	\$1,127	
ITS-001	Advisory Travel Information System	··· · · · · · · · · · · · · · · · · ·					····	
110 001	Participate in the countywide advance traveller information system		Construction	\$506	\$526	\$544	<b>\$</b> 564	\$585
		Systemwide —						3505
<b>ITS-002</b>	Incident Management /Surveillance				<b>I</b>	ł_		
	Provide incident management, surveillance and highway advisory radio	——————————————————————————————————————	Project Development			<u> </u>		
	to SR 836.	HEFT to NW 27th	Final Design	\$134				
		Avenue	Construction	\$2.471	\$249			
ITS-003	ITS Systemwide Master Plan							
	Provide planning services and implementation for ITS throughout the			1	<u> </u>	I	i	
	MDX system.	Systemwide	Project Definition	\$452				
	- <u></u>	· · · · · · · · · · · · · · · · · · ·		· · · · · · · · · · · · · · · · · · ·				
	Transportati	on Improvement Progr	am Totals	\$87,116	\$129,087	\$163,167	\$237,662	\$178,60







## TRANSPORTATION IMPROVEMENT PROGRAM FISCAL YEAR 2001/2002 TO 2005/2006 SECONDARY ROAD PROGRAM

The Secondary Road Program for FY 2002 totals over 20 million and is divided into two distinct categories. The first section includes all new road construction or rehabilitation projects and the second section deals with the continuing projects that have fund allocations yearly.

### MAJOR ROADS CONSTRUCTION PROJECTS

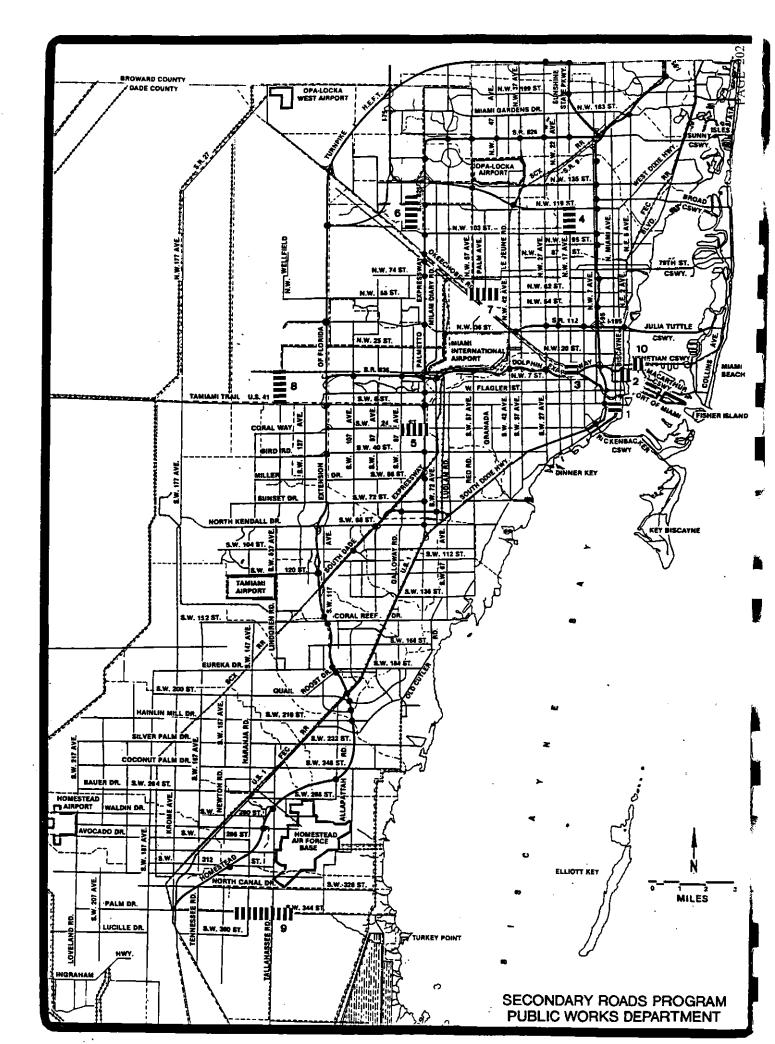
Some of the major projects listed for FY 2002 include:

<u>0</u>	Millions <u>f Dollars</u>
NE 8 Street / Bayshore Drive	1.0
NW 17 Ave. Bridge Refurbishing	0.9
NW 17 Avenue	1.9
SW 24 Street	0.9
NW 62 Street	0.9
South Dade Greenway Network	. 0.3
Venetian Toll Plaza Replacement	0.5

#### **CONTINUING PROGRAM PROJECTS**

The Continuing improvement projects listed below have generally the same funding allocations each year for the entire five-year program. They include:

	<u>illions</u> Dollars
Bridge Repair and Painting	0.5
Dade County Design & Construction Supervisory Cost	1.5
Roadway Drainage	0.6
Safety Lighting	2.0
Guardrail	0.1
Railroad Crossing Improvements	0.5
New and Restored Sidewalks & Pedestrian Paths	0.8
Reimbursement to General Fund for Road & Bridge Maintenance	0.5
Beautification	2.8
Pavement Marking	0,7
Resurfacing Various Arterial Streets	1.0
Traffic Control Devices	0.5
FEMA Roadway Restoration	2.8



				SECONDART ROADS (000 S)	1						T	I
	PROJECT DESC	RIPTION				PROP	OSED	TENTATIV	E THREE YEAR	PROGRAM		
Project Number	FROM	то	Length (Mi.)	TYPE OF WORK	2001	-02	2002-03	2003-04	2004-05	2005-08	- Map No.	
	SW 2 AVEN	UE	8				DE	SIGN COMPLET	ED			-
662411	Bascule Bridge over	Miami River	Bridge	New 4 Lane Bridge			CON	STRUCTION BY	FDOT		1	5
	NE 8 STREET/BAYS	SHORE DR				•						-,
	Biscayne Boulevard	Port Boulevard									2	25
662472	Phase II		0.5	New 4 Lanes & Baywalk CS		1,000						
	NW 17 AVEN	IUE										_ <i>د</i> ا
682400	Bascule Bridge over I	Miami River	Bridge	Bridge Returbishing	CST AF	865		SIGN COMPLET			3	5
	NW 17 AVEN	IUE	B				DESIG	N COMPLETED	IN RIF 2			
671267	NW 103 Street	NW 119 Street	1.0	Widen to 5 Lanes	AF						4	1 S.
	SW 24 STRE (Coral Way		8	Add I Lane EB & WB				UNDER DESIGN			Ĩ	, .
662320	SW 87 Avenue	SW 77 Avenue	1.0	Widen Bridge	AF	900		T FM #4105091 (	CIGP)		5	1)
	W 24 AVEN	UE					UNE	ER DESIGN IN I	LOGT			~
610157	W 52 Street	W 76 Street	1.5	2 to 5 Lanes	CST	120	CST 1.500	CST 500	CST 500	CST 50	6	1/3

AF Additional Funding in Prior Years

B Requires full consideration of bicycle accomodations in accordance with Bicycle Facilities Plan

CIGP County Incentive Grant Program

	PROJECT DES	SCRIPTION			PROF	POSED	TENTATIV	E THREE YEAR	PROGRAM	
Project Number	FROM	то	Length (Mi.)	TYPE OF WORK	2001-02	2002-03	2003-04	2004-05	2005-08	Map No.
	NW 62 51	REET								
	Okeechobee Road	NW 47 A <del>venue</del>	1.0	Reconstruct 4 Lanes		CONST	IRUCTION COM			7
662297	NW 47 Avenue	NW 37 Avenue	1.0	Reconstruct 4 Lanes	PE 100 CST 900	D CST 1.300	( ESIGN REVISIOI	NS		
	W 137 AV	ENUE	в				UNDER DESIGN LOCAL SHARE			
662446	SW 8 Street	NW 12 Street	1.3	New 6 Lanes			ISTRUCTION IN FUNDING FDOT	RIF 4		6
	SW 344 S	TREET	B	Add 2 Lan <del>ss</del> and			AND CONSTRU			9
610131	SW 152 Avenue	SW 132 Avenue	2.0	Reconstruct 2 Lanes		REIMBURSEM	ENT BY MIAMI-I	DADE COUNTY		9
	MAINTENANCE Traffic Control Ce Traffic Signal and Signs ( Road, Bridge & Canal Cer	nter (Phase 1) Operations (Phase 2)		Construct New Facilities to House New ATMS Computer System and Improve Operational Efficiency		CONSULTA	NT SELECTION	UNDERWAY		
	ATMS COMPUT	ER SYSTEM		Replace and enhance existing computer system to increase capacity (Purchase Hardware)		UNDER DESIG	N IN LOCAL OP	760 TION GAS TAX		
662470	PORT BOUL ACCESS IMPRO			U - Turn			UNDER STUDY			

AF Additional Funding in Prior Years

B Requires full consideration of bicycle accomodations in accordance with Bicycle Facilities Plan

6

۱ ۲.2

7

	PROJECT DESCRIPTIO	N		SECONDARY ROADS (000's)	PROP	OSED	TENTATIV	E THREE YEAR	PROGRAM	
Project Number	FROM	то	Length (Mi.)	TYPE OF WORK	2001-02	2002-03	2003-04	2004-05	2005-06	Map No.
	SOUTH DADE GREENWAY NET INCLUDING EVERGLADES TRA CARD SOUND ROAD		8	Bikeways	CST 250 AF		UNDER DESIGN			
662451	VENETIAN TOLL PLAZA REPLACEMENT		B	Structure Replacement	CST 520 AF					10
	BRIDGE & ROAD REPAIR AND BRIDGE PAINT	ING		Repair and Painting	500	500	500	500	500	
	CONSTRUCTION SUPERVISORY COST			Construction Plans	450 1.050				450	
	COUNTYWIDE BEAUTIFICATION		Landscaping Maintenance Mowing	1.000 700 1.050		700	700	700	þ	
	FEMA ROADWAY RESTORAT	TION		Local Funding Match	4,000	4.000	4,000	2.000		

AF Additional Funding in Prior Years

.

B Requires full consideration of bicycle accomodations in accordance with Bicycle Facilities Plan

DRAFT

	PROJECT DESCRIPTION	, <u> </u>		PROP	OSED	TENTATIV	PROGRAM		
Project Number	FROM TO	Length (Mi.)	TYPE OF WORK	2001-02	2002-03	2003-04	2004-05	2005-08	Map No.
	QUARDRAIL SAFETY		Guardrail	100	100	100	100	100	
	NEW AND RESTORED SIDEWALKS, CURBING AND PEDESTRIAN PATHS		Sidewalks	1.250	1,000	500	500	500	
	PAVEMENT MARKINGS		Striping and Marking	650	650	650	650	650	
	RAILROAD CROSSING IMPROVEMENTS SW 137 Avenue @ CSX R.R Completed NW 78 Avenue @ CSX R.R. NW 82 Avenue @ CSX R.R. SW 56 Street @ CSX R.R. (Various Locations)		Construction	495	495	495	495	495	
	REIMBURSEMENT TO GENERAL FUND FOR ROAD AND BRIDGE MAINTENANCE		Maintenance	500	500	500	500	500	
5	RESURFACING VARIOUS ARTERIAL STREETS South Miami AvenueSW 26 Road to SW 15 Road (Various Locations)	В	Resurfacing	t.000	1.000	1,000	1.000	1,000	

B Requires full consideration of bicycle accomodations in accordance with Bicycle Facilities Plan

.

DRAFT PAGE 206

	PROJECT DESC	RIPTION			PROP	OSED	TENTATIV	E THREE YEAR	PROGRAM	Ì
Project Number	FROM	то	Length (Mi.)	TYPE OF WORK	2001-02	2002-03	2003-04	2004-05	2005-08	Map No.
•	ROADWAY DR NE 2 AvenueNE 36 Stre SW 216 StreetSW 112 Aven NW 199 StreetSW 112 Aven SW 137 AvenueSW 8 Street to S NW 7 Avenue -SW 8 Street to S NW 7 Avenue to NW 1 S220 NW 71 NW 2 Avenue & N SW 122 Avenue -SW 124 St SW 120 Street -SW 122 Aven Bouglas Road-Leafy Wer SW 72 Street & SW SW 120 Street -SW 122 Aven SW 120 Street -SW 124 St SW 120 Street - SW 124 Aven Bouglas Road-Leafy Wer SW 127 Avenue & S SW 127 Avenue & S SW 127 Avenue & S SW 127 Avenue & S SW 127 Avenue NSW 72 SW 142 Avenue NSW 72 SW 140 Avenue NSW 72 SW 140 Avenue SW 74 SW 140 Avenue NSW 74 SW 140 Avenue SW 74 SW 7	teet to NE 79 Street nue to Old Cutter Road nue to Old Cutter Road nue to NW 57 Avenue W 24 Street - Under Design reet to NW 199 Stret 14 Avenue - Under Constructi Street W 25 Street Itreet to SW 120 Street nue to SW 127 Avenue sW 120 Street nue to SW 127 Avenue SW 12 Street SW 31 Road - Under Construct SW 31 Road - Under Construct SW 31 Road - Under Construct SW 112 Street Street - Completed ie - Completed ie - Completed is Circle Drainage		Install French Drain Structures and Curb & Gutter	400	650	650	650	650	
	SAFETY LIG SW 56 Street SW 152 Avenue to S SW 132 Avenue SW 56 Street to NW 22 AvenueNW 133 NW 22 AvenueNW 79 Str SW 72 StreetSW 154 Avenu Coral WaySW 127 Avenu SW 137 AvenueSW 23 S N Miami AvenueSW 40 S SW 112 AvenueSW 40 S SW 112 AvenueSW 40 S SW 112 AvenueSW 40 S SW 112 AvenueSW 40 S SW 32 StreetSW 112 Avenu Venetian Causew (Various Loc	W 127 Avenue - Under Design SW 42 Street - Under Design 5 Street to SR-826 meet to NW 135 Street nue to SW 127 Avenue is to SW 117 Avenue istreet to SW 8 Street treet to SW 8 Street treet to SW 24 Street treet to SW 32 Street treet to SW 107 Avenue vay Lighting		Maintenance New Lighting	1.700 300		1	1		

DRAFT

#### MIAMI-DADE COUNTY METROPOLITAN PLANNING ORGANIZATION TRANSPORTATION IMPROVEMENT PROGRAM SECONDARY ROADS (000's)

······	PROJECT DES	SCRIPTION			PROP	OSED	TENTATIV	E THREE YEAR	PROGRAM	
Project Number	FROM	то	Length _(Mi.)	TYPE OF WORK	2001-02	2002-03	2003-04	2004-05	2005-06	Map No.
	TRAFFIC CONTR (Various Lo			Signalization	450	500	500	500	500	

TOTAL COSTS         20,250         18,445         15,645         14,405         11,645						
	TOTAL COSTS	20,250	18,445	15,645	14,405	11,645
		-				

DRAFT **PAGE 208** 

-





## THIS PAGE INTENTIONALLY LEFT BLANK

## TRANSPORTATION IMPROVEMENT PROGRAM FISCAL YEAR 2001/2002 TO 2005/2006 ROAD IMPACT FEE

On December 6, 1988, the Board of County Commissioners adopted Dade County Road Impact Fee Ordinance No. 88-112, which provides for the fair share assessment of road impact fees on all new building construction in Dade County, including all municipalities.

The County has been divided into nine road impact fee benefit districts. All fees collected within each district will be expended for roadway capacity improvements within each district. As required by the ordinance, joint County/Municipal Committees were established for each of the nine districts. Each individual district committee met on three different occasions during the development of this program. As a result of those meetings, nine district project lists were prepared.

Each district program includes four distinct improvement categories, i.e., Road and Bridge projects, Traffic Control Devices, Traffic Operations Projects to Increase Capacity and Safety (TOPICS), and Resurfacing.

## **ROAD AND BRIDGE CONSTRUCTION PROJECTS**

The Road Impact Fee Program for FY 2001 totals over \$37 Million. Major road and bridge projects listed in FY 2001 include:

NW 12 Street -- NW 111 Avenue to NW 107 Avenue NW 12 Street -- NW 137 Avenue to NW 117 Avenue NW 17 Avenue -- NW 119 Street to Opa Locka Boulevard NW 47 Avenue Bridge over Little River Canal NW 58 Street -- NW 107 Avenue to NW 102 Avenue W 68 Street -- W 19 Ct. to W 17 Ct. NW 79 Avenue -- NW 74 Street to Okeechobee Boulevard NW 74 Street -- NW 84 Avenue to Palmetto Exwy NW 87 Avenue -- NW 138 Street to NW 154 Street NW 87 Avenue -- NW 154 Street to NW 154 Street NW 87 Avenue -- NW 154 Street to NW 186 Street NW 95 Street -- NW 27 Avenue to NW 7 Avenue NW 97 Avenue -- Bridge over SR-836

## ROAD AND BRIDGE CONSTRUCTION PROJECTS (Continued)

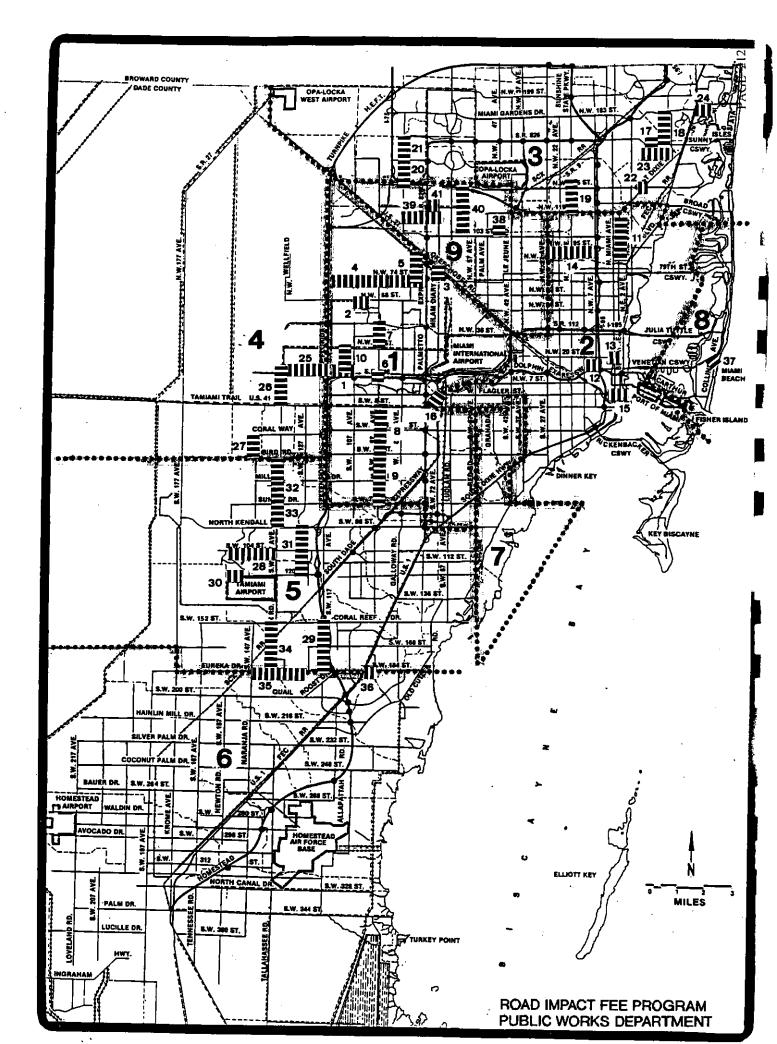
SW 97 Avenue -- SW 40 Street to SW 8 Street NW 110 Avenue -- NW 14 Street to NW 25 Street SW 117 Avenue -- SW 184 Street to SW 152 Street NE 123/125 Street -- West Drive Highway to NE 6 Avenue SW 137 Avenue -- SW 56 Street to SW 42 Street SW 137 Avenue -- SW 88 Street to SW 56 Street SW 137 Avenue -- SW 184 Street to SW 152 Street W 137 Avenue -- SW 8 Street to NW 12 Street SW 137 Avenue -- SW 8 Street to NW 12 Street SW 147 Avenue -- SW 42 Street to SW 26 Street NE 159 Street -- NE 8 Avenue to NE 19 Place SW 184 Street -- SW 147 Avenue to SW 127 Avenue SW 184 Street -- US1 to Franjo Road Dade Blvd./23 Str. Bridge Replacement -- Over Collins Canal Flagler Street --- NW 2 Avenue to Biscayne Blvd. W 60 Street -- W 28 Avenue to W 12 Avenue

## CONTINUING PROGRAM PROJECTS

The Road Impact Fee Program contains three project categories which are supportive of the transportation system management effort to improve traffic flow countywide.

The continuing projects for FY 2002 include:

- TOPICS (Traffic Operations To Increase Capacity and Safety) -Intersection Improvements
- · Resurfacing Paving, widening, drainage, striping
- Traffic Control Devices Signalization



								ROAD IMPACT FEE (000's)				
		PROGRAM	e three year	TENTATIV	Posed	PRO				N	PROJECT DESCRIPT	
· •	M	2005-06	2004-05	2003-04	2002-03	101-02	20	TYPE OF WORK	Length (Mi.)	то	FROM	Project Number
			,					SOUTH MIAM! / WI MIAMI SPRINGS / M		ALITIES	DISTRICT 1 - MUNICI	
										JECTS	ROAD AND BRIDGE PR	
									8		NW 12 STREET*	
			BY DEVELOPER	ONSTRUCTION	DESIGN AND O			4 to 6 Lanes	0.6	NW 111 Avenue	NW 117 Avenue	
				DESIGN BY DEV					В			
			ADE COUNTY	TON BY MIAMI-D		1,000	CST	New 6 Lanes	0.4	NW 107 Avenue	NW 111 Avenue	671159
									8		NW 41 STREET	
					CONST			4 to 6 Lanes	1.0	NW 107 Avenue	H.E.F.Ť.	662348
2			VELOPER	DESIGN BY DE					B	-	NW 58 STREET	
2						1,200	CST	2 to 4 Lanes	0.5	NW 102 Avenue	NW 107 Avenue	671110
						200	PE				NW 72 AVENUE	
3				CST 2.500	F/W 800			R/W 2 to 4 Lanes and Bridge	0.5	Okeechobee Road	NW 74 Street	671110

\* Contribution in lieu of Road Impact Fee revenue anticipated from Beacon Trade Port Development

\*\* Subject to Long Range Plan Amendment

AF Additional Funding in Prior Years

B Requires full consideration of bicycle accomodations in accordance with Bicycle Facilities Plan

DRAFT

MIAMI-DADE COUNTY METROPOLITAN PLANNING ORGANIZATIO	N
TRANSPORTATION IMPROVEMENT PROGRAM	
ROAD IMPACT FEE (000's)	

				HOAD IMPACT LE (000 S)							
	PRO	JECT DESCRIPTION			PRO	POSED	TENTATIV	E THREE YEAR	PROGRAM		
Project Number	FROM	то	Length (Mi.)	TYPE OF WORK	2001-02	2002-03	2003-04	2004-05	2005-06	Map No.	
		NW 74 STREET**	8								
	H.E.F.T.	NW 84 Avenue	3.3	New 2 Lanes		PV	 W BY DEVELOP	ER CST 2.000		4	
		NW 74 STREET	В								
	NW 84 Avenue	Palmetto Expressway	0.7	Widen to 5 Lanes	AF.		 SIGN COMPLET T FM #4105071 (				12
1		NW 79 AVENUE	<u> </u>	New 5 Lanes			  SIGN COMPLET  FM # 2512771 (B			5	14
663013	NW 74 Street	Okeechobee Road	1.0		AF	FDO	T FM #4105071 (	CIGP)			
		NW 97 AVENUE		Construct 4 Lane		DE	SIGN COMPLET	red			
671128	E	ridge over SR-836	0.6	Bridge and Approaches	AF	CST 1,600				6	
		NW 97 AVENUE	8			B/	W BY DEVELOP	EA .			
	NW 25 Street	NW 41 Street	1.0	2 to 4 Lanes		PE 400	CST 1,200	1		7	12
		SW 97 AVENUE	B			-					l
610040	SW 40 Street	SW 8 Street	2.0	2 to 3 Lan <del>es</del>	CST 800	DÉ	SIGN COMPLET			8	10
		SW 97 AVENUE	В				UNDER DESIGN				
671135	SW 72 Street	SW 40 Street	2.0	2 to 3 Lanes		CST 2,000	1	1		9	$\Gamma Z_R$
	· · ·		<u> </u>	L	.l	1	<u>l</u>		_		J

Subject to Long Range Plan Amendment

AF Additional Funding in Prior Years

B Requires full consideration of bicycle accomodations in accordance with Bicycle Facilities Plan

CIGP County Incentive Grant Program

	PROJECT DESC	RIPTION			PRO	POSED	TENTATIV	E THREE YEAR	PROGRAM	
Project Number	FROM	то	Length (Mi.)	TYPE OF WORK	2001-02	2002-03	2003-04	2004-05	2005-06	Map No.
	NW 110 AVE	NUE*					UNDER DESIGN	4		
671134	NW 14 Street	NW 25 Street	0.7	Reconstruct 4 Lanes	CST 2,00					10
	CULVERT CRC N. Royal Poinciana & E Westward Drive & Es NW 106 Street & NW (Various Loca	isplanada Canal planada Canal / S River Drive		Install New Oulverts and Drainage	AF					
	ENGINEERING ADM	INISTRATION		Administration	700	700	700	700	700	
	RESURFAC SW 67 Avenue & S SW 109 Avenue South NW 12 StreetNW 62 Avenue to I SW 60 StreetUS-1 to SW 5 SW 72 AvenueSW 64 Street to NW 74 Avenue South of NW NW 74 Avenue South of NW NW 74 StreetNW 72 A NW 78 AvenueNW 12 Street to SW 64 StreetSW 67 Aven (Various Lc	W 80 Street of SW 32 Street W 78 Avenue - Completed 7 Avenue - Completed SW 56 Street - Completed 74 Street - Completed wenue to FEC RR NW 15 Street - Completed ue to SW 62 Avenue	B	Paving, Widening. Drainage, Striping			CEI 8	CEI 70	PE 150 CEI 150 CST 1.200	

\* Subject to Long Range Plan Amendment

AF Additional Funding in Prior Years

8 Requires full consideration of bicycle accomodations in accordance with Bicycle Facilities Plan



.

PAGE 215

 $|_{\Sigma}$ 

	PROJECT D	ESCRIPTION			PRO	POSED		TENTATIN	E THREE	YEAR	PROGR	AM	
Project Number	FROM	то	Length (Mi.)_	TYPE OF WORK	2001-02	2002-03		2003-04	2004-	05	2005	-08	Map No.
	NW 79 Avenue & NW SW 87 Avenue SR-826 & N SW 104 Street & SW 11 NW 106 Street-NW 104 A NW 58 StNW 102 Avenue to I	nue & US-1 24 Street To SW 21 Street 25 Street - Completed & SW 68 Street W 74 Street 07 Avenue - Completed venue to NW S River Drive		Intersection Improvements		CEI	14 0	PE 8 CEI 8 CST 64	PE CEI CST		PE CEI CST	140 140 1.120	
	TRAFFIC CONT Coral Way & SW 68 NW 82 Avenue & Park Botil Coral Way & SW 62 Av NW 99 Avenue NW 99 Avenue NW S River Drive	Avenue - Completed levard - Under Construction re - Under Construction & NW 25 Street		Signalization		CEI		PE 6 CEI 6 CST 48	PE CEI CST		PE CEI CST	140 140 1,120	

				_	
TOTAL COSTS	5.900	5,900	5,900	5,900	5,000

B Requires full consideration of bicycle accomodations in accordance with Bicycle Facilities Plan

DRAFT

	PROJE	ECT DESCRIPTION				PRO	POSED	TENTATIV	E THREE	E YEAR	PROGRA	м	
Project Number	FROM	то	Length (Mi.)	TYPE OF WORK	2001	-02	2002-03	2003-04	2004	4-05	2005-		Map No.
	DISTRICT	2 - MUNICIPALITIES		BISCAYNE PARK / EL PORTAL /A UNINC			HORES / NORTI MAMI-DADE CO		/ KEY B	HSCAY	NE		
	ROAD AN	D BRIDGE PROJECTS										_	
		NE 2 AVENUE	8										
871261	NE 36 Street	NE 87 Street	3.2	Beautification & Resurfacing			S						
	•	NE 2 AVENUE	8	Subject to Final Design Parameters	PE	200		UNDER DESIGN					
871268	NE 91 Street	NE 115 Street	1.5	by Village of Miami Shores			CST 1.200	1					11
	N	W 14 STREET	в				RE	DESIGN REQUI	ED				
671203	NW 10 Avenue	1-95	0.5	Widen to 3 Lanes and Resurface				1	CST	250	cst	350	12
	-	N 20 STREET	В	Resurface and Restripe							-		
671204	NW 2 Avenue	NE 2 Avenue	0.5	Existing 4 Lanes Curbs, Gutters and Sidewalks					сѕт	500			13
	N	W 95 STREET	B	Reconstruct 4 Lanes			DESIGN CO	MPLETED IN S	ECONDA	NRY .		Ī	
662358	NW 27 Avenue	NW 7 Avenue	2.0	Add Turn Lane	CST AF	550							14

AF Additional Funding in Prior Years

B Requires full consideration of bicycle accomodations in accordance with Bicycle Facilities Plan



	PROJECT	DESCRIPTION			Р	ROF	POSED	TENT	ATIV	E THRE	E YEAF	PROGR	AM	
Project Number	FROM	от	Length (Mi.)	ТҮРЕ ОГ ЖОЯК	2001-02		2002-03	2003-0	4	200	4-05	200;	5-06	Map No.
		I BOULEVARD LAN CONCEPT	B	Study	AF.			-					<u> </u>	
		RANSPORTATION ER PLAN	8	Study			<del>, , , _ , _ , _ , _ , _ , _ , _ , _ , _</del>							
·· ·	FLAGLE	ER STREET	в	Design and Construction	AF	•								
				Administration	AF									
610140	NW 2 Avenue	Biscayne Boulevard	0.5	Convert from One-way to Two-way	CST 50	00		UNDER DE	SIGN					15
	TAMIAMI CANAL ROAD	& TAMIAMI BOULEVARD	B	Drainage and		1								
671269	SW 8 Street	Flagler Street	t.2	Resurtacing				UNDER DE		CST	600			16
	ENGINEERING	ADMINISTRATION		Administration	25	io	250		250		250		250	<u>-</u>
	RESUR	REACING	8		<u> </u>	╉			_					
	SW 37 AvenueMain NW 37 Avenue N SW 17 Avenue S Baysho	t to N 115 Street - Completed Highway to Grand Ave orth of NW 9 Street re Drive to Micanopy Avenue is Locations)		Paving. Widening, Drainage, Striping	PE 5 CEI 5 CST 40	0	PE 35 CEI 35 CST 280	CEI	35 35 280	PE CEI CST	20 20 160	PE CEI CST	45 45 360	i.

AF Additional Funding in Prior Years

.

8 Requires full consideration of bicycle accompdations in accordance with Bicycle Facilities Plan

	PROJECT DESCRIPTION					PROPOSED			TENTATIVE THREE YEAR PROGRAM						
Project Number	FROM	то	Length (Mi.)	TYPE OF WORK	200	1-02	2002-03		2003-04	200	)4-05	200	5-06	Map No.	
	T.O.P.I.C.S. Coral Way & SW 31 Road - Comple NW 12 Avenue & NW 62 Street - Com NW 3 Avenue & NW 14 Street - Com Coral Way & SW 35 Avenue SW 2 Avenue & SW 3 Street (Various Locations)	pleted		Intersection Improvements	PE CEI CST	50 50 400	CEI	20 P 20 C 60 C	El 20			PE CEI CST	45 45 360		
	TRAFFIC CONTROL DEVICES Miami Avenue & N 15 Street - Under Con Grand/Mairi Hwy/McFarlane - Under Con S Bayshore Drive & Kirk Street (Various Locations)	istruction istruction		Signalization	PE CEI CST	50 50 400	CEI	20 P 20 C 60 C	El 20	CEI	20 20 160		45 45 360		

TOTAL COSTS	3,000	2,200	2.200	2,200	t,950

DRA

	PROJECT DE	SCRIPTION			PR	OPOSED	TENTATIV	E THREE YEAF	PROGRAM		
Project Numb <del>e</del> r	FROM	то	Length (Mi.)	TYPE OF WORK	2001-02	2002-03	2003-04	2004-05	2005-06	Map No.	
	DISTRICT 3 - MI	UNICIPALITIES		BAY HARBOR ISLANDS NORTH MIAMI / NORTH MIA SUNNY ISLES BEACH / M	MI BEACH / Q	OLDEN BEACH /	BAL HARBOUR	I/AVENTURA	• <u>-</u>		
	ROAD AND BRIE	DGE PROJECTS						<u>.                                    </u>			
	NE 12 A	VENUE	8	Widen to 3 Lanes			-			$\square$	
671379	NE 151 Street	NE 167 Street	1.0	T.O.P.I.C.S. Improvement			SIGN COMPLET		CST 775	17	-
	NE 15 A	VENUE NE 170 St <del>reet</del>	B	Widen to 4 Lanes		DE	ESIGN COMPLET	ED	CST 1.100		
671306	NE 159 Street NE 170 Street	NE 163 Street Miami Gardens Drive	1.5	Widen to 3 Lanes T.O.P.I.C.S. Improvement		DE	SIGN COMPLET	1		18	
	NW 17 A	VENUE	В			DE	SIGN COMPLET	ED			
671308	NW 119 Street	Opa Locka Boulevard	1.0	Widen to 5 Lanes 🛛 🖉	CST 2.20	0 CST 200				19	
	NW 47 A	VENUE	В								
662281	Palmetto Expressway	NW 183 Street	1.0	Widen to 5 Lanes		CONST	RUCTION COM				

AF Additional Funding in Prior Years

8 Requires full consideration of bicycle accomodations in accordance with Bicycle Facilities Plan

DRAFT

	PROJECT D	DESCRIPTION			PRO	POSED	TENTATIV	E THREE YEAR	PROGRAM		
Project Number	FROM	то	Length (Mi.)		2001-02	2002-03	2003-04	2004-05	2005-06	Map No.	
	NW 87	AVENUE	6	Bridge over I-75							
671311	NW 138 Street	NW 154 Street	t.0	and Approaches	CST 300 AF		SIGN COMPLET T FM #4105101 (			20	
	NW 87	AVENUE	8	2 to 4 Lanes		DE	SIGN COMPLET	ED			
671310	NW 154 Street	NW 186 Street	2.0	R/W (By Developer)	AF	CST 2,300	CST 1,000			21	
	NE 123/1	25 STREET	в	· Widen to 4 Lanes and		CON	STRUCTION BY	FDOT			
671312	West Divie Highway	NE 6 Avenue	0.2	Closure of West Divie Highway	AF		IC STUDY COMI (LOCAL SHARE			22	
	N 159	STREET	Ð								]
671301	NW 6 Avenue NE 8 Avenue	NE 8 Avenue (Deferred) NE 19 Place	3.0	T.O.P.I.C.S. Improvement Widen Intersections	AF	UNI	ER CONSTRUC			23	
	MIAMI GARDENS	DRIVE CONNECTOR	в			B	W BY DEVELOF	YER			]
671363	US-1	William Lehman Causeway	0.5	New 4 Lane			PE 400	l i	CST 300	24	
	ENGINEERING	ADMINISTRATION		Administration	300	300	300	300	300		

AF Additional Funding in Prior Years

B Requires full consideration of bicycle accomodations in accordance with Bicycle Facilities Plan CICR County (searchine Grant Research

CIGP County Incentive Grant Program

ROAD IMPACT FEE: DISTRICT 3

PAGE 221

1

ر ر سر .

2-t

	PROJECT DESC	RIPTION			PRO	POSED	TENTATIV	E THREE YEAR	PROGRAM	
Project Number	FROM	то	Length (Mi.)	TYPE OF WORK	2001-02	2002-03	2003-04	2004-05	2005-06	Map No.
	RESURFAC NW 154 Street-US-27 to NW 1 NW 32 Avenue & N Golden Beach Drive-Terracina Aven NW 195 Drive East of (Various Loca	22 Avenue - Completed W 123 Street ue to N Parkway - Completed NW 57 Avenue	B	Paving, Widening, Drainage, Striping						
	T.O.P.I.C. SR-628 & NE 10 Aven NW 77 Court & NW 154 S NE 199 Street/Aventura BivdU (Various Loca	ue - Completed Street - Completed IS-1 to W Dixie Highway		Intersection Improvements						
	TRAFFIC CONTRC W Dixie Highway & N NW 22 Avenue & NW 127 N Miami Avenue & N 199 : W Country Club Drive & NE 190 S (Various Loca	NE 164 Street Street - Completed Street - Completed itreet - Under Construction		Signatization						

TOTAL COSTS	2.8	0 2,800	2,800	2,800	2,475	

B Requires full consideration of bicycle accomodations in accordance with Bicycle Facilities Plan

DRAFT

	PRO	DJECT DESCRIPTION		RUAD IMPACT FEE (000's)	<u> </u>	PROF	POSED	TENTATIV	E THREE YEAR	PROGRAM	$\Box$	
Project Numb <del>e</del> r	FROM	то	Length (Mi.)	TYPE OF WORK	2001-1	02	2002-03	2003-04	2004-05	2005-06	Map No.	
		DISTRICT 4		UNINCOF	PORATED	MIAMI	-DADE COUNT	Y				
	ROAD	AND BRIDGE PROJECTS							••			Ì
·	· · · · · · · · · · · · · · · · · · ·	NW 6 STREET		Traffic Enginering Study				50				
	NW 132 Avenue	NW 118 Avenue	1.5	Improve Level of Service (LOS)								
		NW 12 STREET	8									
	NW 137 Avenue	NW 127 Avenue	1.0	2 to 4 Lanes	CST	200	DESIGN	I AND CONSTRU	JCTION BY DEV	ELOPER		
			B								25	
	NW 127 Avenue	NW 117 Avenue	1.0	2 to 4 Lanes	R/W CST	500 200	DESIGN	AND CONSTRU	JCTION BY DEV	ELOPER		
		W 137 AVENUE	В				UNDER	DESIGN IN SEC LOCAL SHARE				
662446	SW 8 Street	NW 12 Street	1.5	New 6 Lanes	AF	ة 	DDITIONAL FUI	NDING FDOT FN	#2512941 (CIG	ė) 	26	
		SW 147 AVENUE	B				UN	DER CONTRUC				]
671479	SW 42 Street	SW 26 Street	1.0	2 to 4 Lanes	AF						27	

\* Contribution in lieu of Road Impact Fee revenue. Reimbursement in accordance with Impact Fee Ordinance modification

AF Additional Funding in Prior Years

B Requires full consideration of bicycle accomodations in accordance with Bicycle Facilities Plan

CIGP County Incentive Grant Program

									THOMES INTER TOTAL COURS				
]		PROGRAM	EE YEAR	'e thri	TENTATIV	POSED	PRO				OJECT DESCRIPTION	PR	
	Map No.	2005-06	)04-05	20	2003-04	2002-03	02	2001-	TYPE OF WORK	Length (Mi.)	то	FROM	Project Number
1 10									Reconstruction, Drainage	B	SW 137 AVENUE		
	33		_		CST 1,650	CST 1.650	t, <b>5</b> 00	CST	Intersection Improvements Curb and Gutter	2.0	SW 56 Street	SW 88 Street	<u>.</u>
										в	SW 137 AVENUE		
	34				DER CONSTRUC	UNE		AF	2 to 6 Lanes	2.0	SW 152 Street	SW 184 Street	671510
C.					UNDER DESIGN EVELOPER - SC					в	SW 184 STREET		
õ	35						1.700	CST	2 to 4 Lanes	2.0	SW 127 Avenue	SW 147 Avenue	671572
]			-							в	SW 184 STREET		
Ì	36					UND		AF	Widen to 5 Lanes	0.4	Franjo Road	U.S. 1	662257
		900	900		900	900	900		Administration		EERING ADMINISTRATION	ENGIN	
		CEI 130	130 130 1.040	CEI	CEI 40	PE 30 CEI 30 CST 240	30 30 240	PE CEt CST	Paving. Widening, Drainage. Striping	В	RESURFACING 87 Avenue to SW 82 Avenue - Completed 35 Avenue to Old Cutler Road - Completed 59 Street & SW 139 Place 7 184 Street to SW 188 Street - Completed 7 144 Street to SW 112 Street - Completed 7 144 Street to SW 168 Street - Completed 7 184 Street to SW 189 Street - Complete	SW 136 StreetSW 8 SW 1 SW 197 AvenueSW SW 97 AvenueSW SW 77 AvenueSW SW 87 AvenueSW	

AF Additional Funding in Prior Years

.

B Requires full consideration of bicycle accomodations in accordance with Bicycle Facilities Plan

DRAFT

.

Ż

r					· · · · ·	· · ·				_					
	PROJECT DE	SCRIPTION				PRO	POSED		TEN	TATIV	e thre	E YEAR	PROG	RAM	
Project Number	FROM	то	Length _ (Mi.)	TYPE OF WORK	2001	-02	2002-	03	2003	3-04	200	04-05	20	05-06	Map No.
	T.O.P.I SW 82 Avenue & SW 93 Avenue & SW 67 Avenue & SW 11 Kendall Drive & SW 136 Street-US South Dadeland BoulevardDade SW 137 Avenue & C SW 87 Avenue & Fairawy Heights Boulav SW 152 Ave & SW 152 Ave & SW 152 Ave & SW 152 Ave & SW 153 Avenue &	SW 136 Street SW 152 Street 04 Street - Completed SW 99 Court -1 to SW 83 Court sland Boulevard to Datran Drive country Walk Drive SW 129 Terrace ard & SW 101 Avenue 98 St - Completed		Intersection Improvements	PE CEI CST	30 30 240	PE CEI CST	30 30 240		40 40 320		130 130 1,040	PE CEI CST	130 130 1.040	
	TRAFFIC CONT Bird Road & SW 122 / SW 152 Ave & SW 152 Str (Various L	Avenue - Completed reet - Under Construction		Signalization	PE CEI CST	30 30 240	PE CEI CST	30 30 240		40	PE CEI CST	130 130 1.040	PE CEI CST	130 130 1.040	

TOTAL COSTS	6,800	6,300	8,300	6,300	8,300

DRAFT

	PROJECT DESCRIPT	TON			PRO	Posed	TENTATIV	E THREE YEAR	PROGRAM		
Project Number	FROM	то	Length (Mi.)	TYPE OF WORK	2001-02	2002-03	2003-04	2004-05	2005-06	Map No.	
	DISTRICT 6 - MUNICIF	PALITIES		UN	HOMESTEAL INCORPORATE	D / FLORIDA CI D MIAMI-DADE					
		OJECTS			·			- 10 0			
	SW 320 STREET (Mowry Drive)		B			DE	ESIGN COMPLET	red			
671615	SW 187 Avenue	U.S. 1	1.0	Widen to 3 Lanes		R/W B	CITY OF HOME	ESTEAD			5,1
	SW 328 STREET		8				UNDER DESIGN				
671617	SW 162 Avenue	SW 152 Avenue	1.0	. Widen to 4 Lanes		CONS					
 	SW 328 STREET		B				DESIGN REQUI				69
671605	U.S. 1	SW 162 Avenue	1.3	Widen to 4 Lanes		CONS	TRUCTION UNF				
	SW 344 STREET		8	Add 2 Lan <del>es</del> and			AND CONSTRU				1
610131	SW 152 Avenue	SW 132 Avenue	2.0	Reconstruct 2 Lanes Including FP&L Utility Relocation	AF	REIMBURSEN	ENT BY MIAMI-I				
	CARIBBEAN BLVI	>	В	Traffic Study	50						
	H.E.F.T.	Anchor Drive	0.4								

AF Additional Funding in Prior Years

B Requires full consideration of bicycle accomodations in accordance with Bicycle Facilities Plan

	PROJECT DES	CRIPTION			PR	OPOSED		TENTATI	VE THREE	YEAR	PROGRAM	
Project Number	FROM	то	Length (Mi.)	TYPE OF WORK	2001-02	2002-0	3	2003-04	2004-	05	2005-06	Map No.
	ENGINEERING ADI	MINISTRATION		Administration	10	,	100	100		100	100	,
	RESURFA SW 137 Avenue North Marlin RoadUS-1 to Lena (Verious Loc	of SW 312 Street aire Drive - Completed	В	Paving. Widening. Drainage. Striping	PE 44 CEI 44 CST 324	CEI	40 40 320	PE 40 CEI 40 CST 320	CEI	40 40 320	PE 40 CEI 40 CST 320	
	T.O.P.I.C (Various Loc			Intersection Improvements	PE 41 CEI 41 CST 321	CEI	40 40 320	PE 40 CEI 40 CST 320		40 40 320	PE 40 CEI 40 CST 320	
	TRAFFIC CONTR (Various Loc			Signalization	PE 4 CEI 4 CST 36	S CEI	50 50 400	PE 50 CEI 50 CST 400		50 50 400	PE 56 CEI 56 CST 400	D

TOTAL COSTS	1,400	1,400	1,400	1,400	1,400

8 Requires full consideration of bicycle accomodations in accordance with Bicycle Facilities Plan

DRAFT

·	· · · · · · · · · · · · · · · · · · ·			ROAD IMPACT FEE (000's)						
	PROJECT D	ESCRIPTION			PR	OPOSED	TENTATIV	E THREE YEAR	PROGRAM	
Project Number	FROM	то	Length (Mi.)	TYPE OF WORK	2001-02	2002-03	2003-04	2004-05	2005-06	Map No.
	DISTRICT 7-M	UNICIPALITIES		CORAL GA	BLES / UNINCO			ITY	<u> </u>	
	ROAD AND BRI	DGE PROJECTS						•		
	LE JEUN	NE ROAD	8							
671703	U.S. 1	Ingraham Highway	1.3	Paving, Shoulder Restoration, Striping and Drainage		CONS				
				Administration	30	30	30	30	30	
		FACING Locations)	В	Paving, Widening, Drainage, Striping	PE 12 CEI 12 CST 96	CEI 12	CEI 12			2
	Old Cutler Road & SW Levante Avenue-San A Red Road-Lugo A Douglas Road-Main Hig Granada Boulevard-S Anastasia Avenue & Se Riviera Drive & Youth Center LeJeune Road & LeJeune Road	P.I.C.S. 128 Street - Completed maro Drive to Red Road venue to City Limits hway to Edgewater Drive govia Street - Completed University Drive Improvements Andalusia Avenue d & Coral Way on Next Page)		Intersection Improvements						

B Requires full consideration of bicycle accomodations in accordance with Bicycle Facilities Plan

-

	PROJECT DESCRIPTION				Pł	IOPOSED		TENTATI	VE THREE	YEAR	PROGRAM	
Project Number	FROM	то	Length (Mi.)	TYPE OF WORK	2001-02	2002	-03	2003-04	2004-0	<b>)</b> 5	2005-08	Ma No
	T.O.P.I.C.S. (Continued) Bird Road & Red Road Coral Way & Red Road Coral Way & Segovia Street Alhambra Circle Improvements (Various Locations)			Intersection Improvements								
	TRAFFIC CONTROL DEVICES Biltmore Way & LeJeune Road Granada Boulevard & Bird Road Ponce Circle Park Area Coral Way & Alhambra Circle Giralda Avenue & Douglas Poad Galiano Street & Giralda Avenue Salzedo Street & Aragon Avenue Salzedo Street & Granada Bouleva Old Cutler Road & SW 105 Street Hardee Road & Granada Bouleva San Amaro Drive & Centosa Avenue Campo Sano Drive & Centosa Avenue Sunrise Avenue & Ingraham Terra Blue Road & Ponce de Leon Boulev US 1 & Stanford Drive Red Road & SW 74 Street - Comple Coral Way & Segovia Street - Comple Miracle Mile Improvements (Various Locations)	e e t t court coe aard		Signalization	CEI	10 PE 10 CEI 10 CST	10 10 80	PE 1 CEI 1 CST 8	CEI	10 10 80		0 0

		— — I			
TOTAL COSTS	250	250	250	250	250
······································					

ROAD IMPACT FEE; DISTRICT 7



ial

DRAFT

1

		<u> </u>		ROAD IMPACT FEE (000's)	<u> </u>			т						
	PROJECT DESC	RIPTION				PROF	POSED	TE	NTATIV	e Three	YEAR	PROGRA	Ŵ.	
Project Number	FROM	то	Length (Mi.)	TYPE OF WORK	2001-0	2	2002-03	200	3-04	2004	-05	2005	-06	Map No,
	DISTRICT B - MUN			MIAMI BEA		CORP		I-DADE	COUNT	rr				
	ROAD AND BRIDGI	E PROJECTS							. <u> </u>					
-	DADE BOULEVARD/23 STREE	T BRIDGE REPLACEMENT	6	Bridge Replacement										
671804		S CANAL	Bridge	and Additional Road Repairs	AF	I	CST 1,954	ĖSIGN U	NDERW	AY				37
	PINE TREE/LA GO	ACE DRIVE	8										_	
871805	South of 51 Street	63 Street	1.0	Resurfacing and Striping			CONS			PLETED				
	ENGINEERING ADM	INISTRATION		Administration		450	450		450		450		450	
	RESURFAC	BNR	B	Paving, Widening,	PE	110	PE 60	PE	125	PE	125	PE	125	
	(Various Loca	ations)		Drainage, Striping	CEI	110	CE1 60		125		125 1,000	CEI	125 1.000	
	T.O.P.i.C. Alton Road & 2			Intersection Improvements	CEI		PE 60 CEI 60 CST 460	CEI	125	CEI	125 125	PE CEI	125 125	
	(Various Loca	stions)				<b>9</b> 20	رية 480		1,000	CST	1.000	UST	1,000	

AF Additional Funding in Prior Years

.

B Requires full consideration of bicycle accomodations in accordance with Bicycle Facilities Plan

.

.

. .

4

	PROJECT DESCRI	PTION		HUAD IMPACT FEE (000 S)	PRO	OPOSED	TENTATIV	E THREE YEAR	PROGRAM	Γ
Project Number	FROM	то	Length (Mi.)	TYPE OF WORK	2001-02	2002-03	2003-04	2004-05	2005-08	Map No.
	TRAFFIC CONTROL I Michigan Avenue & 17 Stre Bay Road & Dade Bo West Avenue & 8 Street - Um Venetian Causeway & I Venetian Causeway & V Venetian Causeway & V Venetian Causeway & Venetian Causeway & Venetian Causeway & Venetian Causeway & Venetian Causeway & Venetian Causeway & Venetian Causeway & Nendian Avenue & 17 Street Alton Road & Dade Boulevan Alton Road & Dade Boulevan Meridian Avenue & 85 Street Convention Center Drive & Dade Bo Meridian Avenue & 17 St Vashington Avenue & 17 St Washington Avenue & 15 Street Washington Avenue & 15 Street Ocean Drive & 10 Stree Dine Tree Drive & 47 Street Pine Tree Drive & 45 Street Pine Tree Drive & 17 Street - U (Various Locatic	et - Completed oulevard der Construction Dilido Drive East Bridge Nest Bridge Nest Bridge Nest Bridge Nest Bridge Nest Bridge Nest Bridge Nest Bridge Nest Bridge Island (K) t - Under Design t - Pending et - Pending et - Completed et - Completed et - Completed et - Construction incoln Road t - Pending et - Pending t - Pending et - Pending t		Signalization	PE 116 CEI 115 CST 920		CEI 125			5
[	TOTAL CO	STS			3,85	io 4,2	10 4,201	4,200	4,20	10

				ROAD IMPACT FEE (000's)							
	PROJECT DE	ESCRIPTION			PROPO	SED	TENTATIV	E THREE YEAR	PROGRAM		
Project Number	FROM	то	Length (Mi.)	TYPE OF WORK	2001-02	2002-03	2003-04	2004-05	2005-06	Map No.	
	DISTRICT 9 - M	UNICIPALITIES		UN	HIALEAH / HI INCORPORATE	ALEAH GARDE D MIAMI-DADE	NS / COUNTY				
	ROAD AND BRID	OGE PROJECTS									
	NW 47 #	VENUE	B								13
671908	Bridge over Lit	tle River Canal	Bridge	Widen Bridge to 5 Lanes		UNC	ER CONSTRUC			38	
	W 60 S	TREET	В			R/W	SIGN COMPLET BY CITY OF HIA	LEAH			
671914	W 28 Avenue	SR-828	1.0	Widen to 4 Lanes with Crossing under SR-826	CST 650 <i>AF</i>	FDO CST 650	T FM #4105081 ( CST 650	CIGP)		39	
671914	SR-826	W 12 Avenue	1.0	Widen to 4 Lanes							
	N <del>W</del> 62 A	VENUE	В			DE	SIGN COMPLET	ED			~
671918	NW 105 Street	NW 138 Street	2.0	2 to 3 Lanes •			TION PARTIALLY	UNFUNDED	CST 650	40	ъ.,
	W 68 S	TREET	8								
671951	W 19 Court	W 18 Avenue	0.25	Add Lane On S Side And Signalization	AF	DESIGN	ODIFICATION #	EQUIRED			1.2
			8							41	
671982	W 21 Court	W 19 Court	0.25	Add Lane On S Side - Includes Bridge Widening		CONS	UNDER DESIGN TRUCTION UNF				

AF Additional Funding in Prior Years

8 Requires full consideration of bicycle accomodations in accordance with Bicycle Facilities Plan

CIGP County Incentive Grant Program

	PROJECT DE	SCRIPTION			PROPO	SED	TENTATIV	E THREE YEAR	PROGRAM		
Project Number	FROM	то	Length (Mi.)	TYPE OF WORK	2001-02	2002-03	2003-04	2004-05	2005-06	Map No.	
	W 76 S	TREET									
671952	W 36 Avenue	W 28 Avenue	0.5	2 to 5 Lanes			[ UNDER DESIGN TRUCTION UNFI		1		
671952	W 28 Avenue	W 20 Avenue	1.0	2 to 5 Lanes			UNDER DESIGN TRUCTION UNFI				
	NW 107 A	AVENUE	<b></b>				UNDER STUDY				
671915	Okeechobee Road	NW 138 Street	0.5	2 to 5 Lanes		CONS	TRUCTION UNF				12
	NW 138 5	STREET	8				UNDER STUDY	ļ			
671915	NW 107 Avenue	NW 97 Avenue	1.0	2 to 5 Lanes		CONS					
	ENGINEERING AI	DMINISTRATION	-	Administration	150	150	150	150	150		
	RESURF	ACING	B								
	(Various L	ocations)		Paving, Widening, Drainage, Striping							

B Requires full consideration of bicycle accomodations in accordance with Bicycle Facilities Plan

DRAFT

PAGE 235

	PROJECT DESC	CRIPTION			PROPC	SED	TENTATIV	E THREE YEAR	PROGRAM	
Project Number	FROM	то	Length (Mi.)	TYPE OF WORK	2001-02	2002-03	2003-04	2004-05	2005-06	Map No.
	T.O.P.I.C W 8 Avenue & W 68 St E 4 Ave & E 56 St NW 31 Avenue & N (Various Loc	treet - Completed - Completed IW 95 Street		Intersection Improvements						
	TRAFFIC CONTRO W 68 StreetW 21 Court to W W 32 Avenue & W 68 St (Various Loc	17 Court - Under Design reet - Under Study		Signalization						

TOTAL COSTS	800	800	800	800	800

DRAFT PAGE 236





## THIS PAGE INTENTIONALLY LEFT BLANK

.

## MIAMI-DADE COUNTY TRANSPORTATION IMPROVEMENT PROGRAM IMPROVEMENT THREE CENTS LOCAL OPTION GAS TAX FISCAL YEARS 2000-01 to 2005-06

## **INTRODUCTION**

The Capital Improvement Three Cent Local Option Gas Tax, authorized by Section 336.025, Florida Statute (1993) became effective on January 1 1994. It was reduced to three cents (from previous five cents). In accordance with state statute, proceeds of this tax have been programmed fo transportation expenses needed to meet the requirements of the capital improvement element of the adopted comprehensive plan.

The Municipal distribution schedule is valid unless modified by passage by the voters of the transportation component of general obligation bonc issue. The actual distribution to the municipalities is based on a weighted formula which accounts for percentage of population and center line mileage of municipal roadway for each city. The 2000-01 preliminary distribution is shown on the following table:

## FY 2000-01 MUNICIPAL DISTRIBUTION

Aventura	\$8,585	Miami	\$2,098,100
Bal Harbour	27,473	Miami Beach	534,603
Bay Harbor Islands	34,850	Miami Shores	78,327
Biscayne Park	26,898	Miami Springs	93,928
Coral Gables	316,069	North Bay Village	54,760
El Portal	24,623	North Miami	344,398
Florida City	104,233	North Miami Beach	238,678
Golden Beach	18,025	Opa-Locka	146,908
Hialeah	1,279,050	Pinecrest	71,013
Hialeah Gardens	78,865	South Miami	113,138
Homestead	202,038	Sunny Isles Beach	1,620
Indian Creek Village	14,506	Surfside	32,120
Key Biscayne	71,904	Sweetwater	116,948
Medley	17,845	Virginia Gardens	18,961
-		West Miami	57,494

In 2000-01, the estimated net revenue for the local option gas tax was projected at \$23.946 million with \$6.226 million to be distributed to the municipalities and \$17.72 million to the County. The estimated local option net gas tax revenue, based on state figures for fiscal year 2002 is estimated at \$24.6 million of which \$6.4 million is to be distributed to the eligible cities and \$18.2 million is to be allocated to the County. Based or historical data, the County has programmed ninety-five percent (95%) of the anticipated proceeds.

## **COUNTY TRANSPORTATION PROJECTS**

The County reviews the Local Option Gas Tax distribution between Miami-Dade Public Works Department and Metro-Dade Transit Agency on an annual basis for most effective use of this limited funding source.

The 2001-02 Capital Improvement Local Option Gas Tax Program (\$19.942 million), budgeted at 95%, is divided into two categories. The firs category includes all Public Works related projects which address the traffic safety and roadway improvement related needs. The second categor deals with transit improvements for Dade County's urban transportation systems. The related projects are detailed in the following pages and in this section for the multimodal transit improvement program (pages \_\_\_\_\_\_ to \_\_\_\_\_ of this document). These projects are summarized below.

## **PUBLIC WORKS PROJECTS**

Countywide Services	Millions of Dollars
Traffic Counts	0.065
Traffic Calming	0.100
Pavement Markings	0.250
Traffic Loop Repairs	0.250
Engineering and Construction Supervision	0.230
Traffic Control Devices	2,250
	\$ 3 145

Unincorporated Area Services:	Millions of Dollars
Engineering and Construction Supervision	0.120
Pavement Markings	0.435
Sidewalks and Pedestrian Paths	0.500
Road Resurfacing	<u>1.700</u>
	\$ <u>2,755</u>

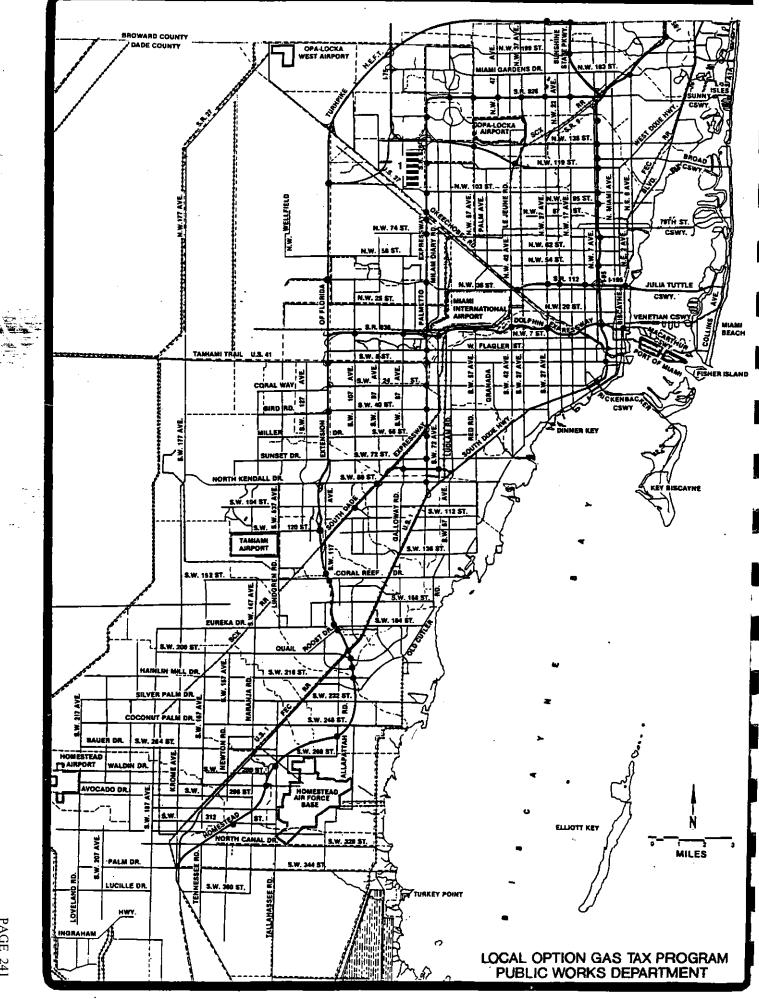
## TRANSIT PROJECTS

## Countywide Services:

Replacement of Buses and Equipment	3.731
Mass Transit Infrastructure and Operating	<u>10.311</u>
	\$14.042

## Local Option Gas Tax Total: 19,942 million dollars

8 / 11



PAGE 24

# THIS PAGE INTENTIONALLY LEFT BLANK

,

•

-

#### MIAMI-DADE COUNTY METROPOLITAN PLANNING ORGANIZATION TRANSPORTATION IMPROVEMENT PROGRAM LOCAL OPTION GAS TAX (COUNTYWIDE) (000's)

PROJECT DESCRIPTION				PROP	PROPOSED		TENTATIVE THREE YEAR PROGRAM				
Project Number	FROM	то	Length (Mi.)	type of work	2001-02	2002-03	2003-04	2004-05	2005-06	Map No.	
	W 24 AV	'ENUE					UNDER DESIGN				
610157	W 52 Street	W 76 Street	1.5	2 to 5 Lanes		CO1		RIF 9		1	
<b>1</b>	NW 122 5	STREET	B				UNDER DESIGN		_		
610156	Okeechobee Road	NW 67 Avenue	1,0	2 to 5 Lanes		CONS					
	CONSULTANT TR (Various L		•	Collection of Traffic Volume Data to Evaluate Existing Level of Service	6	65	65	65	65		
	ENGINEERING AND SUPERI			Inspection and Supervision	15	) 150	150	150	150		
	PAVEMENT (Verious L			Provide Additional Striping to Enhance Traffic Operation and Safety	25	) 250	250	250	250		
SCHOOL ZONE FLASHING LIGHTS (Various Locations)			Provide Overhead Zones and Flashing Lights	PE 10 CEI 10 CST 80	0 CEI 100	CE 100	CE1 100				

B Requires full consideration of bicycle accomodations in accordance with Bicycle Facilities Plan

DRAFT

PAGE 243

· · · · · ·

 $\sim$ 

12

#### MIAMI-DADE COUNTY METROPOLITAN PLANNING ORGANIZATION TRANSPORTATION IMPROVEMENT PROGRAM LOCAL OPTION GAS TAX (UNINCORPORATED) (000's)

PROJECT DESCRIPTION					PRO	POSED	TENTATIVE THREE YEAR PROGRAM			
Project Number	FROM	то	Length (Mi.)	TYPE OF WORK	2001-02	2002-03	2003-04	2004-05	2005-06	

PUBLIC WORKS PROGRAM LOCAL OPTION GAS TAX	TOTAL	5,900	5,900	5,900	5,900	5,900
DISBURSEMENTS						

TRANSIT PROGRAM LOCAL OPTION GAS TAX DISBURSEMENTS	TOTAL	3,731	6,429	6,429	6,429	6,429
--	-------	-------	-------	-------	-------	-------

LOCAL OPTION GAS TAX DISBURSEMENTS	GRAND TOTAL	9,631	12,329	12,329	12,329	12,329

DRAFT PAGE 246





# THIS PAGE INTENTIONALLY LEFT BLANK

# TRANSPORTATION IMPROVEMENT PROGRAM FISCAL YEAR 2001/2002 to 2005/2006 IMPROVEMENTS BY PRIVATE SECTOR

This section addresses road improvement commitments made by private developers during the regional and local development approval process. The improvements listed are necessary to help mitigate traffic impacts of specific large development projects such as Developments of Regional Impact (DRI) and other major zoning requests reviewed by the Dade County Development Impact Committee (DIC). These road improvement commitments are contained in County Commission zoning resolutions and/or documents proffered by development interests to the Commission. In some cases, especially DRI development orders, sketch drawings of the improvements are attached to these legal documents. The last column of the table in this section contains either the Commission Resolution Number or the official record book/page number associated with each improvement, which is necessary to obtain copies of the associated legal document from official County records or the Planning, Development and Regulations Department.

Unlike other parts of the TIP, the construction of improvements in this section are normally not linked to specific dates, but instead, are usually dependent upon the construction schedule of a specific development project, which can vary considerably according to the market and other conditions. The Estimated Construction Year column is a projection of when the private development will reach the associated building permit or Certificate of Occupancy stage listed in the Construction Timing column.

It should be noted that DRI development orders and other zoning resolutions for large development projects may also contain public sector road improvement commitments. These improvements are listed in other sections of the TIP under the public agency responsible for the improvement.

The total cost of the private road improvements estimated to be built during Fiscal Year 2001-02 is over \$26 million.

	Millions
	of Dollars
North Bay Road at Sunny Isles	0.101
N.W. 58 Street	0.175
N.W. 12 Street	9.500
H.E.F.T. at N.W. 12 St. (Interchange and ramps)	16.500
	\$26,276

#### MIAMI-DADE COUNTY METROPOLITAN PLANNING ORGANIZATION TRANSPORTATION IMPROVEMENT PROGRAM IMPROVEMENTS BY PRIVATE SECTOR

91 #	ZONING NAME / NUMBER	PROJECT LOCATION	TYPE OF WORK	ESTIMATED CONSTRUCTION YEAR AND COST	CONSTRUCTION TIMING	COMMISSION RESOL OR COVNANT ORB. PAGE #
1	FELIX REALTY COMPANY (BEACON TRADE PORT -DRI) 94-286	NW 12 Street From NW 107 Avenue To NW 137 Avenue	Construct as 4-lane divided highway	2001-2002 \$9,500,000	Completion prior to issuance of the first certificate of use and occupancy for any retail / commercial development.	Resolution Z-33-97
2	FELIX REALTY COMPANY (BEACON TRADE PORT -DRI) 94-286	H.E.F.T. at NW 12 Street	Construct a new full interchange	2001-2002 \$12,500,000	Completion prior to issuance of the first certificate of use and occupancy for any retail / commercial development.	Resolution Z-33-97
3	FELIX REALTY COMPANY (BEACON TRADE PORT -DRI) 94-286	H.E.F.T. at NW 12 Street	Construct 2 access ramps	2001-2002 \$4,000,000	Completion prior to issuance of the first certificate of use and occupancy for any retail / commercial development.	Resolution Z-33-97
4	DORAL ISLE STATION	NW 58 Street Between NW 99 Avenue and NW 107 Avenue	Reconstruct north 2-isnes	2001-2002 \$175,000		
5	THE PARTHENON	North Bay Road From Sunny Isles Boulevard North 1200 Ft. approximately	Reconstruct full road	2001 \$101,000		
<b>-</b>	TOTALS		<u> </u>	25,276,000		

.





# THIS PAGE INTENTIONALLY LEFT BLANK

## 2002 TRANSPORTATION IMPROVEMENT PROGRAM AIRPORT ON-SITE IMPROVEMENTS

The Miami-Dade County Transportation Improvement Program includes capital improvements for the Aviation Department for the continued development of Miami International Airport and the General Aviation Airports. The funding for this program is primarily from revenue generated by the Aviation Department and from Federal and State grants. Major projects at Miami-Dade County's airports include phases of the following:

	Dollars
	<u>in Millions</u>
MIA – New Northside Runway	144.5
MIA – Midfield Taxiways Phase III	39.7
MIA – Concourse G	119.1
MIA – South Terminal Expansion Phase I	457.2
MIA – Concourse J	223.3
MIA – Concourse F Renovations	59.0
MIC/MIA Connector	400.0
MIA – Loading Bridges	8.2
MIA – New Concourse E Rotunda & West Conc.	7.0
(Preliminary Design Development)	
MIA - Land Acquisition	44.1
	1 603 1
TOTAL:	1,502.1

Note: Planning Studies, Refurbishment, Chiller Plant, Environmental clean up, Asbestos, Demolition, Cooling tower, Water & Sewer, Roofing, Communication and Telecommunication Equipment, Fire Alarm and Life Safety upgrades are not Transportation Improvement, they are however Capital Improvements.

#### MIAMI-DADE COUNTY METROPOLITAN PLANNING ORGANIZATION TRANSPORTATION IMPROVEMENT PROGRAM AIRPORT DEVELOPMENT - 2002

PROJECTS	TYPE OF WORK	PRO	POSED	TENTA	IVE THREE YEAR I	PROGRAM	FUNDING
		2001-02	2002-03	2003-04	2004-05	2005-06	SOURCE
MIAMI INTERNATIONAL AIRPORT	AIRPORT SUPPORT	3,80	D 3,00	10,157	10,156	10,156	LIFAA
LAND ACQUISITION		3,800 FM2549561	FM2540561				SM
MIAMI INTERNATIONAL AIRPORT	AIRSIDE IMPROVEMENT	25,26		25,265	25,265	25,264	LIFÁA
NEW NORTHSIDE RUNWAY	PROGRAM	FM2549071 3,50 FM2540981	FM2540981		FM2541071 3,000 FM2540981		SM SM
MIAMI INTERNATIONAL AIRPORT MIDFIELD TAXIWAYS PHASE III	AIRSIDE MIDPIELD IMPROVEMENT PROGRAM	15,00	3,60		3,600		LIFAA
MIAMI INTERNATIONAL AIRPORT CONCOURSE G	CONCOURSE IMPROVEMENT PROGRAM	3,50	FM2541871	35,573	FM2541671	35,572	
		3,500 FM2540231	2 		1,900 FM2540231	3,506 FM2540231	5M
MIAMI INTERNATIONAL AIRPORT SOUTH TERMINAL EXPANSION PROGRAM PHASE I	TERMINAL IMPROVEMENT PROGRAM	57,05	7 91,59	\$1,595	125,393	91,594	L/FAA
MIAM! INTERNATIONAL AIRPORT CONCOURSE J	CONCOURSE IMPROVEMENT PROGRAM	67,81	5 38,921	38,926	38,926	3,000	LIFAA SM
MIAMI INTERNATIONAL AIRPORT	CONCOURSE IMPROVEMENT	10,20	10,20	10,203	10,202	FM2540291 10,202	LIFAA
CONCOURSE "F" RENOVATIONS	PROGRAM		6,00 FM2541121		2,000 FM2541121		SM
MIAMI INTERNATIONAL AIRPORT	TERMINAL IMPROVEMENT	2,27		2,273		2,273	LITAA
LOADING BRIDGES	PROGRAM				···	1,400 FM4102851 3,500	SM
NEW CONCOURSE E	PROGRAM					3,508	SM
			· · · · · · · · · · · · · · · · · · ·	375,600	2,500	FM4102841	LIFAA
MIAMI INTERNATIONAL AIRPORT MICIMIA CONNECTOR TERMINAL ACCESS	LANDSIDE ACCESS IMPROVEMENT			11,400 FM4055651	2,500	4,000 FM4055651	SM
MIAMI INTERNATIONAL AIRPORT	(L/PAA) (SM)	\$202,16	3 \$188.18				

Page 1 of 2

•

#### MIAMI-DADE COUNTY METROPOLITAN PLANNING ORGANIZATION TRANSPORTATION IMPROVEMENT PROGRAM AIRPORT DEVELOPMENT - 2002

PROJECTS	TYPE OF WORK	PROP	OSED	TENTAT	FUNDING		
		2001-02	2002-03	2003-04	2004-05	2005-06	SOURCE
ALL DADE COUNTY PUBLIC AIRPORTS							TOTAL
TOTALS		202,163	188,189	811,244	206,615	233,886	1,502,097

Page 2 of 2

.

Funds pending current legislation cycle from the Governor's Fast Track Transportation Program - and the Florida Freight Stakeholders Task Force (FFSTF).

# THIS PAGE INTENTIONALLY LEFT BLANK

.

.



Part Two: 5-year project listing Multimodal port development

# THIS PAGE INTENTIONALLY LEFT BLANK

**Transportation Improvement Program** 

Fiscal Years 2002-2006

Multimodal Seaport Development

# THE DANTE B. FASCELL PORT OF MIAMI-DADE ("Port of Miami")

# TRANSPORTATION IMPROVEMENT PROGRAM STRATEGY

The Transportation Improvement Program (TIP) for the Port of Miami, currently the cruise capital of the world and the tenth largest container port in the United States, totals \$415 million over the next five years. The Seaport Department's TIP for Fiscal Years 2002-2006 represents the Port's strategy of optimizing facilities and enhancing throughput capability to meet the demands of the cargo and cruise industries. Projects include Port access improvements, cargo berthing expansion, cruise terminal improvements, new gantry cranes, channel dredging, security enhancements and parking expansions.

This program exemplifies the Port's policy of aggressively seeking grant funding from local, state and federal sources. This TIP reflects over \$110 million of grant funds. Approximately 26% of the five year program is financed through grant allocations.

## SPECIFIC ASPECTS OF THE PROGRAM

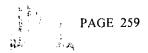
## Road Access

Surface transportation improvements to NE 5<sup>th</sup> and 6<sup>th</sup> Streets, NE 1<sup>st</sup> and 2<sup>nd</sup> Avenues will improve Port access for the heavy truck traffic utilizing the downtown streets. These improvements, currently underway, will pave and stripe the streets and will acquire additional right-of-way to widen the turning radii of the intersections to accommodate the large trucks. The Port has received \$3 million in Florida Freight Stakeholders Task Force/Fast Track funding for these improvements and anticipates project completion in fiscal year 2002.

## Intermodal Projects

Along with road access projects, the Port has included intermodal projects to increase cargo throughput capabilities. The TIP incorporates acquisition and development an off-Port container transfer facility accessible by rail, improvements to the rail connections between the Port and the facility and development of an on-Port railroad marshalling yard. These projects have received over \$12 million in Florida Seaport Transportation and Economic Development (FSTED) grants through its 320.20(4) bond program.

j j⊈korn



### New Cranes

The Port continues its cargo expansion program with projects designed to accommodate the larger cargo ships in service or on order. To this effect, the TIP includes the acquisition of four high profile Super Post-Panamax Container Gantry Cranes (numbers 11-14). The Port has received over \$4 million in grants from the FSTED Council for the purchase of Cranes 11 and 12. Delivery of Cranes 11 and 12 is anticipated in Fiscal Year 2002. Similarly, enhancements to container Cranes 1, 2 and 3 will increase the productivity of these older cranes, allowing them to become more efficient.

## Harbor Deepening

Critical to the Port's ability to provide access to large cargo vessels, Dredging Phase II will deepen the South channel and turning basin to a depth of 42 feet. This depth will meet the deep draft requirements of the larger cargo ships and allow the Port to remain competitive with the world's leading ports This project is funded with federal and state grants totaling over \$57 million and is scheduled for completion in fiscal year 2002. At this time the County is in the process of finalizing arrangements with the US Corps of Engineers to complete the project.

## Cargo Expansion

In conjunction with the dredging and crane acquisitions, Cargo Berths 6 and 7 will construct over 1800 additional linear feet of cargo berthing and crane rail extensions. Redevelopment of container yards and cargo gateway improvements, currently under construction, further improve the cargo facilities. These projects include over \$3 million in FSTED funds through its 320.20(4) bond program.

## Cruise Terminal Enhancements

Cruise terminal improvements continue to be a significant component of the Seaport's TIP, with over \$59 million worth of refurbishments, new construction, and improvements scheduled over the next five years. Two new parking garages at the cruise terminals will accommodate the parking demand imposed by the new "mega" ships currently calling at the Port, adding approximately 2,600 new parking spaces for cruise passenger vehicles.

## **Traffic Circulation Enhancements**

Traffic circulation enhancements, currently underway, will separate cruise and cargo traffic, thereby increasing safety for passenger vehicles and improving overall circulation at the Port. These improvements are critical to the Port's ability to increase throughput capacity.

## Seaport Security

In compliance with state-mandated security requirements, Port security enhancements are budgeted in FY 2002 and 2003. These enhancements include Port-wide closed-circuit television, alarm system, cargo area fencing, and access control systems. Furthermore, construction of additional INS and Customs office space in cruise terminals, a federal agency requirement, is included in the Security Enhancements project.

# Miami-Dade Seaport Department Transportation Improvement Program 2002 (in thousands)

[ <b></b> ]		[	Γ	T	Prop	osed	Tentative	Three Year	Program	r	ſ
CIP Project Number	Project	Type of Work	Project Cost	Prior Years Cost						Funding Code	Responsible Agency
			<u> </u>		2001-02	2002-03	2003-04	2004-05	2005-06		
6430531	Container Yard Construction	Cargo Facilities Improvement Construction and development	\$31,387 \$3,000	\$20,272 \$2,115	\$4,115 \$885	\$5,000 \$0	\$2,000 \$0			FSJLD FPTF	Seaport
		Total	\$34,387	\$22,387	\$5,000	\$5,000	\$2,000	\$0	\$0		
6434621	Cargo Gate Complex - Phase II (Gateway Project) FM#4036631	Design/Construction	\$3,000 \$2,400	\$612 \$0	\$1,500 \$1,200	\$888 \$1,200				DDR (FDOT) FSJLD	Seaport
		Total	\$5,400	\$612	\$2,700	\$2,088	\$0	\$0	\$0		
6433001	Intermodal Container Transfer Facility	Purchase/Design	\$12,223 \$33,074	\$223 \$74	\$12,000 \$5,000	\$14,000	<b>\$</b> 14,000			FPTF SCF	Scaport
		Total	\$45,297	\$297	\$17,000	\$14,000	\$14,000	\$0	<b>\$</b> 0		
6431481	Access Route Improvements FM#2512871	Design/construction 5th and 6th Streets, 1st and 2nd Avenues Total	\$4,000 \$3,829 \$7,829	\$1,000 \$829 \$1,829	\$3,000 \$3,000 \$6,000	\$0	so	\$0	50	DS (FDOT) FSJLD	Seaport
6432131	Gantry Berths 1 through 5 Fender Replacement	Replacement	\$4,000	\$1,325	\$2,000	\$2,000		<b>\$</b> 0	<u>so</u>	FSJLD	Scaport
6432091	Cruise Terminal Improvements Passenger Terminals	Passenger Facilities Improvements Design & reconstruction Total	\$59,750 \$59,750	\$10,000 \$10,000	\$12,750 \$12,750	\$0 \$0	\$10,000 \$10,000	\$20,000 \$20,000	\$7,000 \$7,000	FSЛD	Seaport
6434661	Cruise Terminal Improvements Passenger Terminals 8 & 9	Design/Construction Canopy Total	\$2,429	\$2,429 \$2,429	\$0	so	\$0	\$0	\$1,000	SCF	Seaport
6439081	Port Access - U Turn	Design/Construction	\$6,041	\$0	\$600	\$5,441				FHPP	Scaport
	FM#4057131	Tota	\$6,041	\$0	\$600	\$5,441	\$0	\$0	<b>\$</b> 0	LF (Public Works)	
6432111	Marine Improvements North Side	Port Marine Improvements Purchase/construction	\$2,600	<b>\$</b> 0	\$2,600	\$0	\$0	<b>\$</b> 0	\$0	FSJLD	Scaport
6432071	Gantry Berth Electrical Conversion	Cargo Facilities Improvement Design/Construction	\$3,800	\$200	<b>\$2,</b> 400	\$1,200	<b>\$</b> 0	\$0	\$0	FSЛLD	Seaport

# Miaml-Dade Seaport Department Transportation Improvement Program 2002 (in thousands)

				,	Prop	osed	Tentativ	Three Year	Program	r	I
CIP Project Number	Project	Type of Work	Project Cost	Prior Years Cost						Funding Code	Responsible Agency
					2001-02	2002-03	2003-04	2004-05	2005-06		
6435171	Roofing Storage Sheds, Dodge & Lummus Islands	Design, construction	\$4,963	\$2,481	\$2,482	\$0	<b>\$</b> 0	\$0	\$0	FSЛ.D	Scaport
6434981	Seaport Fire & Security Building	Design & Construct	\$2,500	\$500	\$0	\$1,000	\$1,000	<b>\$</b> 0	<b>\$</b> 0	FSJLD	Scaport
6434891	Passenger Terminal 6 Improvements	Port Facility Improvement Design/construction Total	\$2,250 \$3,975 \$6,225	\$1,500 \$1,500 \$3,000	\$750 \$750 \$1,500	\$1,725				FP1F FSЛ_D	Seaport
	······································		30,223	\$3,000	\$1,500	\$1,725	<b>S</b> 0	\$0	<u>so</u>		<u> </u>
6435741	Cargo Equipment Maintenance Facility	Design, planning & construct	\$2,200	\$0	\$2,200	<b>SO</b>	\$0	\$0	<b>\$</b> 0	FSЛLD	Seaport
64310141	Railroad Improvements/ Marshalling Yard	Rail yard, bridge and spur facility upgrades	\$12,000					\$7,000	\$5,000	FSЛD	Seaport
		Total	\$12,000	\$0	\$0	<b>\$</b> 0	<b>S</b> 0	\$7,000	\$5,000	· · · · · · · · · · · · · · · · · · ·	l
6432151	Mooring Improvements	Complete mooring improvements Sheet piling & fenders	\$5,500	<b>\$</b> 0	\$2,000	\$3,500	<b>\$</b> 0	\$0	\$0	FSЛ.D	Scaport
649991	Seaport Utilities Upgrades	Water & Sewer System	\$5,000	<b>\$</b> 0	\$500	\$4,500	\$0	\$0	<b>\$</b> 0	FSILD	Scaport
6431411	Container Borth 6	New Cargo Facilities	\$10,500	<b>\$</b> 0	\$10,500	<b>S</b> 0	<b>\$</b> 0	<b>\$</b> 0	\$0	FSJLD	Seaport
6433531	Container Gantry Cranes #11,12,13 and 14 FM # 4084211	Purchase & install	\$4,250 \$23,750	\$62 \$63	\$4,188 \$9,687		\$14,000			PORT FSJLD	Scaport
		Total	\$28,000	\$125	\$13,875	\$0	\$14,000	\$0	\$0		
6434331	ADA Improvements	Planning, Design & construction throughout the Port	\$2,700	<b>\$</b> 0	\$400	<b>\$</b> 500	\$1,800	\$0	<b>\$</b> 0	FSЛD	Seaport
6436901	Port Traffic Circulation Enhancements	Rerouting of Traffic Pattern	<b>\$7,</b> 000	\$250	\$2,850	\$3,900	\$0	\$0	<b>\$</b> 0	FSЛ.D	Scaport
6430061	Construction Supervision	Engineering & Supervision	\$17,410	\$7,410	\$2,000	\$2,000	<b>\$</b> 2,000	\$2,000	\$2,0U0	SCF	Seaport
6438621	Parking Control System	Implementation of automated system Port-wide	<b>\$2</b> ,000	\$100	<b>\$</b> 1,900	\$0	\$0	\$0	<b>\$</b> 0	FSЛD	Seaport

### Miami-Dade Seaport Department Transportation Improvement Program 2002 (in thousands)

		, , ,			Prop	osed	Tentative	Three Year	Program		T
CIP Project Number	Project	Type of Work	Project Cost	Prior Years Cost		2002-03	2003-04	2004-05	2005-06	Funding Code	Responsible Agency
6432861	Parking Garage (°T 8&9	Design & construct new facility	\$6,618 \$6,118	\$6,618 \$6,118	2001-02					PORT FSJLD	Seaport
		Total	\$12,736	\$12,736	\$0	\$0	<b>\$</b> 0	\$0	\$0		
6439061	Berth 7	New Cargo Facilities	\$10,500	<b>\$</b> 0	<b>\$</b> 0	<b>S</b> 0	\$10,500	\$0	<b>\$</b> 0	FSЛLD	Seaport
6435471	Security	Port-Wide Security Enhancements	\$7,967	\$1,767	\$6,200	50	\$0	\$0	<b>\$</b> 0	FSJLD	Seaport
6438491	Enhance Container Gantry Cranes 1, 2 & 3	Design and Construct enhancements to raise low profile gantry cranes	\$3,000	\$3,000	\$0	\$0	\$0	\$0	<b>\$</b> 0	FSJLD	Scaport
6434651	Parking Garage Terminals 1, 2 & 10	New Parking Facility	\$12,000	\$0	\$0	\$0	\$0	\$0	\$12,000	FSJLD	Seaport
6436591	New Storage Shed	New Shed F and Rehabilitation of Shed D	\$6,750	\$0	\$3,375	\$3,375	<b>\$</b> 0	\$0	<b>\$</b> 0	FSJLD	Seaport
6438461	Refrigerated cargo yards Dodge/Lummus Islands	Construct electrical refrigerated cargo yards to meet demand	\$1,000	\$0	\$1,000	\$0	\$0	\$0	<b>S</b> 0	FSЛ.D	Seaport
6430091	Dredging Phase II FN#2544521	South Channel & Turning Basin Dredging	\$39,335 \$10,000 \$7,880 \$21,555	\$2,120 \$4,713	\$31,162 \$7,880 \$3,167 \$7,518					АСОЕ FPTF PORT FSЛ.D	Seaport
		Total	\$78,770	\$29,043	\$49,727	\$0	<u>\$0</u>	\$0	<u>\$0</u>		Constant.
6432041	Dredging - Electric Utility Relocation	Electric utilities relocation	\$3,800 \$6,200		\$3,800 \$6,200					LF ACOE	Seaport
		Tota	\$10,000	<b>S</b> 0	\$10,000	\$0	\$0	\$0	<b>\$</b> 0		
6437331	Passenger Terminal 10	Facility Improvements	\$4,243 \$1,523							FSЛ.D FPTF	Seaport
		Tota	\$5.766	\$5,766	\$0	\$0	<b>\$</b> 0	<u>\$0</u>	<u>\$0</u>		
		TOTAL all year	. I	\$103,932	C14.1	\$50,229	<b>\$44,8</b> 00	\$29,000	\$26,000		<u> </u>



.

1

۰.

4

•



Part Two: 5-year project listing Multimodal transit development

# THIS PAGE INTENTIONALLY LEFT BLANK

## TRANSPORTATION IMPROVEMENT PROGRAM FISCAL YEAR 2000 MULTIMODAL TRANSIT IMPROVEMENTS

Miami-Dade County's five year program of service improvements for the urban public transportation system is described in the pages that follow. This program encompasses the best estimates of the local transit capital needs, with the greatest detail focused on the first two years.

In the absence of a dedicated source of revenue, Miami-Dade County continues to use State Toll Revenue Credits, in addition to Capital Improvement Local Option Gas Tax funds, as match for federal formula and discretionary projects. The County also receives State Transit Block Grant funds, which are used exclusively for ongoing transit operations.

#### SPECIFIC ASPECTS OF THE PROGRAM

**PROGRAM OF INTERRELATED PROJECTS:** The FY 2002 Transportation Improvement Program includes funding over the next five years for the following projects:

<u>PALMETTO EXTENSION:</u> Construction of the 1.1 mile Palmetto Metrorail Extension project is underway. This project is funded by the Federal Highway Administration (FHWA) using flexible funding and discretionary funding from the Federal Transit Administration (FTA), with matching funds from the State and the Local Option Gas Tax. The Palmetto Extension is scheduled to open for revenue service in Spring 2002.

**SOUTH MIAMI-DADE BUSWAY EXTENSION:** After two years of unprecedented ridership gains on the South Miami-Dade Busway, the Busway II extension will be constructed by MDT with Federal discretionary and State funds. Busway II, which is slated for completion in late 2003, will stretch over 11 miles south bound from the existing 8.2 mile Busway, terminating in Florida City.

URBAN CORRIDOR DEVELOPMENT: Urban Cooridor funds provided by the State will be used for the continuation of the sucessful South Miami-Dade Busway routes and the Bird Road Max.

#### **ROUTINE REPLACEMENT AND ENHANCEMENT:**

<u>ADA:</u> Projects which promote compliance with the Americans with Disabilities Act (ADA) requirements are continued in FY 02. Funds are programmed in the five year plan to assess and modify all bus stops and to provide amenities for disabled passengers such as voice annunciators on Metrobus and Metrorail and signage upgrades.

**BUSES**: In FY 01 MDT received ninety six (96) 40' low floor buses and fourty (40) 30' buses as part of MDT's bus replacement plan. For FY 02 with the use of discretionary funding and financing, MDT will order fifty (50) 40' low floor buses and eighteen (18) 30' buses.

**SAFETY:** Funding is programmed to purchase security equipment, upgrade and complete CCTV installations on the bus fleet and replace fire detection and reporting systems.

**FACILITIES:** Funding is programmed for the renovation of bus facilities to inculde replacement of bus washers, root replacement, environmental projects at the garages and the improvement of safety conditions.

**PASSENGER FACILITIES:** Congressional appropriations in the amount of \$2.7 million are being requested in FY 02 for the Northeast Passenger Amenities Center, a planned major transfer "hub" in Northeast Miami-Dade County for arterial, trunk-line transit service and local circulators, and for the Flagler Marketplace, a downtown bus transfer center. FDOT Toll Road Revenue Credits are programmed as a soft match. Park and ride lots, which include acquisition and construction of new facilities as well as modifications to existing sites, are programmed with State and local funds. Funding is also proposed for the installation of protective canopies at Metrorail station bus stops and over outdoor escalators.

#### **ONGOING PROJECTS:**

<u>JOB ACCESS AND REVERSE COMMUTE/WAGES PROGRAMS</u>: MDT received Federal and State funds in FY 00 for the provision of public transit services under the Job Access and Reverse Commute/Work and Gain Economic Self-Sufficiencey (WAGES) programs. MDT continues to receive funds to further provide transit services to inner city residents needing transportation to employment centers in areas of Miami-Dade County not currently served or underserved by MDT.

Existing and proposed service includes: Card Sound Express, Dade-Monore Express, Airport Circulator, Seaport Shuttle, HialeahGardens/Medley Local, Night Owl, Airport West and Airport Blue Lagoon.

**NORTH CORRIDOR EARLINGTON HEIGHTS-MIC CONNECTOR:** Planning and Environmental Study for Earlington Heights Station to MIA Connection continues. The Joint Participation Agreement (JPA) between FDOT and MDT has been approved and the work order to the consultant for performance of the Draft Environmental Impact Statement (DEIS) for the prjoect is currently being processed within MDT. Notice to proceed is expected to be issued in mid-January 2001.

**METRORAIL PALMETTO EXTENSION:** Construction of guideway extension to the Palmetto and the Metrorail Palmetto Station. Project Contractor has started the work for the water mains in the station parking area. Work on the ancillary building, finishes, plumbing and electrical items continuing. Overall project is 70% complete. Transitway completion date is scheduled for 09/30/01 and overall project completion date is scheduled for 09/10/02.

Other capital projects programmed during the five year time period using federal formula funds and Toll Road Revenue credits include farebox and faregate rehabilitation and replacements, fare media dispensing equipment, bill changers, and other misclellaneous equipment. ADA related projects include renovating rail and mover stations, construct passenger landing pads and voice annunciators for buses. Upgrade of the existing Central Control facility using fiber optics technology, purchase and replacement of radios and maintenance of AVL/AVM Radio System, replacement of bus washers and vacuums at all bus garages, bus and rail car preventive maintenance activities, refurbishment of Metrorail and Metromover maintenance facilities.

# TRANSPORTATION IMPROVEMENT PROGRAM FISCAL YEAR 2000 MULTIMODAL TRANSIT IMPROVEMENTS

.

### **UNFUNDED PROJECTS:**

.

Unfunded projects include construction of the North and East-West Corridors and Miami Intermodal Center and construction of an MDT Transit Center.

### MIAMI-DADE COUNTY METROPOLITAN PLANNING ORGANIZATION

#### TRANSPORTATION IMPROVEMENT PROGRAM

#### **MULTIMODAL TRANSIT IMPROVEMENTS**

FY 2002 - 2006

TRANSIT	PROP	PROPOSED		E THREE YEAR	PRÒGRÀM		
DEVELOPMENT PROJECTS	2001-2002	2002-2003	2003-2004	2004-2005	2005-2006	FUNDING SOURCE	
Transit Service Demonstration [South Miami-Dade pre-extension service	530	0	0	0	0	TOTAL	
[South Muuni-Dade pre-extension service to Homestead and Florida City; Doral Connection; Busway MAX/Local]	530 FM#6810397 FM#4096391	0	0	0	Ð	FDOT (DDR)	
	FM#4074431 190 FM#2535521	0	0	0	0	Locat	
Transit Enhancements [Retrofit articulated buses with bike racks]	168	0	0	0	0	TOTAL	
	168 FM#4105741	6	0	0	0	FDOT (SE)	
TOTAL TRANSIT DEVELOPMENT PROJECTS	29,298	4,429	0	0	0		

\*Special Appropriation requested from Congress. Requests, if granted, are awarded toward the end of the fiscal year.

ľ

MIAMI-DADE COUNTY METROPOLITAN PLANNING ORGANIZATION

TRANSPORTATION IMPROVEMENT PROGRAM

MULTIMODAL TRANSIT IMPROVEMENTS

٠

FY 2002 - 2006

TRANSIT	PROPO	DSED	TENTATIV	E THREE YEAR	PROGRAM	
DEVELOPMENT PROJECTS	2001-2002	2002-2003	2003-2004	2004-2005	2005-2006	FUNDING SOURCE
Palmetto Extension [Extend Metrorail 1.5 miles to Palmetto	0	4,429	. 0	0	0	TOTAL
Expressway along rail right-of-way and	0	0	0	0	0	FTA Section 5309 New Starts*
construct station, parking and access roads.]	0	0	0	0	0	FTA Section 5309 New Starts (Mover)
	0	4,429 0	0 0	0 0	0 0	FTA Section 5307 Formula Funds FHWA (CMAQ)
	0	0	0	0	0	Local Option Gas Tax
	0	0	0	0	0	FDOT (DS)
	0	0	0	0	0	Road Impact Fee
	0	1,107	0	0	0	FL Toll Revenue Credits In-kind Match
South Miami-Dade Busway Extension [Construction of South Miami-Dade Busway Extension to Florida City and	27,868	0	0	0	0	TOTAL
park and ride facilities at S.W. 200th, S.W. 244th, and S.W. 264th Streets.]	11,868 FDOT#4055481	0	0	0	Ø	FDOT (CMAQ)
	5,000	0	O.	0	0	FTA Section 5309 New Starts*
	! 1,000 FM#2534991	0	0	0	0	FTA Section 5309 New Starts (EW/NC)
	0	0	0	0	0	County Grant Match
	4,217	0	0	Ð	0	FI Toll Revenue Credit In-Kind Match
Urban Corrídor Development [Flagler MAX service from west Miami-Dade	900	0	0	0	0	TOTAL
to Miami Beach.)	250	0	0	0	0	FDOT (DDR)
Busway Service from Dadeland South to Cutler Ridge.]	FM#4096371 200	0	0	6	0	FDOT (DS)
	FM#4096371 450	0	0	0	0	FDOT (DS)
	FM#253499					

\*Special Appropriation requested from Congress. Requests, if granted, are awarded toward the end of the fiscal year.

.

(-)

Ć.

Э.

### MIAMI-DADE COUNTY METROPOLITAN PLANNING ORGANIZATION TRANSPORTATION IMPROVEMENT PROGRAM MULTIMODAL TRANSIT IMPROVEMENTS FY 2002 - 2006

TR 4 NOT	PROP	PROPOSED		E THREE YEAR		
TRANSIT DEVELOPMENT PROJECTS	2001-2002	2002-2003	2003-2004	2004-2005	2005-2006	FUNDING SOURCE
TOTALS						
FTA Section 5307 Formula Funds	0	4,429	0	0	0	
FTA Section 5309 New Starts Funds*	5,000	0	0	0	0	
FTA Section 5309 New Starts Funds (From EW/NC)	0	0	0	0	0	
FTA Section 5309 New Starts Funds (From Mover)	0	0	0	0	0	
FHWA	1 0	0	0	0	0	
FDOT	24,266	0	0	0	0	
County Grant Match	0	0	0	0	0	
Local Option Gas Tax	0	0	0	0	0	
Road Impact Fee	0	•	0	Û	0	
TOTAL TRANSIT DEVELOPMENT PROJECTS	29,266	4,429	0	0	0	I
FI Toll Revenue Credits	4,217	1,107	0	0	0	

.

\*Special Appropriation requested from Congress. Requests, if granted, are awarded toward the end of the fiscal year.

### MIAMI-DADE COUNTY METROPOLITAN PLANNING ORGANIZATION TRANSPORTATION IMPROVEMENT PROGRAM MULTIMODAL TRANSIT IMPROVEMENTS FY 2002 - 2006

TRANSIT	PROPO	PROPOSED			PRÖGRAM		
INTERMODAL PROJECTS	2001-2002	2002-2003	2003-2004	2004-2005	2005-2006	FUNDING SOURCE	
Park & Ride Lots	470	. 0	0	0	0	TOTAL	
[Acquisition, construction & modification of park & ride facilites located along the	0	0	0	0	Ð	FTA Section 5307 Formula Funds	
South Miami-Dade Busway at S. W. 152nd Street. S. W. 168th Street and at	235 *** FM# 2533111	0	9	0	0	FDOT (DS)	
Bird Road and S. W. 89th Avenue.]	РМИ 253711 FM#4082991 235 0	0	0	0	<b>0</b> 0	Local Option Gas Tax County Grant Match	

\*Special Appropriation requested from Congress. Requests, if granted, are awarded toward the end of the fiscal year.

\*\*See South Miami-Dade Busway for additional Park and Ride funds.

#### MIAMI-DADE COUNTY METROPOLITAN PLANNING ORGANIZATION

#### TRANSPORTATION IMPROVEMENT PROGRAM

MULTIMODAL TRANSIT IMPROVEMENTS

#### FY 2002 - 2006

TRANSIT	PROPO	DSED	TENTATIV	E THREE YEAR		
INTERMODAL PROJECTS	2001-2002	2002-2003	2003-2004	2004-2005	2005-2006	FUNDING SOURCE
TOTALS						
FTA Section 5307 Formula Funds	0	0	0	0	0	
FTA Section 5309 New Starts Funds*	0	0	0	0	0	
FDOT	235	0	0	0	0	
Local	0	0	0	0	0	
Local Option Gas Tax	235	0	0	0	0	
County Grant Match	0	0	0	0	0	
FDOT Toll Revenue Credits/In-Kind Match	0	0	0	0	0	
TOTAL INTERMODAL PROJECTS	470	0	0	0	0	

\*Special Appropriation requested from Congress. Requests, if granted, are awarded toward the end of the fiscal year.

1

## MIAMI-DADE COUNTY METROPOLITAN PLANNING ORGANIZATION TRANSPORTATION IMPROVEMENT PROGRAM MULTIMODAL TRANSIT IMPROVEMENTS

#### FY 2002 - 2006

TRANSIT	PROPO	DSED	TENTATIV	E THREE YEAR	PROGRAM	
SFRVICE Providence	2001-2002	2002-2003	2003-2004	2004-2005	2005-2006	FUNDING SOURCE
Common of Preventive Maintenance	11,090	11,000	11,528	10,972	11,000	TOTAL
	0,000 II	11,000 0	11,528 0	10,972 0	11,000 0	FTA Section 5307 Formula Funds Local Option Gas Tax
1	2,750	688	2,882	2,743	2,750	FI Toll Revenue Credit In-Kind Match
Capital Project Planning and Monitoring [Plan and oversee capital projects and	980	983	980	980 -	980	TOTAL
programs; provide \$100,000 annually to MPO for planning activities.]	980 0	983 0	980 0	980 0	980 0	FTA Section 5307 Formula Funds Local Option Gas Tax
	245	246	245	245	245	FI Tolt Revenue Credit In-Kind Match
Contingency [Funding for hudget overruns,	300	300	500	500	500	TOTAL
unfunded priority projects, and funding for operating deficits in future years]	300 0	300 0	500 0	500 0	506 0	FTA Section 5307 Formula Funds Local Option Gas Tax
	75	75	125	Ð	125	FI Toll Revenue Credit In-Kind Match
Project Administration (Funds to cover administrative expenses	576	576	576	373	576	TOTAL
associated with cupital plan]	576 0	576 0	576 0	373 0	576 0	FTA Section 5307 Formula Funds Local Option Gas Tax
	144	144	144	93	144	FL Toll Revenue Credit In-Kind Match

#### MIAMI-DADE COUNTY METROPOLITAN PLANNING ORGANIZATION TRANSPORTATION IMPROVEMENT PROGRAM MULTIMODAL TRANSIT IMPROVEMENTS FY 2002 - 2008

TRANSIT	PROPO	SED	TENTATIV	E THREE YEAR	PROGRAM	
SERVICE PROJECTS	2001-2002	2002-2003	2003-2004	2004-2005	2005-2006	FUNDING SOURCE
ADA Related [Renovate rail and mover stations,	2,181	2,223	. 0	0	6	TOTAL
construct bus passenger landing pads, voice annunicators for buses; other	2,181	2,223	0	0	0	FTA Section 5307 Formula Funds Local Option Gas Tax
improvements as necessary per ADA. ADA funding at 90%.]	0	0	0	0	0	County Grant Match FDOT
ADA januar al 30 k.j	0	Ő	Ű.	0	Ő	Special Obligation Bond
	242	247	0	0	0	FL Toll Revenue Credit In-Kind Match
Buses [Purchase of new and replacement 40' and <30' buses.]	22,151	8,796	22,124	9,987	4,500	TOTAL
[Purchase of over the road coaches]	3,151 18,000	5,046 3,750	18,374 3,750	6,237 3,750	750 3,750	FTA Section 5307 Formula Funds FTA Section 5309 Bus Funds*
	0	6	0	0	0	Local Option Gas Tax FDOT (CIGP)
	6,651	2,199	5,531	2,497	1,125	FL Toll Revenue Credits In-Kind Match
Fare Collection [Farebox and faregate re-	962	0		0	0	TOTAL
hab & replacements, fare media	962 0	0	0	0	0	FTA Section 5307 Formula Funds FTA Section 5309 New Starts*
dispensing equipment, hill changers, misc. other equipment]	Ő	i o	Ő	0	Ő	Local Option Gas Tax
	0	. 0	0	0	0	County Grant Match FDOT
	241	0	0	0	0	FI Toll Revenue Credit In-Kind Match
Bus Related	488	. 0	0	0	0	TOTAL
[Fleet Refueling System: Corrosion protection for articulated buses]	488 0	0	0	0	0 0	FTA Section 5307 Formula Funds Local Option Gas Tax
	122	0	0	0	0	FI Toll Revenue Credit In-Kind Match

\*Special Appropriation requested from Congress. Requests, if granted, are awarded toward the end of the fiscal year.

## MIAMI-DADE COUNTY METROPOLITAN PLANNING ORGANIZATION TRANSPORTATION IMPROVEMENT PROGRAM MULTIMODAL TRANSIT IMPROVEMENTS

### FY 2002 - 2006

TRANSIT	PROPO	DSED	TENTATIV	E THREE YEAR	PROGRAM		
SERVICE PROJECTS	2001-2002	2002-2003	2003-2004	2004-2005	2005-2006	FUNDING SOURCE	
Central Control Overhaut [Purchase and install a new central	0	0	500	1,165	o	TOTAL	
control system for rail/mover.]	0	0	500	1,165	0	FTA Section 5309 Fixed Guideway	
	0	0	0	0	0	FDOT	
	0	0	0	0	0	Local Option Gas Tax	
	0	0	0	0	0	Safe Harbor Lease	
	0	0	0	0	0	Spec. Obl. Rev. Bond Int.	
	0	0	0	0	0	Sales Tax Rev Bond Int.	
	0	0	0	0	0	County Grant Match	
	0	0	125	291	0	FI Toll Revenue Credit In-Kind Match	
Environmental [Assess bus and rail facilities for	0	0	0	Q	0	TOTAL.	
compliance with environmental standards		6	a			FTA Section 5307 Formula Funds	
•		Ő	ů	ů	ů	FDOT	
and remedy as indicated pursuant to		0	, v	ő	ň	State DER	
agreements with DERM.]		0	о О	ň	ň	Local Option Gas Tax	
		i o	, v	ő	ň	Transfer from DERM	
	0	e e	6	ő	0	Environmental Trust Fund	
	0	0	0	0	0	FL Toll Revenue Credii In-Kind Match	
Facilities	8,365	6,875	2,668	4,580	5,330	TOTAL	
[Renovate bus and rail facilities; replace bus washers at bus facilities; facility roof replacement;	6,164	6,875	268	4,580	5,330	FTA Section 5307 Formula Funds	
pus jacuities; jacuity rooj replacement; replace oil/water separators; improve safety conditions at	0,104	,,,,,,,,,,,,,,,,,,,,,,,,,,,,,,,,,,,,,,	2.00 A	A	0	FTA Section 5309 New Starts*	
replace ourwaler separators; improve salety conditions at hus garages.]	2,291		2,406	ő	ů	FTA Section 5309 Fixed Guideway	
nux gurages. j	0	Ő	0	Õ	0	Local Option Gas Tax	
	2,091	1,719	667	1,145	1,333	FL Toll Revenue Credit In-Kind Match	
AVL/AVM Radio System	326	250	250	250	300	TOTAL	
[Purchase of replacement radios and maintain system.]	326	250	250	250	300	FTA Section 5307 Formula Funds	
	82	63	63	63	75	FL Toll Revenue Credit In-Kind Match	

\*Special Appropriation requested from Congress. Requests, if granted, are awarded toward the end of the fiscal year.

### MIAMI-DADE COUNTY METROPOLITAN PLANNING ORGANIZATION

TRANSPORTATION IMPROVEMENT PROGRAM

MULTIMODAL TRANSIT IMPROVEMENTS

FY 2002 - 2006

	PROPO	SED	TENTATIV	E THREE YEAR I	PROGRAM	
TRANSIT SERVICE PROJECTS	2001-2002	2002-2003	2003-2004	2004-2005	2005-2006	FUNDING SOURCE
Information Technology	4,045	2,746	1,660	1,298	2,108	TOTAL
[Computer /communication replacement equipment, software upgrades,	4,845	2,746	1,660	1,298	2,108	FTA Section 5307 Formula Funds
	0	. 0	0	0	0	Fed Technology Grant (FTS)
network cabling]	e e	0	0	0	0	County Grant Match
	ů	0	0	6	0	Local Option Gas Tax
	0	0	0	0	0	FDOT
	1,011	687	415	325	527	FI, Toll Revenue Credit In-Kind Match
Passenger Amenities	1,400	3,149	3,410	3,105	4,384	TOTAL
[Installation of protective canopies at Metrorail Station bus stops and over outdoor Metromover escalators;	1,400	3,149	3,410	3,105	4,384	FTA Section 5307 Formula Funds
installation of bicycle racks on buses; ongoing signage	0	0	0	0	0]	FTA Section 5309 New Starts*
replacement at hus stops and rail and mover stations.]	i i	0	0	0	0	County Grant Match
replacement in this stops and thit and mover stansmis.	i i	0	0	0	. •	Local Option Gas Tax
	0	0	0	0	0	FDOT
	350	787	853	776	1,096	FI Toll Revenue Credit In-Kind Match
Passenger Activity Centers	FM#410505 2,700	0	0	0	0	TOTAL
[Right-of-Way acquisition and construction of Passenger Activity Centers in Northeast Miami-Dade County	· 0	0	0	0	0	FTA Section 5307 Formula Funds
and at the Flagler Marketplace.]	FM#410506			_		FTA Section 5309 New Starts*
	2,700				Ň	County Grant Match
			1 Å	l õ	, ől	Local Option Gas Tax
	0	0	0	ļ	Ő	FDOT (CIGP)
	675	0	0	•	0	FI Toll Revenue Credit In-Kind Match

\*Special Appropriation requested from Congress. Requests, if granted, are awarded toward the end of the fiscal year.

### MIAMI-DADE COUNTY METROPOLITAN PLANNING ORGANIZATION

TRANSPORTATION IMPROVEMENT PROGRAM

MULTIMODAL TRANSIT IMPROVEMENTS

.

FY 2002 - 2006

	PROPO	DSED	TENTATIV	'E THREE YEAR	PROGRAM	
TRANSIT SERVICE		[				FUNDING
PROJECTS	2001-2002	2002-2003	2003-2004	2004-2005	2005-2006	SOURCE
<b>Rail/Mover Vehicle Rehab</b> [Rail vehicle mid-life modernization; Rail	0	0	1,972	2,975	4,246	TOTAL
F&G Inspections; Metromover vehicle Phase 1 overhaul.]	0	0	1,972	2,975	4,246	FTA Section 5309 Fixed Guideway
	0	0	0	0	0	Local Option Gas Tax
	0	0	0	0	0	County Grant Match
	0	0	0	0	0	FDOT
	0	0	493	744	1,062	FI Toll Revenue Credit In-Kind Match
Rail/Mover Rehab (Non-Vehicle) [Rail/Mover Station and Maintenance facility	4,717	10,983	5,225	15,175	17,612	TOTAL
painting and refurbishing; replacement of roofs at	3,967	9,347	4,475	5,001	4,980	FTA Section 5309 Fixed Guideway*
Metrorail stations; replacement of UPS batteries	0	886	0	9,424	11,882	FTA Section 5307 Formula Funds
at Rail/Mover stations; purchase emergency	0	0	0	0	0	Local Option Gas Tax
backup system; guideway bridge inspection.]	0	0	0	0	0	County Grant Match
	750	750	750	750	750	FHWA
	Ð	0	0	0	0	Transfer from DERM
	1,179	2,746	1,306	3,794	4,403	FI Toll Revenue Credit In-Kind Match

\*Special Appropriation requested from Congress. Requests, if granted, are awarded toward the end of the fiscal year.

### MIAMI-DADE COUNTY METROPOLITAN PLANNING ORGANIZATION TRANSPORTATION IMPROVEMENT PROGRAM MULTIMODAL TRANSIT IMPROVEMENTS FY 2002 - 2006

TRANSIT	PROPO	SED	TENTATIV	E THREE YEAR I	PROGRÂM		
IKANSII SERVICE PROJECTS	2001-2002	2002-2003	2003-2004	2004-2005	2005-2006	FUNDING SOURCE	
Security and Safety Equipment	2,018	371	290	764	1,525	TOTAL	
[Replace fire detection and reporting systems: purchase security equipment;	2,018	371	290	764	1,525	FTA Section 5307 Formula Funds	
upgrade and complete CCTV installations on	0	0	0	0	0	FTA Section 5309 New Starts*	
bus fleet.]	0	0	0	0	0	County Grant Match Local Option Gas Tax	
	0	U 0	0	0	ő	FDOT	
	505	93	73	191	381	FI Toll Revenue Credit In-Kind Match	
Service/Support Vehicles	1,141	500	812	812	<del>9</del> 0	TOTAL	
[Six year replacement plan & service vehicle expansion.]	1,141 0	500 0	812 0	812 0	90 0	FTA Section 5307 Formula Funds Local Option Gas Tax	
	285	125	203	203	23	FL Toll Revenue Credit	
Bus Tools	1,051	1,301	1,912	1,226	£, <b>0</b> 01	TOTAL	
[Acquisition of tools and equipment for repair and maintenance of buses	1,051	1,301	1,912	1,226	1,001	FTA Section 5307 Formula Funds	
and facilities.]	0	0	0	0	0	County Grant Match	
	0	0	0	0 0	0	Local Option Gas Tax FDOT	
	263	325	478	307	250	FL Toll Revenue Credit In-Kind Match	
Rail Tools	2,459	787	787	993	908	TOTAL	
[Purchase of tools and equipment for Metrorail and Metromover vehicles	2,459	787	787	993	908	FTA Section 5309 Fixed Guideway	
and facilities.	0	0	0	0	0	County Grant Match	
<i>,</i> .	0	0	0	0	0	Local Option Gas Tax FDOT	
	615	197	197	248	227	FL Toll Revenue Credit In-Kind Match	

\*Special Appropriation requested from Congress. Requests, if granted, are awarded toward the end of the fiscal year.

.

### MIAMI-DADE COUNTY METROPOLITAN PLANNING ORGANIZATION TRANSPORTATION IMPROVEMENT PROGRAM MULTIMODAL TRANSIT IMPROVEMENTS

FY 2002 - 2006

TRANSIT	PROPO	DSED	TENTATIVE THREE YEAR PROGRAM		
SERVICE PROJECTS	2001-2002	2002-2003	2003-2004	2004-2005	2005-2006
GRAND TOTAL ALL PROJECTS	96,960	55,595	55,595	55,595	55,595
FTA Section 5307 Formula Funding	37,147	40,961	40,961	40,961	40,961
FTA Section 5309 New Starts Funding *	7,700	0	0	0	0
FTA Section 5309 Bus Funding *	18,000	3,750	3,750	3,750	3,750
FTA Section 5309 Fixed Guideway Funding *	8,627	10,134	10,134	10,134	10,134
FTA Section 5309 New Starts Funding (From EW/NC)	. 0	0	0	0	0
FTA Section 5309 New Starts Funding (From Mover)	0	0	0	0	0
FDOT	25,251	750	750	750	750
State DER	0	0	0	0	0
Federal Transportation Grant	0	0	0	0	0
FHWA	0	0	0	0	0
County Grant Match	104	0	0	0	0
Road Impact Fee	[ 0	0	0	0	0
Special Obt. Rev. Bond Int.	0	e	0	0	0
Sales Tax Revenue Bond Interest	0	0	0	0	0
Safe Harbor Lease	0	0	0	0	0
Environmental Trust Fund	0	0	0	0	0
Local	0	0	0	0	0
Local Option Gasoline Tax	235	0	0	0	0
Transfer from DERM	0	0	0	0	C
FL Toll Revenue Credit	22,083	11,528	13,899	13,774	13,899

\*Special Appropriation requested from Congress. Requests, if granted, are awarded at the end of the fiscal year.

1

Miami-DAUE COUNTY METROPOLITAN . LANILLE OILONNIZA JN TRANSPORTATION IMPROVEMENT PROGRAM					
т	RANSIT				
	ING PROJECTS OR FUNDING)				
TRANSIT PROJECTS	PRIOR FUNDING	FUNDING SOURCE			
East-West Corridor & Multi-Modal Facility	82,741	TOTAL			
[East-West project has been suspended. Requesting Congressional approval to redirect funds to alternate project.] FDOT # 2499371, 2499171, 2544161	10,922 22,021 36,767 12,596 435	Federal Discretionary Funds FHWA (CM) FDOT (DS/DR/DCM) Local - MIA Local - SP			
North Corridor Transitway** [Reevaluate current Alternatives Analysis for Bus Rapid Transit technology.]	14,082 312 12,288 238 536 591 FDOT # 2536271 117 1,369	TOTAL . Fed. Formula Funds Federal Discretionary Funds FHWA Local Option Gas Tax FDOT DOP Bond Interest Florida Toll Revenue Credits			
Kendall Corridor [Major Investment Study]	1,250 1,250 FDOT# 2501951	TOTAL FDOT			

\*\*See Also Unfunded Projects

MIAMI-DADE COUNTY METROPOLITAN PLANNING ORGANIZATION TRANSPORTATION IMPROVEMENT PROGRAM TRANSIT ONGOING PROJECTS (PRIOR FUNDING)					
TRANSIT PROJECTS	PRIOR FUNDING	FUNDING SOURCE			
Job Access and Reverse Commute/WAGES [Existing and proposed service includes Card Sound Express, Dade-Monroe Express, Airport Circulator, Seaport Shuttle, Hialeah Gardens/Medley Circulator, Night Owl, Airport West and Airport Blue Lagoon]	2,825 1,100 1,725 FDOT#4085101	TOTAL FTA FDOT			
North Corridor Earlington Heights/MIC Connector** [Planning and Environmental Study for Earlington Heights Station to MIA Connection]	750 0 750 FDOT #4089461	TOTAL Federal Discretionary Funds FDOT			
Miami Beach Intermodal Center [Construction of Intermodal Transportation Center]	4,750 3,000 1,000 750 250	TOTAL Federal Discretionary Funds Federal Discretionary Funds Local (land in-kind) Florida Toll Revenue Credits (proposed)			

\*\*See Also Unfunded Projects

2

14.14 14-

Min DAUE COUNTY METROFULTAR ANULT 3 0 NIZ ON TRANSPORTATION IMPROVEMENT PROGRAM TRANSIT ONGOING PROJECTS (PRIOR FUNDING)							
TRANSIT PROJECTS	PRIOR FUNDING	FUNDING SOURCE					
Buses Purchase of replacement and expansion buses for MDT *	36,662 30,000 3,600	TOTAL Leverage Lease Federal Discretionary Funds					
Buses {Purchase of electric buses and service development funds for Miami Beach Electrowave Shuttle project.]	2,327 735 992 300 300 FDOT #2535151 432	TOTAL Federal Discretionary Funds Federal Discretionary Funds (FY 99) Local Match (Miami Beach) FDOT (CM) Florida Toll Revenue Credits (In-Kind Match)					
Metrorail Palmetto Extension Construction of 1.1 miles of guideway and the Metrorail Palmetto Station	83,528 3,600 19,847 23,173 2,228 3,100 31,580	TOTAL DPW FHWA FTA Discretionary FTA Formula LOGT FDOT					

## MIAMI-DADE COUNTY METROPOLITAN PLANNING ORGANIZATION TRANSPORTATION IMPROVEMENT PROGRAM

#### TRANSIT

ONGOING PROJECTS (PRIOR FUNDING)

South Dade Busway Extension	57,612	TOTAL
Extension of Busway to Florida City	2,667 7,400 24,735 22,810 FDOT #4055481	FHWA FTA Discretionary reobligation EW/NC CMAQ FDOT
Passenger Amenities (Construction of pedestrian overpass at the Douglas Road Metrorail Station;Northeast Terminal and Flagler Marketplace Station)	8,617 6,111 2,506 FDOT# 4105051 FDOT# 4105061 382	TOTAL Fed. Formula Funds FDOT (CIGP) Florida Toll Revenue Credits
TOTALS	295,144	······································

PAGE 286

4



Part Two: 5-year project listing Tri-county commuter rail system

## TRANSPORTATION IMPROVEMENT PROGRAM Fiscal Years 2002-2006

## **TRI-COUNTY COMMUTER RAIL AUTHORITY**

The Tri-County Commuter Rail Authority (Tri-Rail) is responsible for the operation of commuter rail service along the 71.7-mile South Florida Rail Corridor. The rail corridor extends northward from the Miami Airport Station in Miami-Dade County through Broward County to the northern terminus at the Mangonia Park Station in Palm Beach County.

This rail corridor is currently operating at capacity, with not only Tri-Rail commuter traffic, but also daily CSXT freight trains and Amtrak passenger trains. To address this problem, Tri-Rail has undertaken an aggressive program of projects to improve the corridor system as a whole. Tri-Rail's program of projects totaled \$422.844 million of which \$245.682 million is allocated to the Double Track Corridor Improvement Program, \$95.804 million for Operational Support Projects and \$81.358 million for Operating Assistance.

Tri-Rail receives Federal Transit Administration (FTA) Section 5307 Formula Funds and Section 5309(m)(1)(A) Fixed Guideway Modernization funds apportioned through the three (3) Urbanized Areas of Miami-Dade, Broward and Palm Beach Counties. It is the request of the Florida Department of Transportation (FDOT) Central Office, in Tallahassee that these funds will officially appear in the District IV Work Program, where the South Florida Rail Corridor Office is located.

### **DOUBLE TRACK CORRIDOR IMPROVEMENT PROGRAM**

The Program, known as the *Double Track Corridor Improvement Program*, entails the laying of a second mainline track along the current 71.7 miles of rail right-of-way, upgrading the grade crossing and signal systems and modifying stations to accommodate the double track. The Segment 5 Project, which is approximately 44.31-miles long, is the portion of the Double Track Corridor Improvement Program covered by the Full Funding Grant Agreement (FFGA). Construction of the Segment 5 Project is scheduled to begin later this year with completion anticipated for March 31, 2005.

## **OPERATIONAL SUPPORT PROJECT**

.

Tri-Rail's program of projects includes \$95.804 million for Operational Support Projects. Operational Support Projects consist of on going rolling stock overhaul projects; improvements to the maintenance facilities; Tri-Rail's short and long range planning efforts and the repayment of the Double Track Corridor Improvement Program Segment 5 Project Ioan and/or bond issuance.

### **OPERATING ASSISTANCE**

Tri-Rail's program of projects includes \$81.358 million for Operating Assistance. Tri-Rail formalized individual Interlocal Agreement with Miami-Dade, Broward and Palm Beach Counties to collectively fund the fifty (50%) percent of the Net Operating Costs, as defined in Florida Statues Section 341.303(4)(e). The Florida Department of Transportation shall match the Counties contribution up to 50%.

#### TRI-COUNTY COMMUTER RAIL AUTHORITY PROGRAM OF PROJECTS

FDOT	DESCRIPTION			PROPO	DSED	TENTA	TIVE PROG	RAM		· · · · · · · · · · · · · · · · · · ·	
District IV	OR			01-02	02-03	03-04	04-05	05-06		FUNDING	
FM #	LIMITS	LGTH	TYPE OF WORK	\$000	\$000	\$000	\$000	\$008	TOTAL	SOURCE	REMARKS
2368201	Operating Assistance	N/A	Operating Assistance	9,351	9,486	9,714	10,571	11,557	50,679	TOTAL.	
				5,351	5,486	5,714	6,571	7,557	30,679	STATE DIST IV	Required 50% Match for LF Funds
				4,000	4.000	4.000	4,000	4,000	20,000	FIIWA	
i				4,000	4,000	.,	.,			· · · · · · · · · · · · · · · · · · ·	· ·
2368201	Operating Assistance	N/A	Operating Assistance	5,351	5,486	5,714	6,571	7,557	30,679	TOTAL	
				1 1							
				1,784	1,829	1,905	2,190	2,519	10,226	MIAMI-DADE (MDTA)	Per Individual County
				1,784	1,829	1,905	2,190	2,519	10,226	BROWARD (BCT)	Interlocal Agreement (1/3 per county)
				1,784	1,829	1,905	2,190	2,519	10,226	PALM BEACH (PALM TRAN)	
1071011.6	FECA Formant 6	44.31 mls	Track & Signal Improvements	89,454	68,691	74,405	13,132	0	245,682	TOTAL	Full Funding Grant Agreement (FFGA)
4071911*	FFGA Segment 5 Double Track Corridor	74.J I MIG	Improvements to Grade Crossings				,			l .	
	Improvement Project		A 11 Stations	30,000	39,689	0	0	0	69,689	FTA NEW STARTS	
	Improvement Project			3,432	3,564	3,723	2,132	0	12,851	FTA RAIL MOD	1
				2,905	2,711	2,781	0	0	8,397	FTA FORMULA	
				5,000	5.000	0	0	0	10,000	СМАQ	
				35,000	0		0	0	35,000	NHIR	
				0	0	55,174	0	0	55,174	BOND ISSUANCE	
	•,			13 117 17	17,727	12,727	11,000	D	54,571	• STATE DIST IV	
4084261	FFGA Segment 5	N/A	Loan/Bond Repayment	0	0	0	8,645	0,389	17,034	TOTAL	
4084201	Private Sector Loan/Bond								1	1	
	Repayment			1 1			1,500	1,500	3,000	BROWARD MPO	Repayment of Private Sector Loan and/or
	····						1,500	1,500	3,000	PALM BEACH MPO	Bond Financing for the Segment 5 Project
				1 1			1,500	1,500	3,000	MIAMI-DADE MPO	
							4,145	3,889	\$,034	FTA FORMULA	
						· ·		1,320	5,115	FTA FORMULA	Operational Support Projects
2368541	Tri-Rail's Planning	N/A	Short/Long Range Planning & Program Support.	725	1,000	900	1,170	110	5,115	FIAFORMULA	Ореталоны заррон гтојеств
							12,821	16,202	54,095	FTA FORMULA	Operational Support Projects
2368551	Rolling Stock Rehab &	N/A	Rehabilitation and Overhaul of	9,321	8,203	7,548	12,821	10,202	54,075	FIAFORMOLA	Operational Support Trojecta
	Spare Parts	4	Tri-Rail Sect.								
2368561	Maintenance Facility	N/A	Upgrades to Maintenance Facility -	- <u> </u>	Ö	0		0	0	FTA FORMULA	Operational Support Projects
2500501			Hislesh Yard/WPB				ļ		i i		
2368571	Miscellaneous Imp.	N/A	Computer & Office Equipment	2,435	4,330	3,895	1,700	1,700	14,060	FTA FORMULA	Operational Support Projects
2000011	in the second second second	1	& Misc. Station Rehab. Including			1	i i		1		1
			TVM Replacement.						<u> </u>		
2368581	Phase "B"	N/A	Control/Dispatch Rail Corridor	1,000	1,000	3,000	500	0	5,500	FTA FORMULA	Operational Support Projects
	4										
Total	·	<u> </u>	·	\$117,637	\$98,196	\$105,176	\$55,110	\$46,725	\$422,844	ł	

\*\* While Tri-Rail receives Federal Transit Administration (FTA) Section 5307 Formula funds and Section 5309(m) ()(A) funds apportioned through

-

the three (3) Urbanized Areas of Miami-Dade, Broward and Palm Beach Counties, it is the request of the Florida Department of Transportation

(FDOT) Central Office, in Tallahassee that these funds will officially appear in the District IV Work Program, where the South Florida Rail Corridor Office is located.

•

Ł.







.

.

...

## TRANSPORTATION IMPROVEMENT PROGRAM

NON-MOTORIZED COMPONENT

Miami-Dade County is committed to provide safe and convenient movement of bicycles and pedestrians alike. Constant with this objective, the MPO Governing Board passed a resolution adopting the Bicycle Facilities Development Guide on November 4, 1993.

### The policy guide states:

"It will therefore be the policy of the Metropolitan Dade County Public Works Department to review all plans and development proposals for provisions to accommodate the safe movement of bicycles and pedestrians, and require the incorporation of bicycle needs into the County's plans for any new road construction, widening, or reconstruction project, if feasible, in accordance with the approved Dade County Bicycle Master Plan.

This policy will generally provide for the construction of wide curb-lanes, undesignated lanes, marked bicycle lanes, or paved shoulders in conjunction with other roadway improvements. The lack of adequate right-of-way and the costs associated with acquisition in built-up areas may not allow us to provide this additional width. Roadway improvements will be reviewed on a case-by-case basis, depending on anticipated bicycle travel, and their conformance with the official and approved Bicycle Master Plan."

The Miami-Dade Bicycle Facility Plan was approved by the MPO Governing Board by Resolution No. 35-95 on July 20, 1995.

#### PURPOSE OF THE PLAN

The provision of bicycle facilities is one of the most important factors contributing to the safety and convenience of cyclists. The purpose of the Bicycle Facilities Plan is to establish a county-wide system of bicycle facilities that provides for safe and efficient use of the bicycle by users with a wide range of capabilities and needs while providing a more balanced multi-modal transportation system for Miami-Dade County.

More information on the Bicycle Facilities Plan is available through the MPO's website. Here is the address: <u>www.co.miami-dade.fl.us/mpo/mpo-plansbike.htm.</u>

#### TRANSPORTATION IMPROVEMENT PROGRAM NON-MOTORIZED COMPONENT

WORK	PROJECT DESCRIPTION	TYPE OF WORK		ISCAL YEAR (C	ollar amounts	are in th	ousand	<b>s</b> ]	
ITEM #	FROM TO	(Fund Type)	2001-2002	2002-2003	2003-2004	2004	-2005	2005	5-2006
2512511	CITY OF MIAMI BEACH DADE BLVD BICYCLE IMPROVEMENTS	Bicycle Path (Transp. Enhancement)	(FDOT Pr	ogram - Page 91	)	сѕт	1,531		
2512811	LUMUS PARK RIVERWALK SR 9-A/I-95 NW 4th Street	Bike Path (Transp. Enhancement)	(FDOT Pro	ogram - Page 10	1)				
2512831	CITY OF NORTH MIAMI Sidewalks at various locations	Sidewalks (Transp. Enhancement)	(FDOT Pro CST 1,200	ogram - Page 91	)	-			
4105781	CITY OF MIAMI RIVERWALK EXTENSION	Bike Path (Transp. Enhancement)	(FDOT Pro	ogram - Page 91	)	сѕт	1,000		
4105811	CITY OF MIAMI VENETIAN CAUSEWAY	Hwy Enhancement (Transp. Enhancement)	(FDOT Pro	ogram - Page 91)	)		<u>_</u>	сѕт	1,00
4105791	CITY OF MIAMI BEACH NORTH BEACH CORRIDOR	Bike Path (Transp. Enhancement)	(FDOT Pre	ogram - Page 91	)	сѕт	900	+	<b>_</b>
4105821	CITY OF MIAMI BEACH VENETIAN CAUSEWAY	Hwy Enhancement (Transp. Enhancement)	(FDOT Pro	ogram - Page 91	)			сѕт	1,00

#### TRANSPORTATION IMPROVEMENT PROGRAM NON-MOTORIZED COMPONENT

WORK	PROJECT	DESCRIPTION	TYPE OF WORK	F	SCAL YEAR (	oliar amounts a	re in thousand	\$)
ITEM #	FROM	TO	(Fund Type)	2001-2002	2002-2003	2003-2004	2004-2005	2005-2006
		H MIAMI BEACH EEK CANAL	Bike Path	(FDOT Pr	ogram - Page 91	)		
4055811			(Fla. High Priority Project)		MSC 482			
		rywide Sidewalks	Sidewalks	(FDOT Pr	ogram - Page 96	i)		
4090302			(DIH/DS)	CST 10 CST 103				
		TYWIDE SIDEWALKS	Sidewalks	(FDOT Pr	ogram - Page 96			
4090303			(DIH/DS)		CST 10 CST 106			
		lywide Sidewalks	Sidewalks	(FDOT Pr	ogram - Page 96	•		
4090304			(DIH/DS)			CST 11 CST 110		
		TYWIDE SIDEWALKS	Sidewalks	(FDOT Pr	ogram - Page 9	þ	CST 11	
4090305	•		(DIH/DS)				CST 114	
		TYWIDE SIDEWALKS	Sidewalks	(FDOT Pr	ogram - Page 9	D		CST 1
4090306			(DIH/DS)					CST 11

#### TRANSPORTATION IMPROVEMENT PROGRAM NON-MOTORIZED COMPONENT

WORK	PROJECT	DESCRIPTION	TYPE OF WORK			FISCA	L YEAR (	Dollar a	mounts	are in 1	thousand	<b>\$</b> )	
ITEM #	FROM	TO	(Fund Type)	20	01-2002	20	002-2003		3-2004		04-2005		5-2006
4055481	SW 112 AVE.	3WAY SW 344 ST.	Bus Preference Lane/ Bike Path (CM)				im - Page 2 path in pro		t*				
662472	Biscayne Boulevard	T/BAYSHORE DR Port Boulevard hase II	New 4 Lanes & Baywalk (Secondary Gas Tax)	CST			Program - F	Page 20	)3)				
	SOUTH DADE GR	EENWAYS NETWORK	Bikeways (Secondary Gas Tax)	сѕт			Program - F UNDER (	Page 20 DESIGN	5) FM#612	3274			
		ORED SIDEWALKS, PEDESTRIAN PATHS	Sidewalks (Secondary Gas Tax)	сѕт			Program - F 1,000	age 20 CST		сѕт	500	сѕт	500
		ORED SIDEWALKS, PEDESTRIAN PATHS	Construct Sidewalks to Provide Continuity and Access to Schools and Public Facilities Pedestrian Paths	сѕт	(Public W 200	orks F CST	Program - F 200	Page 24 CST	15) 2,000	сѕт	2,000	сѕт	2,000
	(Various	s Locations)	(Local Option Gas Tax - Uninc.)	сѕт	300	сѕт	300	сѕт	300	сѕт	300	сѕт	300
	LEGACY	BIKE ROUTES			<b>_</b>	†					•	+ •	
	SNAPPER CREEK DR	BIRD RD TO SNAPPER CK DR SW 117 AVE TO 107 AVE SW 69 AVE TO SW 118 AVE	Signing and striping repair (Misc. Sign and Marking Items)	сѕт	67								
	RICKENBACI	KER CAUSEWAY	Signing, striping and surface repairs	сѕт	105			<u> -</u>	<u> </u>			+	
	Crandon Bl	vd to Toll Plaza	(Misc. Sign and Marking Items)										
		TOTALS	\$21,688	1	5,385	-	2,098	†	2,921		6,356		4,928



Part Two: 5-year project listing Intelligent transportation system lits

•

~~

## **TRANSPORTATION IMPROVEMENT PROGRAM**

## **INTELLIGENT TRANSPORTATION SYSTEMS (ITS)**

The Intelligent Transportation Systems (ITS) concept is based on the use of advanced computer, electronics and communications technologies to increase the effectiveness of the entire surface transportation system. Many of these technologies have already advanced other modes of transportation, such as aviation, and are now beginning to be used in surface transportation. ITS technologies will be applied to all types of vehicles (trucks, buses and cars), to information devices (computers, kiosks, and hand-held devices), and to all parts of the surface transportation system (freeways, urban arterial roadways, city streets, rural roads and intermodal connections) in order to:

*Improve Safety* By increasing information to the driver and augmenting driver control of the vehicle, ITS can decrease traffic incidents and fatalities. Features include warning systems that activate when cars get too close to another vehicle or the edge of the road and enhanced traffic control systems that decrease strops and speed variations, reducing the number of accidents.

**Reduce Congestion and Improve Accessibility:** ITS technologies will reduce congestion through rapid detection and clearing of incidents that cause delays; enhanced public transit systems will reduce highway traffic; and real-time traffic control systems will adapt automatically to changing conditions and will improve the flow of traffic.

*Improve Energy Efficiency and Environmental Quality:* ITS will provide travelers with information to support decisions that will smooth out highway demand and reduce travel time and vehicle emissions by providing opportunities to use high occupancy vehicles or public transit or to mitigate the need for travel altogether.

*Enhance Economic Productivity:* ITS will improve transportation system efficiency though better routing of vehicles, automated toll collection, safety enhancements and streamlining commercial vehicle regulatory enforcement and compliance.

On December 1994, Miami-Dade County established an ITS Coordinating Committee. The main purpose for the creation of this ITS steering committee is to plan for a comprehensive integrated ITS program for the Miami urbanized area and give support for the development and future applications of the ITS technologies in Miami-Dade County. Membership in the ITS Coordination Committe include representatives from: MPO, Miami-Dade County Public Works Department, Miami-Dade Transit Agency, Miami-Dade County Aviation Department, Miami-Dade County Department of Environmental Resources Management, Miami Expressway Authority, Tri-County Commuter Rail Authority, Florida International University, University of Miami and the Florida Department of Transportation - Districts Four, Six and Eight. Regional membership includes the Broward County MPO, and the Palm Beach County MPO.

, ·

#### DADE COUNTY METROPOLITAN PLANNING ORGANIZATION TRANSPORTATION IMPROVEMENT PROGRAM INTELLIGENT TRANSPORTATION SYSTEMS (ITS) COMPONENT (In 000's)

	PROJECT DESCR	IPTION							
WORK ITEM #	FROM	то	Length (Mi.)	DESCRIPTION	2001-2002	2002-2003	2003-2004	2004-2005	2005-2006
2501141	ITS - Miami-Dade County Public I	nvolvement Consultant		ITS Information System	(State Prog PE 160	ram - Page 10 PE 160	-	PE 10	PE †1
4055871	Miami-Dade Countywide Traf			Traffic Signal Update		gram  - Page 93 CST 2684			
4056381	Miami-Dade Countywide Trat ATMS Implementation			Traffic Signal Update	(State Pro	gram - Page 93	)		
2502381	Sunguide Control			32,000 SF Facility with Florida Highway Patrol (FHP) ITS Information System	(State Pro CST 9847	gram Page 108	)		
2516805	Miami-Dade Coun Service Patro	•		ITS Freeway Management	(State Prog	ram - Page 10	5) PDE 5		
4056831	MIAMI-DADE COUNTY			ITS Information System	(State Pro PE 500 PE 1072	gram - Page 93	)		
2501151	ITS Technical Con	sultant		ITS Technical Assistance		ram - Page 10 PE 160		PE 10	PE 160

#### DADE COUNTY METROPOLITAN PLANNING ORGANIZATION TRANSPORTATION IMPROVEMENT PROGRAM INTELLIGENT TRANSPORTATION SYSTEMS (ITS) COMPONENT (In 000's)

	<b>PROJECT DESCRIPTION</b>							
WORK ITEM #	FROM TO	Length (Mi.)	DESCRIPTION	2001-2002	2002-2003	2003-2004	2004-2005	2005-2006
2501131	SR-826 Service Patrols		Safety Project		ram - Page 10 PDE 5	8) PDE 5	PDE 5	PDE 5
ITS-001	Miami-Dade Expressway Authority Advisory Travel Information System		Support to Countywide ATIS System		- Page 197) CST 526	CST 544	CST 564	CST 585
ITS-002	Miami-Dade Expressway Authority Incident Management / Surveillance		HEFT to NW 27th Avenue		- Page 197 ) CST 249	·		
ITS-003	Miarni-Dade Expressway Authority		Systemwide	(MDX CST 352	- Page 197 )			
2516802 2516803	I-95 & SR 836 Service Patrols		ITS Freeway Management	(State Prog PDE 25	ram - Page 10 PDE 25		PDE 30	PDE 30

#### DADE COUNTY METROPOLITAN PLANNING ORGANIZATION TRANSPORTATION IMPROVEMENT PROGRAM INTELLIGENT TRANSPORTATION SYSTEMS (ITS) COMPONENT (In 000's)

				TION STSTEMS (ITS) COMPON					
	PROJECT DE	SCRIPTION							
WORK ITEM #	FROM	TO	Length (Mi.)	DESCRIPTION	2001-2002	2002-2003	2003-2004	2004-2005	2005-2006
2516831	SR 112 / I- From NW 11 Ave. to S			ITS Information System	(State Prog	ram - Page 110	PE 790	PE CST 8776	
2497192	SR-826 East-Wes From NW 154 St. to			ITS Surveillance System	(State Prog CST 2440	ram - Page 11:	9)		
2516861	SR 836 / I- From 9A/I-95 to end of			ITS Information System	(State Prog	ram - Page 11 PE 362	9)	CST 3381	
2516821	SR9A / I-95 ITS I 18 Variable Message Sig 28 Trailblazers	gns, 22 Ramp Meters		ITS Information System	(State Prog CST 30068	 ram - Page 124	)		
2516951		PACKAGE B1 To Dade / Broward County Line		ITS Information System	(State Prog	rram - Page 12	8)	CST 10,263	
	TOTA	LS			53,566	4,171	16,141	23,039	791



Part Two: 5-year project listing Transportation disadvantaged related projects

## TRANSPORTATION IMPROVEMENT PROGRAM FISCAL YEAR 2001/2002 to 2005/2006 TRANSPORTATION DISADVANTAGED SECTION

Section 427.015, Florida Statutes, requires that the Metropolitan Planning Organization, as part of its Transportation Improvement Program "shall . . . identify transportation improvements that will be advanced with [transportation disabled] funds during the program period." This requirement is reiterated in section 3(f)2.g of the Florida Department of Transportation directive 525-010-012-c ("Transportation Improvement Program Development and Review"). The purpose of this section is to meet these requirements, and to reference, in a user-friendly format, transportation improvements to assist the safe and efficient transport of those citizens who need special services and facilities to obtain access to life-sustaining activities.

### EXPLANATION:

The projects listed in this section do show funding amounts but no construction schedules. This is because the same projects are also listed in other sections of this document grouping projects by funding category. The items listed are referenced by the page number in which they appear in other TIP sections.

In addition, this section includes pedestrian facilities and sidewalks and some transit passenger amenities which, once completed, could enhance and facilitate usage by not only disadvanted passangers but the public in general. This section does not include relevant improvements associated with larger transportation projects. Examples would include curb cuts and tactile surface treatments added onto sidewalks as part of an intersection widening and reconstruction, or wheelchair ramps and elevators included within the design of major facilities, as required by the 1991 Americans with Disabilities Act.

#### MIAMI-DADE COUNTY METROPOLITAN PLANNING ORGANIZATION NSPORTATION IMPROVEMENT PROGRAM TRANSPORTATION DISADVANTAGED

				IVE YEA	R PROU	<b>KA</b> M				
TYPE OF WORK	2001	-2002	2002-	2003	2003-	2004	2004-	2005	2005-2	006
Sidewalks at various		(FDOT Pr	ogram, I	Page 91)						
locations	CST	1200								
Construct sidewalks in Unincorporated Miami-Dade		(LOGT Pr	ogram, I	Page 245)		··	***		<b></b>	
with Local Option Gas Tax	СЅТ	500	CST	500	СЅТ	500	CST	500	CST	500
Installation of protective canoies at Metrorail Station bus stops and over outdoor Metromover escalators. Installation of bicycle racks on buses; ongoing signage replacement at bus stops and mover stations	CST	(Transit P	CST	Page 277) 3149	CST	3410	CST	3105	CST	4384
Renovate rail and mover stations, construct bus passenger landing pads, voice annunciators for buses,		(Transit P	rogram,	Page 275)						
	Sidewalks at various locations Construct sidewalks in Unincorporated Miami-Dade with Local Option Gas Tax Installation of protective canoies at Metrorail Station bus stops and over outdoor Metromover escalators. Installation of bicycle racks on buses; ongoing signage replacement at bus stops and mover stations Renovate rail and mover stations, construct bus passenger landing pads,	Sidewalks at various locations2001Sidewalks at various locationsCSTConstruct sidewalks in Unincorporated Miami-Dade with Local Option Gas TaxCSTInstallation of protective canoies at Metrorail Station bus stops and over outdoor Metromover escalators. Installation of bicycle racks on buses; ongoing signage replacement at bus stops and mover stationsCSTRenovate rail and mover stations, construct bus passenger landing pads, voice annunciators for buses,CST	Sidewalks at various locations(FDOT Pro- relationsConstruct sidewalks in Unincorporated Miami-Dade(LOGT Pro- 1200Construct sidewalks in Unincorporated Miami-Dade(LOGT Pro- relation-Dadewith Local Option Gas TaxCSTInstallation of protective canoies at Metrorail Station bus stops and over outdoor Metromover escalators. Installation of bicycle racks on buses; ongoing signage replacement at bus stops and mover stations(Transit P 1400Renovate rail and mover stations, construct bus passenger landing pads, voice annunciators for buses,(Transit Pro- 1400	Sidewalks at various locations(FDOT Program, F 1200Construct sidewalks in Unincorporated Miami-Dade with Local Option Gas Tax(LOGT Program, F CSTInstallation of protective canoies at Metrorail Station bus stops and over outdoor Metromover escalators. Installation of bicycle racks on buses; ongoing signage replacement at bus stops and mover stations(Transit Program, CSTRenovate rail and mover stations, construct bus passenger landing pads, voice annunciators for buses,(Transit Program, CST	2001-20022002-2003Sidewalks at various locations(FDOT Program, Page 91)Construct sidewalks in Unincorporated Miami-Dade with Local Option Gas Tax(LOGT Program, Page 245)Installation of protective canoies at Metrorail Station bus stops and over outdoor Metromover escalators. Installation of bicycle racks on buses; ongoing signage replacement at bus stops and mover stations(Transit Program, Page 277)Renovate rail and mover stations, construct bus passenger landing pads, voice annunciators for buses,(Transit Program, Page 275)	2001-20022002-20032003-Sidewalks at various locations(FDOT Program, Page 91) CST 12002003-Construct sidewalks in Unincorporated Miami-Dade with Local Option Gas Tax(LOGT Program, Page 245) CST 500CST 500Installation of protective canoies at Metrorail Station bus stops and over outdoor Metromover escalators. Installation of bicycle racks on buses; ongoing signage replacement at bus stops and mover stations(Transit Program, Page 277) CST 1400CST 3149Renovate rail and mover stations, construct bus passenger landing pads, voice annunciators for buses;(Transit Program, Page 275) Page 275)CST	Sidewalks at various locations(FDOT Program, Page 91) (ST 12002003-2004Construct sidewalks in Unincorporated Miami-Dade with Local Option Gas Tax(LOGT Program, Page 245)(LOGT Program, Page 245)Installation of protective canoies at Metrorail Station bus stops and over outdoor Metromover escalators. Installation of bicycle racks on buses; ongoing signage replacement at bus stops and mover stations(Transit Program, Page 277)CST 3149Renovate rail and mover stations, construct bus passenger landing pads, voice annunciators for buses,(Transit Program, Page 275)3410	2001-20022002-20032003-20042004-4Sidewalks at various locations(FDOT Program, Page 91) CST 12002004-4Construct sidewalks in Unincorporated Miami-Dade with Local Option Gas Tax(LOGT Program, Page 245) CST 500CST 500CST 500Installation of protective canoies at Metrorail Station bus stops and over outdoor Metromover escalators. Installation of bicycle racks on buses; ongoing signage replacement at bus stops and mover stations(Transit Program, Page 277) CST 3149CST 3410CSTRenovate rail and mover stations, construct bus passenger landing pads, voice annunciators for buses;(Transit Program, Page 275) (Transit Program, Page 275)CST 3149CST 3410	2001-20022002-20032003-20042004-2005Sidewalks at various locations(FDOT Program, Page 91)2003-20042004-2005Construct sidewalks in Unincorporated Miami-Dade with Local Option Gas Tax(LOGT Program, Page 245)	2001-20022002-20032003-20042004-20052005-2Sidewalks at various locations(FDOT Program, Page 91) CST 12002003-20042004-20052005-2Construct sidewalks in Unincorporated Miami-Dade with Local Option Gas Tax(LOGT Program, Page 245) CST 500CST 500CST 500CST 500CST 500Installation of protective canoies at Metrorail Station bus stops and over outdoor Metromover escalators. Installation of bicycle tacks on buses; ongoing signage replacement at bus stops and mover stationsCST 1400CST 3149CST 3410CST 3105CSTRenovate rail and mover stations, construct bus passenger landing pads, voice annunciators for buses,(Transit Program, Page 275) (Transit Program, Page 275)CST 3410CST 3105CST



Part Two: 5-year project listing Resourceful use of streets and highways - "rush" program

. •

## TRANSPORTATION IMPROVEMENT PROGRAM RESOURCEFUL USE OF STREETS AND HIGHWAYS (RUSH)

Miami-Dade County recognizes that major transportation improvements, regardless of mode, are costly and time intensive. The construction date for these projects is often of necessity far in the future. In the meantime, there are many smaller low cost improvements that could be quickly built, provide effect relief, and contribute to immediate public benefits. Quick and effective results are a key ingredient to the success of the **RUSH** program. This is not a new idea. The Mobility Management Process/Congestion Management System prepared for the Miami-Dade County Metropolitan Planning Organization (MPO), and similar analyses by the Traffic Operations Divisions of the Florida Department of Transportation (FDOT) and Miami-Dade County Public Works Department (MDCPWD), reintroduced the concept of direct and immediate benefits to traffic and pedestrians through low cost improvements. This new program carries forward those concepts.

#### **MPO** Administration:

The identification of these high benefit - low cost projects, included in the program entitled RUSH (Resourceful Use of Streets and Highways), will be spearheaded by the MPO, in conjunction with all appropriate agencies. Those included will annually identify candidate projects, establish criteria, investigate potential funding sources, streamline approvals, and most importantly, expedite construction. The reports prepared by the MPO for the Congestion Management System have already identified two types of RUSH candidates in Miami-Dade County. They are the Congested Corridors and Congested Spots. These would be included on the annual list of candidates. A RUSH team will be established to screen and approve the initial candidate list and the final candidate list. The RUSH team will have one member from the MPO, two members from FDOT, and two members from MDCPWD. The members should have knowledge in traffic operations, design, and/or permitting.

#### **Coordination:**

The most important element of this program is the level of coordination between MPO. FDOT, and MDCPWD. These agencies will work as a single unit to integrate the wide range of elements that affect the completion of these projects. Each year, RUSH will consider many projects as candidates. The full list will come from a variety of sources and will be assembled by the MPO. For instance, the sources could include requests from citizens, police, fire rescue, universities, or the media. The proposals will first be reviewed by the Traffic Operation Divisions of FDOT or MDCPWD. FDOT and MDCPWD will retain full control of the requests that come into their offices. These agencies may wish to divert some candidates to other programs. The remaining will be considered under RUSH.

## Process:

Federal, State, and local approvals are an important, yet complex, process. It establishes funding, environmental, design, and public involvement controls (which is critical input of large scale and long term improvements). These approvals, requiring legal conformity, are time consuming. RUSH will streamline the approval process. Each year will begin with the list of non-funded improvement candidates assembled by the MPO. The RUSH team will evaluate that list to determine which ones meet the quick response criteria. Candidates that did not pass the evaluation one year could be reconsider the next year. Initially this list would be for state and county designated roadways. It is recognized that municipalities, for which Metropolitan Miami-Dade County provides traffic operational engineering services, may have their own lists of candidates. The municipal projects will be screened and, if fundable, included in the RUSH program.

## Low Cost Improvement Program Criteria:

The Low Cost Improvement Program will recognize traffic flow projects for both capacity and safety. Long range costly or time consuming projects will not be eligible. Candidates will be carefully scrutinized to ensure quick solutions. The basic selection criteria will be:

- 1. Maximum Individual Improvement Cost of \$500,000
- 2. No Right-of-Way Acquisition
- 3. Insignificant Environmental Impacts
- 4. Local Acceptance
- 5. Ability to Complete Design and Begin Construction within 12 Months
- 6. Availability of Funding

## Candidate Studies:

The list of improvements most likely will have to be reduced through screening. The screenings will eliminate complicated projects and will measure costs and benefits. START (Safety and Traffic Analysis Response Team) will be responsible for these screenings and for eventually recommending the candidates each year to the RUSH team.

START must avoid over studying projects if schedules are to be kept. During screening some intersections or segments may be eliminated because they cannot be improved without right-of-way acquisition. Expenditure of public funds for more data and analysis when a project clearly need to be eliminated for right-of-way reasons or any other appropriate reasons should not be allowed.





•

# MIAMI-DADE COUNTY METROPOLITAN PLANNING ORGANIZATION 2002-2006 TRANSPORTATION IMPROVEMENT PROGRAM

## PRIORITY TRANSPORTATION PROJECTS UNFUNDED NEEDS: NEXT FIVE YEARS SUMMARY

This supplement lists additional MPO priorities recommended for inclusion in the funded section of the TIP during future years of the program cycle or into the current program if new revenues become available.

The MPO priorities listed are indicated by order of preference by virtue of the letter category assigned to each project, whereby a letter "A" refers to the highest priority category.

- -----

PROGRAM CATEGORIES	YEAR 1	YEAR 2	YEAR 3	YEAR 4	YEAR 5	5-YEAR TOTALS
State Highways (Primary)	984,910	46,050	42,900	271,450	445,400	1,790,710
County Roads (Secondary)	31,856	29,830	40,835	30,150	33,250	165,921
Airport Development	341,170	696,232	384,706	207,765	627,954	2,257,827
Seaport Development	18,182	41,000	57,500	287,990	341,500	746,172
Multimodal Transit System	37,282	29,168	115,470	160,920	152,814	495,654
Non-motorized (Bicycle/Pedestrian Facilites) Dollar amounts in thousands.	2,513	230	1,130	11,790	0	15,663
TOTALS	1,415,913	842,510	642,541	970,065	1,600,918	5,471,947



Part Three: unfunded priority needs Unfunded 5-yearproject listing

#### MIAMI-DADE COUNTY METROPOLITAN PLANNING ORGANIZATION TRANSPORTATION IMPROVEMENT PROGRAM COUNTY HIGHWAY SYSTEM. UNFUNDED PRIORITY NEEDS (000's)

	PI	ROJECT DESCRIPT	ION				<u>50 (000</u>	<u> </u>			<del></del>			
ITEM #	FROM		то	Length (Mi.)	WORK DESCRIPTION	ļ,	/EAR (	YEAR	2	YE	AR 3	YE/	4R 4	YEAR 5
	_	W 68 STREET		В		1-		†		1		†—	<u> </u>	
671982	W 21 Court		W 19 Court	0 25	Add Lane On S Side - Includes Bridge Widening	CST	800		UN	DEA DES	sign in	AIF 9		
		NW 72 AVENUE		9						<u> </u>		<b> </b>		<u> </u>
610155	NW 122 Street		NW 138 Street	2.0	2 to 3 Lanes	R/W PE	200 300	R/W	200	cst	950	CST	630	
		W 76 STREET						<u> </u>		<u>+</u>	<b></b>			
671952	W 36 Avenue		W 28 Avenue	0 5	2 to 5 Lanes				UNI	DER DES	51GN IN 1 1,000	ŀ		
671952	W 28 Avenue		W 20 Avenue	1.0	2 to 5 Lanes				UNI	DER DES	ilgn in 1 2.300			
		SW 80 STREET							<u> </u>					· ·
610022	SW 72 Avenue	······	US-1	0.7	2 to 5 Lanes	CST	845		DE	SIGN CO	OMPLET	ED		
		NW 87 AVENUE		в				_ <u></u>				-	-	
	NW 58 Street		NW 74 Street	10	New 4 Lanes			PE	260	CST	1.800			
		NW 74 STREET		₿					_					
	NW 87 Avenue	- <i>.</i>	NW 84 Avenue	03	New 4 Lanes			PE	50	CST	500			

8 Requires full consideration of bicycle accomodations in accordance with Bicycle Facilities Plan

Г

#### MIAMI-DADE COUNTY METROPOLITAN PLANNING ORGANIZATION TRANSPORTATION IMPROVEMENT PROGRAM COUNTY HIGHWAY SYSTEM : UNFUNDED PRIORITY NEEDS (000's)

	PROJECT D	ESCRIPTION				5			
ITEM #	FROM	то	Length (Mi.)	WORK DESCRIPTION	YEAR 1	YEAR 2	YEAR 3	YEAR 4	YEAR 5
	NW 107	AVENUE					†	<u> </u>	<u> </u>
671915	Okeechobee Road	NW 138 Street	0 5	2 to 5 Lanes		UN CST 1.000	IDER STUDY IN	RIF 9	
	SW 107		8			PROJECT DEF	ERRED UNTIL F		
671571	Quail Roost Drive	SW 160 Street	1.5	2 to 4 Lanes				PE 100 F/W 300 CST 1,000	
	SW 1177	AVENUE	B		<u> </u>	1			
671129	SW 40 Street	SW 8 Street	2.0	2 to 4 Lanes		PE 400	CST 3,200		
	NW 122 :	STREET	8	· · · · · · · · · · · · · · · · · · ·		UNC	ER DESIGN IN L	.0GT	
610156	Okeechobee Road	NW 87 Avenue	1.0	2 to 5 Lanes		PVW 100			
	W 127 AV	/ENUE	в					·	
<u> </u>				2 to 4 Lanes	PE 400	ST PUE	UDY COMPLET	ED ELD	
662439	SW 8 Street	NW 12 Street	1.5			CST 750	CST 750	CST 750	
	N₩ 138 S	TREET	в				··		<u></u>
671915	NW 107 Avenue	NW 97 Avenue	1.0	2 to 5 lanes		UN: CST 2,000	DER STUDY IN R	IF 9	
	SW 147 #	lvenue	В		<u></u>				
671511	SW 184 Street	SW 152 Street	2 0	Add 2 Lanes and Resurtace	CST 2.100	PROJECT DEFE	SIGN COMPLET RRED UNTIL FU	ED RTHER NOTICE	

8 Requires full consideration of bicycle accomodations in accordance with Bicycle Facilities Plan

DRAFT

Г

#### MIAMI-DADE COUNTY METROPOLITAN PLANNING ORGANIZATION TRANSPORTATION IMPROVEMENT PROGRAM COUNTY HIGHWAY SYSTEM : UNFUNDED PRIORITY NEEDS (000's)

	PF	ROJECT DESCRIPTION		UNITED STORE ON ONDED PRIORITY		<u> </u>	<u></u>	<u> </u>		
ITEM #	FROM	то	Length (Mi.)	WORK DESCRIPTION	YEAR 1	YEAR 2	ҮЕАЯ З	YEAR 4	YE	AR 5
	1	SW 268 STREET (Moody Drive)	В			-	1	<u> </u>	<u> </u>	
662285	US.1	SW 112 Avenue	3.5	Add Turn Lane					PE	600 6,000
 		SW 312 STREET	B		1	<u> </u>	·}		<u> </u>	
	SW 152 Avenue	SW 137 Avenue	1.5	2 to 4 Lanes		R/W REQUI	ED BY CITY OF	4	CST	1.000
 		SW 312 STREET (Phase 2)			†		†			
671607	SW 187 Avenue	SW 177 Avenue	1.0	Widen to 5 Lanes		PVW REQUI	ESIGN COMPLET RED BY CITY OF	FED HOMESTEAD	CST	1.700
 		SW 328 STREET	В		<u> </u>	<u>+</u> _	<u> </u>			
671617	SW 162 Avenue	SW 152 Avenue	1.0	Widen to 4 Lanes	CST 3,600	UNI	ER DESIGN IN I	RIF 6		
······	FRANJO ROAD B			· · · · · · · · · · · · · · · · · · ·	<u> </u>		ESIGN COMPLET			
662257	SW 184 Street	US-1	06	Widen to 3 Lanes		PROJECT DEFE	AN BY DEVELOP ERRED UNTIL FU	er Irther Notice		
DOWNTOWN MIAMI COMPREHENSIVE SIGNAGE PROGRAM				Graphic Sign Program	500					
LOCAL ROADS RESURFACING				Resurtacing	7.000	7.000	7.060	7.000		7.000

B Requires full consideration of bicycle accomodations in accordance with Bicycle Facilities Plan

•

Г

#### MIAMI-DADE COUNTY METROPOLITAN PLANNING ORGANIZATION TRANSPORTATION IMPROVEMENT PROGRAM COUNTY HIGHWAY SYSTEM UNFUNDED PRIORITY NEEDS (000's)

	PROJECT D	ESCRIPTION							
ITEM #	FROM	то	Length (Mi.)	WORK DESCRIPTION	YEAR 1	YEAR 2	YEAR 3	YEAR 4	YEAR 5
	PAVEMENT REPLAC	MARKINGS ÆMENT		Striping and Marking	1.800	1, <b>6</b> 00	1,800	1.800	1.80
	ROAD & BRIDGE TRAFFIC SIG BUILDING	IALS & SIGNS		Construct New Facilities	1,000	1,000	1.000	1.000	f.00
<u>.</u>	ROAD & BRIDGE Equip			Maintenance Equipment	300				
	ROADWAY	DRAINAGE		Install French Drain Structures and Curb & Gutter	2,600	2.800	2,800	2,800	2.80
	SAFE ROUTES TO PARKS INCLUDING	SCHOOLS AND ADA RETROFITS	(**)	Sidewalk Construction Access Enhancements	1,000	1,000	1,000	f.000	1,000
	SAFETY L	IGHTING		Installation and Maintenance of Street Lighting	750	750		750	75
	SIDEWALK, W/ BIKE LANE RE AND RI	STORATION		Replacement and Repair of Damaged Sidewalks. Pedestrian Paths and Bike Lanes	6.000	7.000	7.000	7.000	7.00

(\*\*) Some work in this area is being accomplished through the Local Option Gas Tax Program (See second item from top on Page #245).

DRAFT

#### DADE COUNTY METROPOLITAN PLANNING ORGANIZATION TRANSPORTATION IMPROVEMENT PROGRAM NON-MOTORIZED COMPONENT - UNFUNDED NEEDS

NORK	PROJECT	DESCRIPTION		MOTORIZED COMPONENT - UN TYPE OF WORK		U NEEDS					
TEM #	FROM	TO		(Fund Type)		•	FISCAL YE	AR [Dollar a	mounts	re in thousands	I) [
	· · · · · · · · · · · · ·	·····	· · ·	(runa type)	- Y	ear 1	Year 2	Y	ear 3	Year 4	Year 5
1	Bicycle Pat City of North N	h System Miami Beach		Bicycle Path	СЅТ	1,000					
2	Sidewalks at Var City of North N	ious Locations Aiami Beach		Sidewalks	сѕт	1,000			·		
	COCOPLUN	I CIRCLE		·	=			-			
3	Bridge over Coral G (Sponsor: Miami-Da	Gables Waterway de Public Works)	0.1	Bridge over Coral Gables Waterwa	ay		PE	10 CST	150		
Snap  4	Legacy Bike Route SW 24 Street: SW 117 SW 72 Street: Snapper per Creek Trail: SW 17 St. to (Sponsor: Miarni-Dao	′ Ave to SW 87 Ave Creek to SW 87 Ave Snapper Creek @ SW 11	7 Ave 20.0	Signage and Safety Improvements	s		PE	20 CST	60		
	MIAMI RIVE	R TRAIL		New Greenway Trail	··· · ··	• •			- · · · ·		
5	Brickell Ave	Broward Co. Line	(d 20,9	ees not include programmed section FM #251262, 251281)	on:			PE	510	CST 3,9	00
	ATLANTIC	TRAIL	<u>.</u>	New Greenway Trail		••••••	· · · · · · · · · · · · · · · · · · ·			-	
— ,	South Pointe Park	Broward Co. Line	(d)	bes not include programmed section FM #251271, 251252)	þn:			PE	410		

. . .

-----

#### DADE COUNTY METROPOLITAN PLANNING ORGANIZATION TRANSPORTATION IMPROVEMENT PROGRAM NON-MOTORIZED COMPONENT - UNFUNDED NEEDS

ORK Em #	PROJECT DESCRIPTION FROM TO	TYPE OF WORK (Fund Type)	Year 1		FISCAL YEAR Year 2	Dollar amounts Year 3	are in thousands)	
	PERIMETER TRAIL	New Greenway Trail					Year 4	Year 5
7	Okeechobee Road Miami Intermodal Center	9.0			PE 200		CST 4,700	
	Lakes By The Bay Park Trailhead	Trailhead		- 1	· ·- ·		•	
8	SW 216 St. @ SW 85 Ave (Sponsor: Miami-Dade Parks and Rec. Dept.)		СЅТ	363				
	Canoe Trailheads	Canoe Launch Parking	· · ··					
Mathe:	son Hammock Park, Coral Reef Park, Black Point Marina (Sponsor: Miami-Dade Parks and Rec. Dept.)		СЅТ	150				
· .1	TOTALS			513	230	1,130	0 11,790	

# THIS PAGE INTENTIONALLY LEFT BLANK

#### MIAMI-DADE COUNTY METROPOLITAN PLANNING ORGANIZATION TRANSPORTATION IMPROVEMENT PROGRAM COUNTY HIGHWAY SYSTEM: UNFUNDED PRIORITY NEEDS (000's)

[	PROJECT DESC	RIPTION			1.2286 (000 3	·			
ITEM #	FROM	то	Length (Mi.)	WORK DESCRIPTION	YEAR 1	YEAR 2	ҮЕАЯ З	YEAR 4	YEAR 5
	PAVEMENT MA REPLACEM			Striping and Marking	1.800	1.800	t.800	1,800	1,800
 	ROAD & BRIDGE MAI TRAFFIC SIGNALS BUILDING COM	S & SIGNS		Construct New Facilities	1,000	1.000	1,000	1.000	1.000
	ROAD & BRIDGE MA EQUIPMEN	INTENANCE		Maintenance Equipment	300				
	ROADWAY DRA	INAGE		Install French Drain Structures and Ourb & Gutter	2.800	2.800	2,600	2.800	2.800
	SAFE ROUTES TO SC PARKS INCLUDING AD	ABETROEITE	**)	Sidewalk Construction Access Enhancements	1.000	1.000	1.000	1,000	1,000
. <u></u>		ING		Installation and Maintenance of Street Lighting	750	750	750		750
	SIDEWALK. WALKY BIKE LANE RESTO AND REPAIL	RATION		Replacement and Repair of Damaged Sidewalks. Pedestrian Paths and Bike Lanes	6.000	7.000	7,000	7.000	7,000

(\*\*) Some work in this area is being accomplished through the Local Option Gas Tax Program (See second item from top on Page #245).

DRAFT

Г

### MIAMI-DADE COUNTY METROPOLITAN PLANNING ORGANIZATION TRANSPORTATION IMPROVEMENT PROGRAM COUNTY HIGHWAY SYSTEM ; UNFUNDED PRIORITY NEEDS (000's)

PROJECT DES	CRIPTION				<u> </u>			<del></del>
ITEM # FROM	то	Length (Mi.)	WORK DESCRIPTION	YEAR I	YEAR 2	YEAR 3	YEAR 4	YEAR 5
TRAFFIC CONTRO CONTROLLER REP	L DEVICES. LACEMENTS		Controller Replacements	220	220	220	220	220

			T		
 GRAND TOTAL	31,	956 29,830	40.835	30,150	33,520
		<u>L</u> ,,	I		

DRAFT

.

Г

r

## MIAMI-DADE COUNTY METROPOLITAN PLANNING ORGANIZATION TRANSPORTATION IMPROVEMENT PROGRAM AIRPORT (2002) - UNFUNDED PRIORITY NEEDS (000'S)

PROJECTS	TYPE OF WORK						UNFUNDE
		YEAR 1	YEAR 2	YEAR 3	YEAR 4	YEAR 5	NEEDS
MIAMI INTERNATIONAL AIRPORT	AIRSIDE IMPROVEMENT PROGRAM						PRIORITY CATEGOR
AIRSIDE IMPROVEMENT		8,418	5,285	<u> </u>	5,255		'Α
MIAMI INTERNATIONAL AIRPORT	CONCOURSE IMPROVEMENT PROGRAM	<u>CIP (2</u>	CIP 23		CIP 14, 15		
CONCOURSE IMPROVEMENTS/ EXPANSION	COR OURSE INTROVEMENT PROFILAM	307,488	492,215	273,816	199,916	624,959	Ĥ
MIAMI INTERNATIONAL AIRPORT				:			
SECURITY PROGRAM	TERMINAL IMPROVEMENTS AND SUPPORT PROGRAM	12,091	12,183	24,480		995	۸
MIAMI INTERNATIONAL AIRPORT LANISSIDE IMPROVEMENTS	ROADWAYS & PARKING IMPROVEMENTS	7,978	180,737	85,222		·	A
SUBTOTALS							
JEDIVIALA		335,975	690,420	383,518	205,171	627,954	

Page 1 of 2

Г

## MIAMI-DADE COUNTY METROPOLITAN PLANNING ORGANIZATION TRANSPORTATION IMPROVEMENT PROGRAM AIRPORT (2002) - UNFUNDED PRIORITY NEEDS (000's)

PROJECTS	TYPE OF WORK						UNFUNDED
		YEAR 1	YEAR 2	YEAR 3	YEAR 4	YEAR 5	NEEDS PRIORITY
KENDALI. TAMIAMI EXECUTIVE SUPPORT	AIRSIDE IMPROVEMENT PROGRAM	1,467					CATEGORY
KENDALL-FAMIAMI EXECUTIVE							
OPA-LOCKA AIRPORT		1,467					
SUPPORT	AIRSIDE IMPROVEMENT PROGRAM	3,728					
OPA-LOCKA SUBTOTALS		3,728					
HOMESTEAD AIR RESERVE BASE (HARB)	AIRI-IELD AIRPORT SUPPORT					<u> </u>	
, (III (III)),			5,812		2,594		
HOMESTEAD AIR RESERVE BASE SUPPORT	OTHER AIRPORT IMPROVEMENTS						<b>_</b>
HOMESTEAD AIR RESERVE BASE SUBTOTALS				1,188			
SUBIOI ALS			5,812	1,188	2,594		
GRAND TOTAL							
ALL DADE COUNTY PUBLIC AIRPORTS	1	341,170	696,232	384,706			TOTAL REQUIRE

\*The projects with category A have the highest priority.

8

\*The projects with category B have the second priority.

\*The projects with category C have the lowest priority.

Page 2 of 2

## Miami-Dade Seaport Department Transportation Improvement Program 2002

### Unfunded Needs

(in thousands)

Project Number	Project	Type of Work	Project Cost	Year 1	Year 2	Year 3	Year 4	Year 5	Needs Priority
6434190	Dodge Island Container Yard Redevelopment Port Blvd. Port of Miami	Redevelop container yard including grading, drainage, lighting, utilities.	\$2,950	\$2,950					Category A
6434400	Yard Stacker and dockside cranes Lummus Island, Port of Nilami	Design foundations, purchase yard equipment and dockside cranes	\$22,5(H)	\$4,500	\$12,000	\$6,000			
6434160	Cruise terminal improvements S & W terminals Port Blvd., Port of Miami	Purchase/Design	\$7,500		\$7,500				A
6434990	Off- Port Cruise Terminal Improvements Maritime Park Phase I	New Passenger Facilities Acquire/Design and construct	\$90,359	\$1,859	\$20,000	<b>\$1</b> 0,000	\$5,500	\$20,000	A
6435020	I-95 Access Ramp	Port Boulevard Connection to 1-95	\$15,500	<b>\$</b> 0	\$1,500	<b>\$</b> 1,500	\$6,250	\$6,250	А
6434580	Scaport component of ATIS Port of Miami	Develop Seaport component of Advanced Traveler Infor- mation System services	\$1,000			\$1,000			В
643410()	Truck-way to intermodal terminal TBD, City of Miami	Construct a truck-way from the Seaport to the intermodal terminal	\$5,000			\$5,000			В
6434050	Intermodal logistics transfer facility access to 1-395 TBD, City of Miami	Construct access to 1-395 from intermodal logistics transfer facility	\$20,000			\$20,000			B
5437390	Dredge Disposal Site TBD	Provide for a permanent disposal site for dredged material	\$10,000			<b>\$10,00</b> 0			в
6434150	Dodge Island expansion dredging and filling Dodge Island, Port of Miami	Dredge and fill Dodge Island expansion area	\$10,100				\$10,100		3

## Miami-Dade Seaport Department Transportation Improvement Program 2002

.

.

#### Unfunded Needs

(in thousands)

Number	Project	Type of Work	Project Cost	Year 1	Year 2	Year 3	Year 4	Year 5	Needs Priorit Category
6434110	Bulkhead Dodge Island Dodge Island, Port of Miami	Construct bulkhead to meet demand on cargo and emise berth	\$12,000					\$12,000	C
6430230	Passenger terminal mobile walkways Dodge Island, Port of Miami	Construct mobile elevated passenger loading bridges to connect with terminals	\$10,200				\$10,200		c
6432420	Administrative offices and improvements Dodge Island, Port of Miami	Construct administrative offices and improve traffic circulation	\$8,250					\$8,250	C
6431990	Dredging Phase III Port of Miami	Complete study for construction dredging of Port channels	\$45,000					\$45,000	c
6438490	Container Vard Cranes 1 & 2 FMt#4039051	Purchase of yard & container gantry cranes and construction of foundation	\$8,067	\$1,773	\$0	\$4,000	\$2,200	<b>\$</b> 0	c
64310760	Cargo Gate Complex - Phase []]	New Cargo Facilities Design/Construction	\$3,740	\$0	\$0	<b>\$</b> 0	\$3,740	<b>\$</b> 0	c
6431140	Port of Miami Tunnel FMI# 2511561	Watson Island to Port- Design: Construct	\$507,100	\$7,100	\$0	\$0	\$250,000	\$250,000	ſ
		TOTAL Unfunded Needs	\$779,266	\$18,182	\$41,000	\$57,500	\$287,990	\$341,500	

## TRANSIT

## UNFUNDED PROJECTS

PROJECTS	YEAR 1	YEAR 2	YEAR 3	YEAR 4		1
North Corridor Earlington Heights MIA Connector	2,000 0	5.891	30,000 21,000	66,000	YEAR 5 67,000	FUNDING SOURCE
	2,000 0	5,891 0	9,000 9,000 0	41,000 25,000 0	41,000 26,000 0	FTA State & Local Governmen Other Funds
Bus Rapid Transit North Corridor	2,000 1,400 600 0	2,000 1,400 600 0	6,000 4,200 1,800 0	26,500 18,550 7,950 0	26,933 18,983 7,950 0	TOTAL FTA State & Local Government
MDTA Center	0 0 0 0	0 0 0 0	1,800 1,800 0 0	9,100 9,100 0 0	9,100 9,100 0 0	Other Funds TOTAL FTA State & Local Governments Other Funds
Total Transit elopment Projects	4.000	7,891	37,800	101,600	103,033	TOTALS

04/20/2001 4:11 PM

г

·...

#### TRANSIT

#### UNFUNDED PROJECTS

UNFUNDED PROJECTS	YEAR 1					
	TEAH 1	YEAR 2	YEAR 3	YEAR 4	YEAR 5	FUNDING SOURCE
Buses	0	0	o	0	3,000	TOTAL
	0	O	0	o	0	FTA
	0	0	0	0	0	State & Local Government
	0	U	0	0	3,000	Other Funds
Bus Related	900	0	0	0	0	TOTAL
	0	0	0	0		<b>—</b> ,
	0	0	O	0	0	FTA State & Local Government
	900	0	0	0	Õ	Other Funds
Bus Tools	0	0	350	0		TOTAL
				_	°,	TOTAL
	0	0	0	0	0	FTA
	0	0	350	0	0	State & Local Government
						Other Funds
Fare Collection						
Fare Conection	0	3,459	4,300	4,306	0	TOTAL
	0	0	o	o	0	FTA
	0	0	0	0	0	State & Local Government
		3,459	4,300	4,306	0	Other Funds
Facilities	15,777 :	698	8,444	6,641	100	TOTAL
	0	o	o (	0		
	0	0	0	0	0	FTA State & Local Governments
	15,777	698	8,444	6,641	100	Other Funds

#### TRANSIT

### UNFUNDED PROJECTS

UNFUNDED PROJECTS	YEAR 1	YEAR 2	YEAR 3	YEAR 4	YEAR 5	FUNDING SOURCE
Information Technology	1,585 0 0	981 0 0	1,252 0 0	257 0 0	3,418 0 0	TOTAL FTA State & Local Governments
	1,585	981	1,252	257	3,418	Other Funds
Contingency	0	0	o	500	0	TOTAL
	0 0 0	0 0 0	0 0 0	0 0 500	0 0 0	FTA State & Local Governments Other Funds
Capitalization of Preventi <del>ve</del>	1,135	1,135	3,271	1,163	1,135	TOTAL
Maintenance	0 0 1,135	0 0 1,135	0 0 3,271	0 0 1,163	0 0 1,135	FTA State & Local Governments Other Funds
Passenger Amenities	3,357	1,328	7,403	1,403	100	TOTAL
	0 0 3,357	0 0 1,328	0 0 7,403	0 0 1,403	0 0 100	FTA State & Local Governments Other Funds

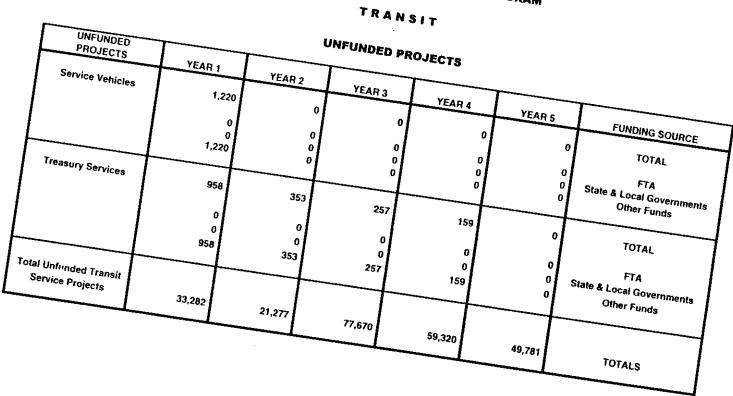
#### TRANSIT

## UNFUNDED PROJECTS

UNFUNDED PROJECTS	YEAR 1	YEAR 2	YEAR 3	YEAR 4	YEAR 5	FUNDING SOURCE
Rail/Mover Rehab	3,349	8,808	48,773	30,600	30,729	TOTAL
	0 0 3,349	0 0 8,808	0 0 48,773	0 0 30,600	0 0 30,729	FTA State & Local Governments Other Funds
Rail/Mover Rehab (Non-Vehicle)	4,866	4,300	3,517	14,291	11,299	TOTAL
	0 0 4,866	0 0 4,300	0 0 3,517	0 0 14,291	0 0 11,299	FTA State & Local Governments Other Funds
Rail Tools	100	0	0	0	o	TOTAL
	0 0 100	0 0 0	0 0 0	0 0 0	0 0 0	FTA State & Local Governments Other Funds
Security and Safety Equipment	35	215	103	0	0	TOTAL
	0 0 35	0 0 215	0 0 103	0 0 0	0 0 0	FTA State & Local Governments Other Funds

.





CTT PM

		NON-MOTORIZED COMPONENT - UN	FUNDED NEEDS				
T	PROJECT DESCRIPTION FROM TO	TYPE OF WORK (Fund Type)	Year 1	FISCAL YEAR Year 2	Dollar amounta Year 3	are in thousands) Year 4	Year 5
· · · -	Bicycle Path System City of North Miami Beach	Bicycle Path	CST 1,000				
l.	Sidewalks at Various Locations City of North Miami Beach	Sidewalks	CST 1,000				
	COCOPLUM CIRCLE Bridge over Coral Gables Waterway (Sponsor: Miami-Dade Public Works)	Bridge over Coral Gables Water 0.1	rway	PE 1		150	
_   Sna	Legacy Bike Route Improvements SW 24 Street: SW 117 Ave to SW 87 Ave SW 72 Street: Snapper Creek to SW 87 Ave oper Creek Trail: SW 17 St. to Snapper Creek @ SW 117 (Sponsor: Miami-Dade Public Works)	Ave Signage and Safety Improvem	 ents	PE 2	20 CST	60	
	MIAMI RIVER TRAIL Brickell Ave Broward Co. Line	New Greenway Trail (does not include programmed s 'FM #251262, 251281) 20.9	section:		PE	510 CST 3,9	00
·	ATLANTIC TRAIL South Pointe Park Broward Co. Line	New Greenway Trail (does not include programmed FM #251271, 251252) 16.8	section:		PE	410 CST 3.4	90

### DADE COUNTY METROPOLITAN PLANNING ORGANIZATION TRANSPORTATION IMPROVEMENT PROGRAM NON-MOTORIZED COMPONENT - UNFUNDED NEEDS

ORK Em #	PROJECT FROM	DESCRIPTION TO	-MOTORIZED COMPONENT - L TYPE OF WORK (Fund Type)		ear 1 -		YEAR 2	Dollar amounts ar Year 3	e in thousands) Year 4	Year 5
	PERIMET		New Greenway Trail						···· .	
7	Okeechobee Road	Miami Intermodal Center 9.	D			PE	200		CST 4,700	
	Lakes By The Ba	y Park Trailhead	Trailhead	-						
3	SW 216 St. @ (Sponsor: Miami-Dade	SW 85 Ave Parks and Rec. Dept.)		CST	363					
	Canoe Tr	ailheads	Canoe Launch Parking						·	
Mathe	son Hammock Park, Cora (Sponsor: Miami-Dade	l Reef Park, Black Point Marina Parks and Rec. Dept.)		СЅТ	150					
	TOT	ALS	I <u> </u>	] _	$\bar{2},\bar{5}1\bar{3}^{\perp}$	···· _· .	230	1,130	11,790	

# THIS PAGE INTENTIONALLY LEFT BLANK







## THIS PAGE INTENTIONALLY LEFT BLANK

,

FM	FACILITY	LIMITS	TIP Page #
4105801			101
4104811	CITY OF MIAMI - RIVERWALK EXTENSION	BIKE PATH	91
4105811	CITY OF MIAMI - VENETIAN CSWY	HWY. ENHANCEMENT	91
2512511	CITY OF MIAMI BEACH - DADE BLVD.	BIKE/PED IMPROVEMENTS	91
4105791	CITY OF MIAMI BEACH - NORTH BEACH CORRID		91
4105821	CITY OF MIAMI BEACH - VENETIAN CSWY.		91
2512831	CITY OF NORTH MIAMI	VARIOUS LOCATIONS - SIDEWALKS	91
4055811	CITY OF NORTH MIAMI BEACH		_91
4058981		FUTURE PROJECTS	92
4090256		GUARDRAIL INSTALLATION	92
4055831	CITY OF MIAMI BEACH - COLLINS CANAL	MISC. STRUCTURE	93
4055871	COUNTYWIDE - (ATMS)	TRAFFIC SIGNAL UPGRADE	93

FM	FACILITY	LIMITS	TIP Page #
2512811	LUMUS PARK RIVERWALK	FROM SR-9A/I-95 TO NW 4 ST	101
2502311	MIAMI INTERMODAL CENTER (MIC)	ACCESS IMPROVEMENTS AT NW 25 ST., NW 39 AVE., NW 37 AVE.	102
2502342	MIAMI INTERMODAL CENTER (MIC)	LEJEUNE ROAD SOUTH - CD NORTHBOUND	103
2502343	MIAMI INTERMODAL CENTER (MIC)	LEJEUNE ROAD SOUTH - CD SOUTHBOUND	103
2499372	MIC & RENTAL CAR HUB	ONE-WAY COUPLET PKG.	102
2499373	MIC & RENTAL CAR HUB		102
2501411	MIC - NW 42 AVE/OKEECHOBEE RD		102
2502341	MIC - LEJEUNE RD STRIP	R-O-W ACQUISITION	103
2512121	MIC - NW 37 AVE TO NW 28 ST		103
4056641	MIC - SR 836 AT NW 37 AVE		103
4068001	MIC	R-O-W ACQUISITION	103
4068002	MIC - DESIGN & CONSTRUCTION		104

FM	FACILITY	LIMITS	TIP Page #
4083201		PEOPLE MOVER (FUNDING ACTION)	104
4083251	MIC - BAGGAGE	BÀGGAGE HANDLING SYSTEM	104
4088341	MIC - MIA INTERCHANGE		105
4107481	MIC - ENVIRONMENTAL ASSESSMENT/REMEDIA		105
2516805	COUNTYWIDE	SERVICE PATROLS	105
2511851	NW 25 ST - NW 87 AVE TO SR 826	ADD LANES & RECONSTRUCT	107
_2511901	NW 54 ST BRIDGE - E 1 AVE	REPAIR & REHABILITATION	107
4056152	NW 87 AVE - NW 58 ST TO NW 74 ST		108
4075891	SR A1A - WYNDHAM HOTEL TO INDIAN CREEK D	RESURFACING	109
4059041	SR A1A/VERONA AVE BRIDGE	REPLACE LOW LEVEL BRIDGE	110
4076561	SR 112 - NW 12 AVE TO NW 11 AVE	RESURFACING	110
4089011	SR 112 - NW 3 AVE TO MIAMI AVE EXIT RAMP		110

FM	FACILITY	LIMITS	TIP Page #
4103521	SR 112 - W OF NW 7 AVE TO E OF NW 3 AVE	RESURFACING	110
2516831	SR 112 - NW 11 AVE TO ALTON RD		110
4102891	SR 25/OKEECHOBEE RD	RAILROAD SIGNAL	111
<b>24952</b> 81	SR-25/NW 36 ST	FROM NW 7 AVE TO NE 7 AVE.	111
2501051	SR-25/OKEECHOBEE RD	FROM SR-826/PALMETTO EXPY TO W 19 ST	111
2498391	SR-25/OKEECHOBEE RD	FROM W 19 ST TO PALM AVENUE	111
2498392	SR-25/OKEECHOBEE RD	FROM PALM AVENUE TO SE 7 AVENUE	111
2502051	SR-5/US-1	FROM SW 232 STREET TO SW 112 AVENUE	112
2500601	SR-5/US-1	FROM SW 264 ST TO SW 232 ST	112
4068011	SR5/US-1	SW 272 ST - SAFETY PROJECT	112
4075651	SR5/US-1	FROM SE 4 ST TO SE 2 ST	112
4101341	SR 5/US-1 - MIA-DADE/MONROE COUNTY LINE_	SAFETY PROJECT	112

FM	FACILITY	LIMITS	TIP Page #
2498352	SR-5/US-1/BISCAYNE BLVD	FROM NE 5 ST TO NE 13 ST	112
2501331	SR 5/US-1/BISCAYNE BLVD	FROM NE 105 ST TO NE 123 ST	113
2502221	SR-5/US-1/BISCAYNE BLVD	FROM NE 87 ST TO NE 105 ST	113
2502241	SR-5/US-1/BISCAYNE BLVD	FROM NE 35 TERRACE TO NE 67 ST	113
4056411	SR 5/US-1/BISCAYNE BLVD	FROM NE 67 ST TO NE 87 ST	113
4085961	SR 5/US-1/S DIXIE AT SW 104 ST	INTERSECTION (MAJOR)	114
4106251	SR 5/US-1/S DIXIE	FROM SW 304 ST TO SW 264 ST	114
2501721	SR-7/NW 7 AVE	FROM NW 5 ST BRIDGE TO NW 36 ST	115
4077391	SR-7/US 441/NW 7 AVE	FROM NW 159 ST TO S OF NW 177 ST	115
4068041	SR 817/NW 27 AVE	FROM ALI BABA TO NW 135 ST	115
2499411	SR-823/NW 57 AVE	FROM W 49 ST./103 STREET TO NW 138 STREET	115
2499412	SR 823/NW 57 AVE	FROM SR 934 TO SR 932	115

FM	FACILITY	LIMITS	TIP Page #
2516821	SR 9A/I-95		124
2501901	SR-922/NE 123 ST	FROM SR-5/BISCAYNE BLVD TO BAYSHORE DR	127
2499851	SR-934/NW 74 ST/HIALEAH EXPWY	FROM SR-826/PALMETTO EXPY TO SR-823/NW 57 AVENUE	130
_ <u>2516631</u>	SR-9A/I-95/NOISE WALLS	FROM SR-112 TO DADE/BROWARD COUNTY LINE	125
2499111	SR 907/ALTON RD	FROM 5TH ST TO MICHIGAN AVE	126
4075711	SR 907/ALTON RD	FROM MICHIGAN AVE TO SR A1A/COLLINS AVE	126
4079351	SR 907/63 ST BASCULE BRIDGE	BRIDGE REPAIR/REHABILITATION	126
4103511	SR 913/SW/SE 26 RD	FROM SW 1 AVE TO RICKENBACKER TOLL PLZ	126
4056551	SR 924/NW 119 ST	FROM NW 27 AVE TO NW 7 AVE	128
4075771	SR 932/NW 103 ST	FROM SR 25 TO E OF W 2 AVE	129
4077381	SR 933/NW 12 AVE	FROM NW 16 ST TO NW 27 ST	129
4106401	SR 9336/SW 344 ST	FROM SW 192 AVE TO SW 182 AVE	129

FM	FACILITY	LIMITS	TIP Page #
4106471	SR 934/NW 79 ST	FROM SR 9A TO SR 5	130
4056481	SR 976/SW 40 ST	FROM E OF SW 87 AVE TO E OF SW 57 AVE	133
2497712	SR 985/NW 107 AVE FROM NW 7 ST TO SR 836	ADD LANES & RECONSTRUCT	133
<u>2519301</u>	HEFT AT SW 112 AVE	ALLAPATTAH RD EXTENSION	188
4060961	HEFT AT US-1	ADD LANES & RECONSTRUCT	188
4061041	HEFT AT NW 74 ST	INTERCHANGE (MAJOR)	188
112.005	SR 112	NW 21 ST TO NW 27 AVE	195
874.005	SR 874/SR 878 INTERCHANGE	NW 87 AVE TO KENDALL DR	197
662472	NE 8 ST/BAYSHORE DR	NEW 4 LANES & BAYWALK	203
67 <u>1267</u>	NW 17 AVE FROM NW 103 ST TO NW 119 ST	WIDEN TO 5 LANES	203
610157	W 24 AVE FROM W 52 ST TO W 76 ST	2 TO 5 LANES	203
662297	NW 62 ST FROM OKEECHOBEE RD TO NW 37 A		204

FM	FACILITY	LIMITS	TIP Page #
662446	W 137 AVE FROM SW 8 ST TO NW 12 ST	NEW 6 LANES	204
662470	PORT BLVD ACCESS IMPROVEMENTS	U-TURN	204
671159	NW 12 ST FROM NW 117 AVE TO NW 107 AVE	4 TO 6 LANES	213
662346	NW 41 ST FROM HEFT TO NW 107 AVE	4 TO 6 LANES	213
<u>671110</u>	NW 72 AVE FROM NW 74 ST TO OKEECHOBEE	R/W 2 TO 4 LANES AND BRIDGE	213
	NW 74 ST FROM HEFT TO NW 84 AVE	NEW 2 LANES	214
671128	NW 97 AVE AT SR-836	CONSTRUCT 4 LANE BRIDGE AND APPROACHES	214
671363	MIAMI GARDENS DR CONNECTOR	FROM US-1 TO W LEHMAN CSWY	221
662446	W 137 AVE FROM SW 8 ST TO NW 12 ST	NEW 6 LANES	223

ş